SCIENCE DOSSIER



Hexachlorobenzene - Sources, environmental fate and risk characterisation

Dr Jonathan Barber Dr Andrew Sweetman Professor Kevin Jones



January 2005

This publication is the eighth in a series of Science Dossiers providing the scientific community with reliable information on selected issues. If you require more copies, please send an email indicating name and mailing address to eurochlor@cefic.be.

The document is also available as a PDF file on www.eurochlor.org

Science Dossiers published in this series:

- 1. Trichloroacetic acid in the environment (March 2002)
- 2. Chloroform in the environment: Occurrence, sources, sinks and effects (May 2002)
- 3. Dioxins and furans in the environment (January 2003)
- 4. How chlorine in molecules affects biological activity (November 2003)
- 5. Hexachlorobutadiene sources, environmental fate and risk characterisation (October 2004)
- 6. Natural organohalogens
- 7. Euro Chlor workshop on soil chlorine chemistry
- 8. Biodegradability of chlorinated solvents and related chlorinated aliphatic compounds
- 9. Hexachlorobenzene Sources, environmental fate and risk characterisation

Copyright & Reproduction

The copyright in this publication belongs to Euro Chlor. No part of this publication may be stored in a retrieval system or transmitted in any form or by any means, electronic or mechanical, including photocopying or recording, or otherwise, without the permission of Euro Chlor. Notwithstanding these limitations, an extract may be freely quoted by authors in other publications subject to the source being acknowledged with inclusion of a suitable credit line or reference to the original publication.

Table of Contents

| Fo | Foreword1 | | | | |
|----|--------------------|--------------------------------------------------------------------------------------------------------------------------------------------------------------------------------------------------------------------------------------------------------------------------------------------------------------------------------------------------------------------------------------------------------------------------------------------------------------------------------------------------------------------------------------------------------------------------------------------------------------------------------------------------------------------------------------------------------------------------------------------------------------------------------------------------------------------------------------------------------------------------------------------------------------------------------------------------------------------------------------------------------------------------------------------------------------------------------------------------------------------------------------------------------------------------------------------------------------------------------------------------------------------------------------------------------------------------------------------------------------------------------------------------------------------------------------------------------------------------------------------------------------------------------------------------------------------------------------------------------------------------------------------------------------------------------------------------------------------------------------------------------------------------------------------------------------------------------------------------------------------------------------------------------------------------------------------------------------------------------------------------------------------------------------------------------------------------------------------------------------------------------|----|--|--|
| Sı | ummary . | | 3 | | |
| 1 | Intro | duction | 5 | | |
| • | 1.1 | Aims and Scope of the Report | | | |
| | 1.2 | Legal Status. | | | |
| | 1.3 | Background Information on HCB | | | |
| | 1.3.1 | Structure | | | |
| | 1.3.2 | Synonyms and Trade Names | | | |
| | 1.3.3 | Physicochemical Properties | | | |
| | | | | | |
| 2 | Sour | ces of HCB in the Environment | 7 | | |
| | 2.1 | Industrial Production | 7 | | |
| | 2.2 | HCB Uses | | | |
| | 2.3 | By-Product Emissions | 8 | | |
| | 2.3.1 | Chlorinated Solvent Production | 8 | | |
| | 2.3.2 | Pesticide By-Product | 10 | | |
| | 2.4 | Auxiliary Activity Releases | 12 | | |
| | 2.4.1 | The Metals Industry | | | |
| | 2.4.2 | The Chlor-Alkali Industry | | | |
| | 2.4.3 | Pulp and Paper Mills | | | |
| | 2.5 | Combustion-Related Sources | | | |
| | 2.5.1 | Incineration | | | |
| | 2.5.2 | Cement Production | | | |
| | 2.5.3 | Uncontrolled Combustion | | | |
| | 2.6 | Leaks from Landfill Sites and Stockpiled Pesticides | | | |
| | 2.7 | Metabolism of Lindane | | | |
| | 2.8 2.9 | Secondary Sources | | | |
| | 2.9 | Historical Changes in Importance of Emission Sources | 17 | | |
| 3 | Emuin | onmental Loss Processes | 24 | | |
| 3 | 3.1 | Degradation in Air | | | |
| | 3.1 3.2 | Degradation in Water | | | |
| | 3.2 3.3 | Degradation in Soils | | | |
| | 3.3 3.4 | Degradation in Sediment | | | |
| | 3.5 | Degradation in Plants | | | |
| | 3.6 | Degradation in Biota | | | |
| | | | | | |
| 4 | Facto | ors Controlling Transfer of HCB around the World | 25 | | |
| - | 4.1 | Observed Occurrence of HCB in the Environment | | | |
| | 4.2 | Air | 26 | | |
| | 4.2.1 | Deposition Processes | 28 | | |
| | 4.2.2 | Rain | 28 | | |
| | 4.2.3 | Snow | 28 | | |
| | 4.3 | Water | 28 | | |
| | 4.4 | Sediments | | | |
| | 4.5 | Soil | | | |
| | 4.6 | Vegetation | | | |
| | 4.7 | Biota | | | |
| | 4.7.1 | Plankton and Shellfish | | | |
| | 4.7.2 | Fish | | | |
| | 4.7.3 | Reptiles and Amphibians | | | |
| | 4.7.4 | Aquatic Birds | | | |
| | 4.7.5 4.7.6 | Marine Mammals Terrestrial Mammals and Birds | | | |
| | 4.7.6 | Foodstuffs | | | |
| | + .0 | | 40 | | |
| F | Dono | rted Human Exposure Levels | 12 | | |
| 5 | керс 5.1 | Background Human Exposure Levels | | | |
| | 5.2 | Elevated (Occupational) Human Exposure | | | |
| | 0.2 | | τJ | | |
| 6 | Tovid | .ity | 47 | | |
| 0 | 6.1 | Acute Toxicity | | | |
| | 0.1 | , locie, reality, manual states and the second states and the seco | ., | | |

| | 6.2 | Subchronic Toxicity | 47 |
|----|--------|------------------------------------------------------------------|----|
| | 6.3 | HCB-Induced Porphyria | 47 |
| | 6.4 | Non-Hepatic Effects | 48 |
| | 6.5 | Genetic Toxicity | 48 |
| | 6.5.1 | Developmental and Reproductive Toxicology | 48 |
| | 6.5.2 | Immunotoxicity | |
| | 6.6 | Neurotoxicity | 49 |
| | 6.7 | Chronic Toxicity | 49 |
| | 6.8 | Carcinogenicity | |
| | 6.9 | HCB Dioxin-like Activity | 50 |
| | 6.10 | Health Guidelines | 50 |
| 7 | Obse | rvations on the Environmental Fate of HCB | 53 |
| | 7.1 | Geographical Trends in Observed Environmental HCB Concentrations | 53 |
| | 7.2 | Global Environmental Budget | |
| | 7.2.1 | Air | 54 |
| | 7.2.2 | Background Soil | |
| | 7.2.3 | Contaminated/Treated Soil | 54 |
| | 7.2.4 | Vegetation | |
| | 7.2.5 | Surface Seawater | |
| | 7.2.6 | Deep Seawater | |
| | 7.2.7 | Plankton | |
| | 7.2.8 | Coastal Shelf Sediments | |
| | 7.2.9 | Deep Ocean Sediment | |
| | 7.2.10 | | |
| | 7.2.11 | | |
| | 7.3 | Dominant loss processes for HCB in the environment | |
| | 7.4 | Temporal Trends In Observed Environmental HCB Concentrations | |
| | 7.4.1 | Air | 60 |
| | 7.4.2 | Rain | 61 |
| | 7.4.3 | Snow | 61 |
| | 7.4.4 | Water | 61 |
| | 7.4.5 | Sediment | |
| | 7.4.6 | Soil | |
| | 7.4.7 | Vegetation | |
| | 7.4.8 | Biota | 62 |
| | 7.4.9 | Humans | |
| | 7.4.10 |) Summary | 65 |
| 8 | Re-er | nission of HCB from Soil | 67 |
| 9 | Conc | lusions | 69 |
| - | | | |
| 10 | Reter | ences | |

Foreword

The Monitoring & Environmental Chemistry Working group (MECW) is a science group within Euro Chlor, the federation that represents the European chlor-alkali industry. The main objectives of the group are to identify both natural and anthropogenic sources of chlorinated substances, study their fate, gather information on the mechanisms of formation and degradation in the environment, and achieve a better knowledge of their persistence. The MECW often uses external specialists to assist in developing reports that review the state of existing knowledge of the different aspects mentioned above.

Dr Jonathan Barber is a Post Doctoral Research Associate at Lancaster University, UK. He has conducted research on persistent organic pollutants (POPs), including studying air-pollutant transfer kinetics, conducting air monitoring campaigns, developing new analytical methods for emerging chemicals and testing the genotoxic potential of chemicals at 'low dose' exposure levels using human cell cultures.

Dr Andrew Sweetman is a Post Doctoral Research Fellow also at Lancaster University. His recent research has involved the development and use of multi-media mathematical models for chemical fate and behaviour profiling and risk assessment on UK, European and global scales.

Kevin C. Jones is Professor of Environmental Chemistry and Ecotoxicology at Lancaster University. He leads a research group studying the environmental behaviour, fate and effects of organic pollutants and heavy metals in soils, inter-media pollutant transfers and the global cycling of persistent organic pollutants (POPs). His research also looks at longterm trends in environmental contamination. Prof. Jones has a special interest in chlorinated compounds, such as polychlorinated biphenyls (PCBs), polynuclear aromatic hydrocarbons (PAHs) and dioxins.

Regulated under several EU directives and even referred to as a banned substance in one of them, the behaviour and fate of hexachlorobenzene (HCB) is high on the political agenda. This Euro Chlor science dossier, *Hexachlorobenzene - Sources, environmental fate and risk characterisation*, identifies the sources of HCB pollution in the environment today. The paper looks at the chemical's characteristics to explain the reasons for its distribution throughout the environment (in air, sea as well as soil), and why it is often found a long way from the point source. Also examined is the bioaccumulative behaviour of HCB and its presence in biota from fish to birds to human-beings.

This report argues that the increasing levels of HCB in the Arctic and the variation of HCB concentrations of background soils and sediments suggest that global presence of the substance is not evenly distributed as previously thought. On the overall decrease of HCB in the environment, the study concludes that levels will probably continue to decrease slowly in air and water, whereas levels in soil will diminish at a faster rate.

Summary

Hexachlorobenzene (HCB) was at one time used extensively as a seed dressing to prevent fungal disease on grains, but this use was discontinued in most countries in the 1970s. The amount of HCB currently used for this purpose is not known precisely. HCB continues to be released to the environment from several sources, including the use of some chlorinated pesticides, incomplete combustion, old disposal sites and as a by-product and waste material from manufacture of chlorinated solvents, chlorinated aromatics and chlorinated pesticides. Re-emission of 'old' HCB from soils is also thought to occur. It is believed that no single source dominates current emissions.

HCB is distributed throughout the environment because it is mobile and persistent, although slow photodegradation in air and microbial degradation in soil and sediment do occur. Low concentrations of HCB are present in ambient air (global average: 40 pg/m³) and in water (tens of pg/l or less) in areas that are distant from point sources around the world. However, higher levels are still measured near point sources and in historically contaminated rivers. There is much evidence that HCB is subject to global re-distribution in the environment, and that cold condensation occurs.

HCB is bioaccumulative and has been detected in invertebrates, fish, reptiles, birds and mammals (including humans) distant from point sources, particularly in fatty tissues of organisms at higher trophic levels. The greatest losses of HCB in the environment probably occur from sediment and soil, with losses from water of less importance and losses from air insignificant. Levels of HCB in air and water will probably continue to decrease at a slow rate, whereas levels in soil will continue to decrease significantly.

1 Introduction

1.1 Aims and Scope of the Report

The overall objectives of Euro Chlor Science Dossiers are to:

- Identify the sources, both natural and anthropogenic, and fate of the substance being reviewed
- Derive an environmental budget, levels and possible trends in the environment.
- Discuss potential mechanisms of formation and degradation in the environment
- Evaluate the substance's persistence in the environment and lifetime in the various environmental compartments.

1.2 Legal Status

HCB is a priority substance in the UN-ECE Convention on Long Range Transport of Air Pollutants (CLRTAP) POPs protocol. HCB appears on List I of EU Council Directive 76/46/EEC, Annex 1A of the Third North Sea Conference, the OSPAR candidate list, the HELCOM priority list, and is referred to in Directive 76/769 EEC as a banned substance. HCB is regulated under several EU Directives: 76/769 on the marketing and use of certain dangerous substances; 79/117 which prohibits the marketing and use of certain dangerous plant protection products; 793/93 on the risk evaluation of existing chemicals; and 76/464, COMM(2000)47 and 99/61, all of which regulate discharges to the environment. It is also on the final list of 11 substances identified as "priority hazardous substances" under the proposed Water Framework Directive.

1.3 Background Information on HCB

1.3.1 Structure

HCB is a chlorinated aromatic hydrocarbon with the chemical formula C6Cl6. Its CAS registry number is 118-74-1.



1.3.2 Synonyms and Trade Names

HCB has been sold under the following synonyms and trade names: Amatin, Anticarie, Bunt-cure, Bunt-no-more, Co-op hexa, Granox NM, HCB, Julin's carbon chloride, No Bunt, No Bunt 40, No Bunt 80, No Bunt liquid, Pentachlorophenyl chloride, perchlorobenzene, Sanocide and Snieciotox.

1.3.3 Physicochemical Properties

Certain physical and chemical properties of HCB are listed in Table 1. At ambient temperature, HCB is a white crystalline solid that is virtually insoluble in water, but is soluble in ether, benzene and chloroform (NTP, 1994). It has a high octanol/water partition coefficient, low vapour pressure, moderate Henry's Law constant and low flammability. HCB is found almost exclusively in the gas phase (as is predicted by its vapour pressure), with less than 5% associated with particles in all seasons except winter, where levels are still less than 10% particle-bound (Cortes *et al*, 1998). HCB has a relatively high bioaccumulation potential because of moderately high lipophilicity (log $K_{OW} = 5.5$) and long half-life in biota (Niimi, 1987).

| Property | Value |
|--------------------------------------------------------------------------------|-------------------------------------------------------------------|
| Relative molecular mass | 284.79 |
| Melting point (°C) | 231 |
| Boiling point (°C) | 323-326 (sublimates) |
| Density (g/cm ³ at 20°C) | 1.5691 |
| Vapour pressure (Pa at 25°C) | 0.0023 |
| Log octanol/water partition coefficient | 3.9-6.42 (5.5) |
| Water solubility (mg/litre at 25°C) (µg/l at 20 °C) | 0.0062 58 |
| Henry's Law Constant (calculated) ^b (Pa/mol per m ³) | 131 |
| Log octanol/carbon partition coefficient ^c | 4.31 |
| Conversion factors | 1 ppm = 11.84 mg/m ³ 1 mg/m ³ = 0.08 ppm |

Table 1: Physical and chemical properties of hexachlorobenzene ^a

a From ATSDR (2002); Mackay et al (1992)

b The Henry's Law Constant has been calculated using the tabled values for aqueous

solubility and vapour pressure

c Baker et al (2001)

The properties of HCB that are key to understanding its movement through the environment include vapour pressure, Henry's law constant, and partition coefficients between octanol and environmental phases. All of these are strongly temperature dependent. Values for the three most important partition coefficients required for predictive modelling of HCB in the environment (octanol/water, air/water, and octanol/air partition coefficients), over a range of environmental temperatures, are listed in Table 2.

Table 2: Partition coefficients (octanol/water, air/water, octanol/air) of HCB at a range of environmental temperatures

| Temperature (°C) | Log K _{ow} ^a | Log K _{AW} ^b | Log K _{oA} ^c |
|------------------|----------------------------------|----------------------------------|----------------------------------|
| 5 | 5.74 | -2.47 | 7.83 |
| 15 | 5.06 | -2.00 | 7.34 |
| 25 | 4.94 | -1.64 | 6.88 |
| 35 | 4.79 | -1.46 | 6.45 |

a Bahadur et al (1997)

b calculated from Tenulscher et al (1992)

c Harner and Mackay (1995)

2 Sources of HCB in the Environment

2.1 Industrial Production

Industrial synthesis of HCB is achieved through the chlorination of benzene at 150-200°C using a ferric chloride catalyst or from the distillation of residues from the production of perchloroethylene (Brooks and Hunt, 1984). HCB may also be synthesized by refluxing hexachlorocyclohexane (HCH) isomers with sulphuryl chloride or chlorosulphonic acid in the presence of a ferric chloride or aluminium catalyst (Brooks and Hunt, 1984). Technical grade HCB is available as a wettable powder, liquid and dust (NTP, 1994). Technical grade HCB contains about 98% HCB, 1.8% pentachlorobenzene and 0.2% 1,2,4,5-tetrachlorobenzene (IARC, 1979; IPCS, 1990), and it is known to contain a variety of impurities, including hepta- and octachlorodibenzofurans, octachlorodibenzo-*p*-dioxin and decachlorobiphenyl (Goldstein *et al*, 1978; IPCS, 1990).

HCB was introduced in 1945 in North America, and in 1948 in Canada when it was registered under the Pest Control Products Act. Estimates of global HCB production in the mid-1970s range from 1000 to 2000 tons (Courtney, 1979). Peak HCB production was in the late 1970s and early 1980s worldwide; production was about 10000 tons/year from 1978-1981 (Rippen and Frank, 1986).

Approximately 80% of HCB production in 1978 is believed to have been in Europe (Rippen and Frank, 1986). Production of HCB has declined as a result of restrictions on its use starting in the 1970s. In the US, 360000 kg/year was used around 1960 and an estimated 300 tonnes was produced by three manufacturers in the US in 1973 (IARC, 1979). US production in 1977 was 454 tonnes (SMOC Mexico, 1998). HCB was produced at a maximum rate of 3500 tonnes/year in Mexico in the 1970s, with a total of 39000 tonnes produced between 1970 and the end of production in 1991 (SMOC Mexico, 1998). The majority of this HCB was used within Mexico for agricultural purposes, with significant use continuing right up until it was banned in 1992 (SMOC Mexico, 1998).

Approximately 1500 tonnes of HCB were manufactured annually in Germany for the production of the rubber auxiliary, PCTP (IPCS, 1997), but this production was discontinued in 1993. In Germany HCB was produced at rates of approximately 4000 tonnes/year in 1974 and 2600 tonnes/year in 1976 (Rippen, 1989). No further centres of HCB manufacture in Europe or North America have been identified. In the Czech Republic, HCB production was terminated in Spolana Neratovice in 1968. India produced 42612 tonnes of technical grade HCB during 1995-97 (Ministry of Chemicals and Fertilisers, 2000). About 15390 tonnes of HCB were imported by Pakistan during 1970-92 and 12162 tonnes was used (1979-88). Bhutan reported stockpiles of insignificant quantity of HCB (approximately 118 kg) whereas 7.9 tonnes of HCB and 22.5 tonnes of mixed aldrin and HCB were reported from Nepal (UNEP, 2002c).

The amount released into the environment worldwide in the mid-1990s was estimated at 10-90 tons/year (Bailey, 2001).

2.2 HCB Uses

Historically, HCB had many uses in industry and agriculture. HCB was first introduced in 1945 as a fungicide for the seeds of onions, sorghum and crops such as wheat, barley, oats and rye. HCB was used extensively as a fungicide to control Bunt (*Tilletia caries, T. tritici* and *T. foetida*) in wheat, representing a major breakthrough for this disease.

HCB was applied as a dust that contained 10-40% active ingredient (FAO/WHO, 1970), and reported application rates range from 0.2oz of HCB per bushel of seed (US EPA, 1991) to 1-3oz of 30% HCB dust per bushel (330-990 ppm on the seed) (FAO/WHO, 1970). There is little information available about the amount of HCB that was used for this purpose, however. HCB was used briefly as a fungicide in small quantities in Australia and New Zealand in the 1960s and 1970s. In the 1960s in Australia, 12 million bushels of seed wheat were treated annually with HCB dust, requiring 200 tons of technical HCB (FAO/WHO, 1970). A smaller proportion of the total crop was probably treated in the US, Canada, UK and some other European countries, but there was extensive use in Turkey, Italy, Spain, Netherlands, Germany, France and some Eastern European countries (FAO/WHO, 1970). It has been reported that a company in Spain produced an estimated 150 tonnes of HCB annually (IARC, 1979), and this resulted in particularly high levels being detected in that area (Grimalt *et al*, 1994; see Section 5.2). Approximately 610 tonnes were used in the former USSR until HCB was banned for agricultural purposes in 1986. HCB was used in Canada as a seed dressing for several crops from 1948 to 1972.

Following the first evaluation of HCB at the 1969 FAO/WHO Joint Meeting, it was recommended that a suitable substitute be found for HCB as a seed fungicide (FAO/WHO, 1970). The use of HCB in such applications was discontinued in many countries in the 1970s because health concerns about its toxicity led to cancellation of the registrations of all pesticides that contained it as an active ingredient (US EPA, 2002).

In the US, the last registered use of the compound as a pesticide was voluntarily cancelled in 1984, and evidence indicates that it has not been commercially produced since the late 1970s. HCB was used in seed dressings in East Germany until 1984 (Manz *et al*, 2001). HCB was used as a pesticide in some countries; for example, HCB was still used in 1986 as a fungicide, seed-dressing and scabicide in sheep in Tunisia (Jemaa *et al*, 1986), and use of the material as a fungicide was terminated in Mexico in 1991 (SMOC, 1998). It is uncertain as to whether HCB is still used as a fungicide, but any such use would be at very low levels.

Historically, HCB has also been used as a wood-preserving agent, and in industry as a porosity-control agent in the manufacture of graphite anodes, as a peptizing agent in the production of nitroso and styrene rubber for tyres (Mumma and Lawless, 1975), in the production of pyrotechnics and tracer bullets for the US and Russian military (Shekhovtsov, 2002), as a fluxing agent in the manufacture of aluminium, and as a chemical intermediate in dye manufacturing (ATSDR, 2002). Quinlivan *et al* (1975) believed that use of HCB in pyrotechnics diminished in the early 1970s, and it is likely that some of the other applications have been discontinued, although little information is available.

There are no current commercial uses of HCB as an end product in the US (ATSDR, 2002), whereas in the Russian Federation, HCB is still used in pyrotechnical compounds (Shekhovtsov, 2002). In Canada, HCB has not been used commercially since 1972.

2.3 By-Product Emissions

Although HCB production has ceased in most countries, it is still being generated inadvertently as a by-product and/or impurity in several chemical processes, such as the manufacture of chlorinated solvents, chlorinated aromatics and pesticides (Jacoff *et al*, 1986). Past methods of disposal of these HCB wastes have included landfill, discharge to municipal sewage treatment plants, and incineration. For example, about 0.9 tonnes of HCB were released into the atmosphere in the UK in 1998, mostly from chlorothalonil use, plus manufacture of chlorinated solvents and secondary aluminium processing which can release HCB from the hexachloroethane used as a de-gassing agent (UK Environment Agency, 2004).

2.3.1 Chlorinated Solvent Production

Substantial quantities of HCB are contained in the wastes generated through the manufacture of chlorinated solvents. HCB is formed as a reaction by-product of thermal chlorination, oxychlorination, and pyrolysis operations in the manufacture of chlorinated solvents (mainly perchloroethylene (PCE), trichloroethylene (TCE), and carbon tetrachloride, Government of Canada, 1993). Although HCB is separated by distillation of the solvents, traces may remain. Manufacture of vinyl chloride monomer and volatile hydrocarbons is also known to produce HCB as a by-product. Separated HCB may be found in the distillation bottom fractions. The concentration of HCB in distillation bottoms in the 1980s was estimated to be 25%, 15% and 5%, respectively, for perchloroethylene, carbon tetrachloride and trichloroethylene (Jacoff *et al*, 1986).

Jacoff *et al* (1986) estimated that in the US from 1980 to 1983, approximately 4130 tonnes of HCB were generated annually as a waste product, and nearly 77% (3178 tonnes/year) of this was produced from the manufacture of PCE, TCE, and carbon tetrachloride. The remainder was produced by the chlorinated pesticide industry, of which only about 0.0065 tonnes/year was from the manufacture of chlorobenzene (Jacoff *et al*, 1986). Rippen and Frank (1986) estimated that more than 5000 tonnes of HCB were produced in Germany as a by-product of solvent manufacture in 1980.

Importantly, only a small fraction of the HCB generated as a by-product is released into the environment, depending on the process technology and waste-disposal practices employed. In the 1970s and 1980s, 60% and 81-99% respectively of by-product waste was incinerated, with the remainder going to landfill (Jacoff *et al*, 1986). It is likely that the proportion of HCB wastes disposed of by incineration has since increased further.

Landfilling was favoured in the 1970s because it was cheap and convenient, and the potential for HCB to leach into groundwater was not then fully understood (see Section 2.6). Incineration subsequently became the favoured disposal technique because it destroys almost all the HCB in the waste, and scrubbers collect the majority of the remainder (Mumma and Lawless, 1975). The proportion of HCB decomposed by thermal incineration is reported to be more than 99.97-99.99% in the US (Jacoff *et al*, 1986, Quinlivan *et al*, 1975). High temperature incineration (around 1300°C) with a retention time of approximately 0.25 seconds is the recommended disposal technique because it is reported to destroy more than 99% of the chemical (IRPTC, 1985).

In 1977, about 300 tonnes of HCB were generated in Japan as a waste by-product in the production of perchloroethylene, almost all of which was incinerated (IARC, 1979). It was estimated that >5000 tonnes HCB/year were produced as a by-product during perchloroethylene production in the Federal Republic of Germany in 1980 (Rippen and Frank, 1986). It was estimated for the Czech Republic and Slovakia that 3-6 tonnes of HCB was released to the atmosphere in 1992, and 80% of this was from the incineration of PCE, TCE, and PVC (Vulykh and Putilina, 2000). Since these reports were published, HCB levels in products such as pesticides and solvents have decreased dramatically. When measurable, they are orders of magnitude below regulatory levels. While HCB could potentially also be a contaminant in the final product, it was not detected at a detection limit of 5 mg/litre in carbon tetrachloride or perchloroethylene in a study in Canada (UNEP, 1997). Analysis of production lots of tri- and perchloroethylene produced in Europe in 1996 failed to detect HCB at a detection limit of 2 µg/litre solvent (UNEP, 1997).

For over two decades, the chemical company Orica Australia Ptv Ltd (formerly ICI Australia), produced a large quantity of HCB industrial waste as an unwanted by-product of the manufacture of chemical solvents (OZTOXICS, 2001). The chlorinated solvents, carbon tetrachloride and perchloroethylene were manufactured at Botany, Australia, from 1964 to 1991. This involved the reaction of propylene with chlorine, which produced both the desired commercial products and a range of unwanted organochlorine chemical residues. These residues were called the "heavy ends". From 1964 until 1977, the heavy ends were placed into drums and stored; in 1977 the Heavy Ends Treatment Plant was commissioned to reduce the amount of waste needing long-term storage. In this plant, HCB was crystallised and then separated from the liquid heavy end components, principally hexachlorobutadiene (HCBD) and hexachloroethane (HCE). The HCB crystals were then stored in drums while the HCBD and HCE were recycled back into the solvent production process. The drummed HCB waste from chlorinated solvent manufacture makes up the major component of the HCB waste at Botany. Orica holds the world's largest stockpile of HCB in Botany: around 10500 tonnes of HCB waste, including 8300 tonnes of crystalline HCB waste stored in up to 60000 barrels. A further 1000 tonnes of HCB waste from the manufacture of ethylene dichloride (EDC) is kept in storage tanks. This material comprises solvent-laden low-grade polymers that have settled and partially polymerised during extended storage in concrete tanks. Orica is required under a Federal management plan to destroy the HCB stockpile. Orica proposes to use Geomelt technology, which involves putting the HCB waste mixed with soil into a crucible and applying high voltage to the mixture. This causes the mixture to melt. The HCB in the melt would be destroyed or vaporised and after the melt cools, a black, glass-like substance is left. The Geomelt process uses thermal oxidation (incineration) to treat any waste that is vaporised and not destroyed in the melt.

Emission factor estimates for chlorinated solvent production have been calculated (see Table 5). Using these factors, it has been estimated that 1-24g of HCB was emitted for each tonne of chlorinated solvents produced, equivalent to a 99.9% decomposition rate during incineration. About 300000 tonnes of solvents were used in North America in 1992. Thus, less than 1 kg of HCB is estimated to have been released annually from the use of chlorinated solvents in North America. Recent estimates for Europe from the European Chlorinated Solvent Association (ECSA, P.G. Johnson (1996) personal communication to IPCS) indicate that up to 4000 tonnes/year of HCB were made as a by-product during certain perchloroethylene production processes and that over 99% of this by- product was incinerated at high temperatures.

According to the US Toxic Chemical Release Inventory (TRI), releases of HCB from the ten largest processing facilities in 1990 were 460 kg, most of this to air, compared with almost 542 tonnes transferred offsite as waste. The TRI data are not comprehensive, since only certain types of facilities are required to report (ATSDR, 2002). In the 1996 NTI (National Toxics Inventory), emissions from the production of industrial organic chemicals represented 48% (2100 kg) of the total HCB emissions (US EPA, 2000). US industrial emissions of HCB inventoried by the TRI for the 2000 reporting year are as follows (US EPA, 2002): Total on-site releases were 11 tonnes (of these, releases to air were 650 kg, releases to water were 150 kg) and total off-site releases (transfers to disposal) were 5.9 tonnes. Total on- and off-site releases were 17 tonnes, of which approximately 800 kg could be expected to be transported within the environment.

Canadian industrial HCB emissions were inventoried by the NPRI for the 2000 reporting year and are available through the Query Site (NPRI Query, 2002)). Total on-site releases were 37.8 kg, transfers for disposal 10.45 kg, and transfers for recycling 0.25 kg.

2.3.2 Pesticide By-Product

Historically, HCB has been found as an impurity in several chlorinated pesticides, due to its formation as a by-product during the production process. Most current applications of such pesticides are dispersive, i.e. they are applied on or near the surface of the soil. HCB from this source will therefore be released to the environment, with between 8-80% of applied pesticides volatilising to the air (Nash and Gish, 1989). The waste streams from the production of pentachloronitrobenzene (PCNB), chlorothalonil (TPN), trimethyl 2,3,5,6-terephthalate (TCTP), picloram and dacthal contributed the bulk of HCB released from the pesticide industry in the 1970s and 1980s (Brooks and Hunt, 1984).

HCB was also generated as a waste by-product from the production of pentachlorophenol (PCP), atrazine, simazine, propazine and maleic hydrazide (Quinlivan *et al*, 1975; Mumma and Lawless, 1975). These pesticides contained HCB as an impurity in the final product, usually at levels of much less than 1% when appropriate procedures were used for the synthesis and purification stages (Tobin, 1986). When such procedures were not followed, the level of HCB could be much higher (for example, PCNB was reported to contain 1.8-11% HCB (Tobin, 1986)). Some examples of HCB concentrations in pesticides are shown in Table 3. In Japan, HCB was never registered as an agricultural chemical, but during the period from 1952-1972, 70 000 tonnes of HCB was produced as a raw material for PCP, and this was probably the major source of HCB in that country.

| PCP | PCNB | ТСТР | TPN | Picloram | Reference |
|------------------|----------------------------|---------------------------|--------------------|----------|-----------------------------------------|
| - | - | 10-14% | - | - | Wapensky (1969) |
| - | - | 9% (1973) 8% (1974) | - | - | Burns <i>et al</i> (1974) |
| - | - | 0.3% (1972) | - | - | Mumma <i>et</i> <i>al</i> (1975) |
| ND | 0.5-2.0% (average 1.0%) | 0.1–11% (average 7.7%) | ND | - | Saito <i>et al</i> (1976) |
| 0.04% | - | - | - | - | Schewetz <i>et</i> <i>al</i> (1978) |
| - | 1.8–11% | - | - | - | Sittig (1980) |
| - | 0.1% | - | - | - | Nishimura <i>et</i> <i>al</i> (1980) |
| - | 0.5% (1983) 0.1% (1988) | - | - | - | US EPA (1992) |
| <0.005% | | | | | ATSDR (2002) |
| | <500 ppm (0.05%) | | 18-26 ppm | 8-50 ppm | Benazon (1999) |
| - | 1.5% | - | - | - | FAO/WHO (1975) |
| - | <0.1% | - | - | - | FAO/WHO (1995) |
| 0.4% | 0.7% | - | - | - | Ando <i>et al</i> (1984) |
| Average 0.01% | <0.05% | <0.3% | <0.05% | <0.02% | Tobin (1986) |
| - | 0.05% | 0.07-0.3% | 0.0018- 0.0026% | - | Benazon (1999) |

Table 3: HCB content rates in pesticides (UNEP, 2002c)

Owing to many voluntary and regulatory pressures, it is unlikely that such high levels of HCB are present in today's pesticide formulations. HCB levels in products such as pesticides have decreased dramatically as manufacturers have made process and raw material changes. For example, the maximum HCB concentration in PCNB was reported to be 27,000 ppm in a 1971 study, and 10,000 ppm in 1976. The HCB concentration in PCNB had dropped to 5000 ppm by 1983, 1000 ppm by 1988 and is presently less than 500 ppm. In the US, the EPA regulates the maximum concentration of HCB present in the pesticides as shown in Table 4.

| Table 4: Regulatory levels for HCB as a contaminant in pesticides, and concentration used for |
|-----------------------------------------------------------------------------------------------|
| emission factor estimates by Bailey (2001) |

| Product | Maximum HCB concentration | HCB concentration used by Bailey (2001) |
|--------------------------------|---------------------------|--------------------------------------------|
| Lindane | | 50 ppm |
| Dacthal (DCPA) | 3000 ppm | 1000 ppm |
| Pentachlorophenol | 75 ppm | 50 ppm |
| Atrazine | 40 ppm | 1 ppm |
| Simazine | 40 ppm | 1 ppm |
| Picloram | 50 ppm | 50 ppm |
| Pentachloronitrobenzene (PCNB) | 500 ppm | 500 ppm |
| Chlorothalonil | 40 ppm | 40 ppm |

Current manufacturing methods produce materials with average HCB concentrations that are orders of magnitude below regulatory levels and may not even be detectable (Benazon, 1999). Regulatory levels should therefore not be used to calculate HCB release quantities from pesticide use. HCB may currently be found as an impurity during manufacture of the pesticides ametryn, atrazine, cyanazine, dacthal, dienochlor, dipropetryn, lindane, maleic hydrazide, mirex, PCP, picloram, prometon, prometryn, propazine, simazine and terbutryn (ATDSR, 2002). Bailey (2001) estimated the concentrations in the various pesticides in order to calculate global HCB emissions (see Table 4). By multiplying the concentrations by the usage of each pesticide, it was estimated that in the 1990s, 1270 kg/year of HCB entered the environment in the US, 580 kg/y in the UK (UK National Env. Tech. Centre, 2000), and 6463 kg/year worldwide (Bailey, 2001).

China and Russia still manufacture PCP from HCB by caustic soda hydrolysis, which utilises the waste α -HCH from lindane manufacture. This is believed to be the only current direct use of HCB as a chemical intermediate (Bailey, 2001). China has been listed as an exemption from the Stockholm Convention for production and use of HCB as an intermediate, and HCB is still being produced in a large chemical factory near Ya-Er Lake, in Hubei province, NE China (Kunisue *et al*, 2004).

2.4 Auxiliary Activity Releases

Small amounts of HCB are released from many processes where both carbon and chlorine are present at high temperatures. Thus, nearly all combustion processes and some metal processes emit small amounts of HCB. The measurement of very low emissions is difficult and emissions vary widely depending on many factors so that it is not possible to develop precise emission estimates at present. Production of these small quantities of HCB is not easily avoided since both carbon and chlorine are natural components of the environment. HCB has been reported in emissions from a number of industries, including paint manufacturers, coal and steel producers, pulp and paper mills, textile mills, pyrotechnics producers, aluminium smelters, soap producers and wood-preservation facilities (Quinlivan et al, 1975; Gilbertson, 1979; Alves and Chevalier, 1980), probably reflecting the use of products contaminated with HCB. Municipal and industrial wastewater facilities may also discharge HCB-contaminated effluents (King and Sherbin, 1986), due to inputs from industrial sources. HCB may also be emitted as a result of the use of HCB-containing ferric chloride in water treatment operations, for odour control and to facilitate settling of particles in the water (Benazon, 1999). The estimated emission factors for some of these processes are listed in Table 5.

| | Emission factor | | | |
|-------------------------------------------|--------------------------------------------|----------------------------|--------------------------------------------|--|
| Sources of HCB emission to the atmosphere | Vulykh and Putilina (2000) (in µg/t) | Bailey (2001) (in µg/t) | Pacyna <i>et al</i> (2003) (in μg/t) | |
| Combustion of organic fuel | | | | |
| Coal | 16 | 1.3-130 | 16 | |
| Wood | 60 | 6-600 | 60 | |
| Diesel fuel | | | 21 ng/vehicle/km | |
| Leaded gasoline | | | 0.87 ng/vehicle/km | |
| Unleaded gasoline | | | 0.024 ng/vehicle/km | |
| Industrial processes | | | | |
| Production of chlorinated hydrocarbons: | | 1 x 106 | | |
| Tetrachloromethane | (1-20) x 106 | | (1-20) x 106 | |
| Trichloroethane | (1-6) x 106 | | (1-6) x 106 | |
| Perchloroethane | (3-10) x 106 | | (3-10) x 106 | |
| Cement | | 17-1700 | | |
| Metals | | | | |
| Iron sintering | | 150-15000 | | |
| Copper smelting | 3.9 x 104 | 3.9x103-3.9x105 | 3.9 x 104 | |
| Magnesium smelting | | | | |
| Secondary production of aluminium | 5 x 106 | 8.6x108-4.3x109 | | |

Table 5: Emission factors for HCB

| | Emission factor | | |
|-------------------------------------------|--------------------------------------------|----------------------------|--------------------------------------------|
| Sources of HCB emission to the atmosphere | Vulykh and Putilina (2000) (in µg/t) | Bailey (2001) (in µg/t) | Pacyna <i>et al</i> (2003) (in μg/t) |
| Waste incineration | | | |
| Solid municipal | | 2.9x103-2.9x105 | 10 x 103 |
| Medical | 19 x 103 | 2.9 x 103 | 19 x 103 |
| Sewage sludge | 5 x 106 | 470-47000 | 5 x 105 |
| Industrial wastes: | | 1.9x103-1.9x105 | |
| Tetrachloromethane | 8 x 103 | | |
| Trichloroethylene | 3 x 103 | | |
| Perchloroethylene | 6 x 106 | | |
| Polyvinylchloride | 5 x 106 | | |
| Agriculture | | | |
| Used as fungicide | 5 x 1011 | | 5 x 1011 |
| Pesticide use | | See Table 4 | 50-150 mg/ha/year |
| PCP use (wood protection) | | 50 x 106 | 10-30 mg/inhab/year |

2.4.1 The Metals Industry

HCB is emitted to the atmosphere in flue gases generated by metallurgical industries (Bailey, 2001). A potential source of HCB is the electrolytic production of aluminium and magnesium. The process of degassing of molten aluminium with hexachloroethane (HCE) gas, to remove hydrogen gas prior to casting, occurs in some aluminium smelters (van der Most and Veldt, 1992). However, HCE gas can form HCB in the smelter, which may be released, with an emission factor of 5.2mg-HCB/tonne-aluminium (Westberg *et al*, 1997). Few, if any, aluminium smelters currently use the hexachloroethane degassing process, limiting this potential source of HCB release. The smelting of magnesium is also believed to produce HCB, by the following three processes: i) conversion of MgO/MgCO₃ to MgCl₂ by heating with coke in a pure Cl₂ atmosphere; ii) purification of molten MgCl₂ by transformation of residual MgO using gaseous HCl, mixed with graphite blades; and iii) electrolysis of molten MgCl₂ using anodes and bipolar electrodes made from graphite. There is an overall emission factor of 2.5-3.5g-HCB/tonne-Mg (Deutscher and Cathro, 2001).

The smelting and refining of secondary copper has also been suggested as a source of HCB. Aluminium plasma etching is performed in the production of microchips and other electronic components in the semiconductor industry. Under production conditions, the wastes from aluminium plasma etching using chlorine-containing etchants were found to contain HCB, among other chlorinated organic compounds (Schmidt et al, 1995). Potential HCB release from this process has not been evaluated (US EPA, 2000). Métallurgie Magnola established a plant in 2000 that uses asbestos tailings for magnesium extraction in Québec. The Magnola plant transforms large quantities of magnesium-rich asbestos mining tailings (serpentine), into magnesium chloride and thence into magnesium metal (58000 tonnes/year) by electrolysis at about 650°C (Bramley, 1998). The process creates a variety of POPs, including HCB, dioxins and PCBs, and a portion of the resulting POPs will be emitted to the atmosphere directly from the plant (notably 21.4 kg of HCB annually; Vachon, 1998). Much larger quantities of HCB will be dumped in the tailings lagoon; and filtered out and sent off-site, probably for incineration at Swan Hills, Alberta. Four experts consulted by the BAPE (Vachon, 1998) believe that the decanting pool will not have the required organic matter to neutralize the pollutants so that all the HCB will evaporate into the atmosphere. It has been estimated that 53.8 kg of HCB will be emitted from the tailings pond (Case, 2000), giving a total of 75.2 kg/year emissions for the plant. A fate model simulation indicates that Magnola's will increase the regional ambient HCB concentration by about 2%, which will cause a 2% increase in biota HCB concentrations (Case, 2000).

2.4.2 The Chlor-Alkali Industry

The chlor-alkali industry produces chlorine (Cl₂), hydrogen and caustic soda (NaOH) by electrolysis of purified and concentrated sodium chloride (NaCl). Processes using graphite anodes are known to produce HCB as a by-product (Quinlivan *et al*, 1975; Mumma and Lawless, 1975; Alves and Chevalier, 1980) owing to the reaction of chlorine with graphite anode materials such as carbon and oils. Depending on the purification procedures, the final products might also be contaminated with HCB. In most countries since the early 1970s, graphite anodes have been replaced by dimensionally stabilised anodes (DSA), which do not generate HCB (Brooks and Hunt, 1984). Although current HCB production from this source is negligible, unknown quantities of HCB may continue to be released from sites where wastes from these industries were landfilled.

2.4.3 Pulp and Paper Mills

Conditions in pulp and paper mills are not thought to favour production of HCB, contrary to previous reports (NCASI). The only indication of HCB release was contained in a single report from the Ontario Ministry of Energy and Environment, based on Municipal/Industrial Strategy for Abatement (MISA) monitoring data. Upon investigation, NCASI learned that the preliminary data upon which the estimates were based had been excluded from the MISA database after QA/QC review found sufficient irregularity in them to make it very doubtful that the mills were actually emitting the compounds.

2.5 Combustion-Related Sources

HCB can be emitted from incinerators as a result of incomplete thermal decomposition of HCB-contaminated industrial wastes, and incomplete thermal decomposition of a variety of chlorinated organics such as Kepone, mirex, chlorobenzenes, PCBs, PCP, PVC and mixtures of chlorinated solvents (Ahling *et al*, 1978; Dellinger *et al*, 1991). Formation of HCB has also been reported from municipal waste, medical waste and sewage sludge incinerators, as well as by cement and aggregate kilns (Benazon, 1999; Cohen *et al*, 1985). Historical improvements in combustion practices, designed to reduce emissions of all products of incomplete combustion (such as dioxins and furans) have also reduced HCB emissions because of similarities in formation mechanisms. Regulations based on 'maximum achievable control technology' (MACT) have been established to control hazardous air pollutant emissions from incinerators, medical waste incinerators, cement kilns, and lightweight aggregate kilns that burn hazardous wastes. However, the database of HCB emission factors is not complete enough to quantify the emission reductions.

2.5.1 Incineration

Incineration is an important source of HCB in the environment. HCB has been detected in emissions from the combustion of coal and hazardous waste. For example, total HCB releases from municipal incinerators in the US were roughly estimated to be between 310 and 977 kg/year in the early 1980s (Brooks and Hunt, 1984), and the total amount of HCB released from incineration in East Germany in 1982 was estimated to be between 0.8-4.4 tonnes (Rippen and Frank, 1986). The current practice of making emission estimates involves calculating them using measured emission factors, and the amount of waste burnt annually. Emission factors determined in laboratory experiments and by stack monitoring vary widely (Bailey, 2001; Kaba *et al*, 1992). Emission levels from incinerators are very site-specific, and therefore typical levels are difficult to estimate.

HCB emissions from incineration facilities vary widely depending on the type of furnace, collection method and incineration temperature; the measured values of HCB concentrations in flue gas range from 0.13 µg/m³ to a few hundred µg/m³. Kaba *et al* (1992) carried out research into HCB emission routes (see Table 6). The most important emission route was concluded to be flue gas, accounting for 62-97.9%, followed by 1.9-38% (42.2-2020 ng/g dw) in fly-ash, 0-2% (ND-28.7 ng/g dw) in incinerator ash, with negligible amounts found in the cooling water for the flue gas. Although the range of estimated HCB emission factors was wide, most were within 1-100 mg/t-waste. Multiplying these emission factors by 40 million tonnes/year, which was the annual amount of municipal waste incinerated in the 1990s in Japan, the total HCB emissions were estimated to be 40-4000 kg-HCB/year. HCB emissions originating from municipal solid waste incineration were estimated at 0.56-56 tonnes/year worldwide in the 1990s (Bailey, 2001).

| HCB concentration in flue gas (µg/Nm³) | | | HCB emis | ssion factor (m | g/t-waste) |
|----------------------------------------|---------|---------|----------|-----------------|------------|
| Minimum | Maximum | Average | Minimum | Maximum | Average |
| 0.03 | 3.2 | 1.3 | 1.0 | 51 | 19 |
| 0.16 | 12 | 2.9 | 0.80 | 90 | 24 |
| 0.36 | 14 | 7.9 | 3.6 | 200 | 76 |
| 0.05 | 0.09 | 0.063 | 0.32 | 0.61 | 0.44 |
| 0.04 | 3.5 | 1.6 | 0.29 | 25 | 12 |
| 0.82 | 110 | 38 | 5.7 | 770 | 270 |
| 6 | 110 | 59 | 90 | 1700 | 880 |
| | - | 11 | - | - | 77 |
| - | - | 0.11 | - | - | 0.77 |

Table 6: HCB emission factors derived from municipal solid waste incineration in Japan (Kaba et al, 1992)

2.5.2 Cement Production

Another controlled combustion process is cement production. Using data from a survey conducted by the Canadian Portland Cement Association, the HCB emission factor in cement production was estimated to be 0.17 mg-HCB/t-cement (Bailey, 2001). As a typical example, the production of cement in Japan has been 70 million-90 million tonnes/year since the late 1970s; thus, annual HCB emissions from cement production in Japan are approximately 10 kg of HCB.

2.5.3 Uncontrolled Combustion

Uncontrolled combustion processes, such as fires and open burning, increase the amount of HCB released to the environment. The global distribution of 'dirty' combustion processes will approximately mirror that of the population distribution, and this is greater in the northern hemisphere. Data on HCB emissions from combustion is quite variable. With a simulation of open burning in steel drums, Lemieux (1999) estimated HCB emissions to be 22-48 mg-HCB/t-waste, which is two orders of magnitude higher than the current emission factor for waste incineration. Gullett *et al* (2003) measured emission factors for HCB from residential fireplaces and woodstove appliances in San Francisco. Considerable differences were noted between appliance and fuel type (see Table 7), with values ranging from 13-990 µg-HCB/t-waste. Gullett *et al* (2003) estimated that annual HCB emissions from forest fires range from 0.5-12.1 kg, which is an insignificant amount in comparison with other emission sources.

| Wood | Appliance | Emission Factor (ng/kg fuel) |
|----------------|-----------|---------------------------------|
| Oak | Woodstove | 13 |
| Oak | Fireplace | 310 |
| Pine | Fireplace | 380 |
| Artificial Log | Fireplace | 990 |

Table 7: HCB emission factors for uncontrolled combustion (Gullett et al, 2003)

2.6 Leaks from Landfill Sites and Stockpiled Pesticides

Although only a small proportion of the HCB-containing waste generated is currently landfilled, HCB may continue to leach to groundwater from previously landfilled HCB waste sites. The contribution of this route is uncertain, although HCB is not easily leached, and landfills containing HCB are now designed to prevent leachate losses into adjacent water systems (Brooks and Hunt, 1984). HCB emission into the atmosphere from landfills containing HCB wastes occurs from slow volatilisation and from displacement of the contaminated soil (Brooks and Hunt, 1984). If not properly managed, landfills are a potential source of HCB to the environment. This has been most apparent in the HCB releases to the St. Clair River from the Dow Chemical landfill in Sarnia, Ontario. HCB was found at concentrations as high as 400 mg/kg in the monitoring well of an uncontrolled

hazardous waste site (Davis and Morgan, 1986). Soil and sediment samples from nearby areas were recorded at 20 mg/kg and 39.5 mg/kg respectively, indicating that significant leaching had occurred. Soil and sediment collected from another disposal site near Sorrento, Louisiana contained 62 mg/kg and 130 mg/kg, respectively (Laseter *et al*, 1976). Concentrations of 20 mg/kg and 53.1 mg/kg were recorded in soil from disposal sites at Crystal City, Texas, and Geismar, Louisiana, respectively.

There are also well known, highly contaminated sites and stockpiles that may be a significant environmental source of HCB in Brazil, such as Cubatão, where HCB was probably generated from perchloroethylene production and burning of other chlorinated residues (CETESB, 2001). do Nascimento *et al* (2004) recently investigated the levels of HCB in soil and water samples close to one of these disposal sites. A plume of HCB was detected in the vicinity of the dump, up to 500m away. Concentrations in the soil varied over six orders of magnitude from <200 pg/g in unaffected soil to 81 µg/g in 'hotspots' close to the disposal site.

The internationally suggested maximum limit for HCB in soil is 0.7 ng/g (US EPA-RCRA, 1987), and this level was exceeded in almost 50% of the samples analysed. HCB was also detected in water samples at concentrations ranging from <2-312 ng/l. Clear evidence was found that HCB migrates through the soil horizons, with the pollutant distribution pattern indicating travel in the direction of water flow. The dispersal of HCB was probably a result of complexation and transport with dissolved organic matter in the water moving through the soil (do Nascimento *et al*, 2004). The concentration of HCB in the deeper groundwater was below the detection limit, which suggests that the groundwater was not polluted.

2.7 Metabolism of Lindane

There have been reports that lindane (γ -HCH) is biologically converted into HCB in mammals (Gopalaswamy and Aiyar, 1986). After oral administration of lindane to rats, HCB was one of the metabolites reported in tissues (Seidler *et al*, 1975). There have also been reports of HCH conversion to HCB in plants (Kohli *et al*, 1976; Engst *et al*, 1977; Steinwandter and Schulter, 1978). Although HCH has been used much more recently than HCB and in large quantities (Li *et al*, 1998), this is unlikely to be a significant source of HCB to the environment, due to the slow rates of metabolic processing of chlorinated compounds.

2.8 Secondary Sources

A substantial portion of HCB measured in the atmosphere is thought to come from volatilisation of 'old' HCB in the soil from past contamination (Bailey, 2001). Volatilisation of HCB from the soil is a function of organic content, temperature and exposure to the atmosphere (Beall, 1976; Nash and Gish, 1989; Wang and Jones, 1994a). Wang and Jones (1994b) showed that 5.9-21% of HCB in soil was lost after 100 days, and similarly Nash and Gish (1989) showed that 8-80% of soil-applied HCB volatilised to the atmosphere. Beall (1976) studied the persistence of HCB aerially applied to grass and soil. Following application to the soil, there was rapid loss by volatilisation from the surface of the soil. HCB concentrations in the top 2 cm of soil found after 0.5, 1, 6.5, 13 and 19 months were 45.2, 24.4, 7.9, 4.7 and 3.4% of day 1 values, respectively. However, within the bulk of the soil, HCB was found at approximately 2% of the initial top 2 cm value, and was extremely persistent, with no significant change in the 2-4 cm layer after 19 months. There was an extremely rapid rate of loss of 89.5% of applied HCB from grass surfaces within the first two weeks, but after that there was a steadier decline in the rate of loss with less than 0.01% of the initial concentration detectable after 19 months. Franke et al (1996) estimated that emissions of HCB in Germany from soil were 10-50 tonnes/year, compared to estimated current primary emissions of only 200 kg/year.

Meijer *et al* (2003d) reported an estimated global background soil content of 1020 tonnes (see Section 4.5). Volatilisation of this amount of HCB is expected to be a first order process with a half-life of several years. As this historical HCB volatilises from soil, the atmospheric concentration of HCB should decrease to a much lower concentration in equilibrium with current atmospheric emissions. If the half-life for volatilisation of HCB adsorbed and absorbed onto soil organic matter is 20 years, about 3.45% of the HCB would be volatilised each year or 0.0345 year⁻¹*1020 t = 35 tonnes/year. Because the

reservoir is becoming more dilute each year, the atmospheric concentration would be expected to decrease by 3-4%/year. If the half-life for volatilisation is only 10 years, then the amount volatilised would be greater, and the rate of decrease would be correspondingly higher.

2.9 Historical Changes in Importance of Emission Sources

It is believed that agricultural use of HCB dominated its emissions during the 1950s and 1960s. At its peak, thousands of tonnes of HCB were used each year. Unfortunately, details of the global production or usage pattern is not well understood for this peak period, and the amount used as a fungicide is unknown. Table 8 shows the available information on production and emission of HCB. Today, however, HCB is no longer used in agriculture. Its use as a fungicide was banned in most countries in the 1970s and 1980s (see Table 9). This has removed the largest single primary source of HCB in the environment, and therefore emissions of HCB fell sharply in the 1980s, followed by a steadier decline throughout the 1990s (see Table 11). Current emissions are 70-95% lower than in 1970. UK HCB emission estimates have decreased from 1.3 tonnes/year in 1990 to 0.3 tonnes/year in 2002 (DEFRA, 2004). However, over the same period, emissions in France remained relatively constant (CITEPA, 2004).

As discussed above, HCB is a by-product of the manufacture of industrial chemicals including carbon tetrachloride, PCE, TCE and PCBs, but this occurs much less in Europe and North America, due to changes in production processes and improvements in disposal practices. According to Pacyna *et al* (2003), the most important sources of HCB in European countries in 1993-95 were: i) application of contaminated pesticides (80%); ii) solvents and other product use (13%); iii) emission from other production processes (7%); and iv) waste treatment and disposal (<1%). In the UK, current HCB emissions are dominated by application of contaminated pesticides, with chlorothalonil and chlorthal-dimethyl use responsible for 92% of total emissions (Dore *et al*, 2003). The relative contribution of various sources to total emissions in Europe, the US, Canada and globally is shown in Table 10.

Currently, the principal sources of HCB to the Canadian environment are estimated to be application of HCB-contaminated pesticides, by-products from the manufacture and use of chlorinated solvents, waste incineration (including municipal solid waste) and long-range transport from other countries. It was estimated that long-range transport and total deposition of HCB to the Canadian environment totals approximately 510 kg/year, an amount similar to that from all other sources combined (Government of Canada, 1993). Emissions from chlorinated solvent production and pesticide application are the most significant sources in the UK and in 1996 were estimated to account for around 47% and 45%, respectively, of total emissions (UK National Env. Tech. Centre, 2000). Outside of Europe and North America, the main source of release of HCB into the environment is currently reported to be as a by-product of certain industrial processes, such as aluminium smelting, with some countries still using older technologies for production of PCE and vinyl chloride monomer (UNEP, 2002a).

Globally, the principal sources of HCB in the environment are estimated to be the manufacture of chlorinated solvents, the manufacture and application of HCB-contaminated pesticides, and inadequate incineration of chlorine-containing wastes (Bailey, 2001). The current global estimate of HCB emissions of 23 tonnes/year is only about one-tenth of what is estimated to be required to maintain observed atmospheric HCB concentrations, using Frank Wania's global distribution model 'GLOBAL-POP' (Wania and Mackay, 2000). There may be significant primary HCB emission sources that are currently unknown, but that is unlikely. It is possible that secondary emission of HCB from historically contaminated soil is responsible for this shortfall, and if so, this would make soils the largest current source of HCB emissions to the global environment.

| Location | Year | Notes | Amount of HCB | Units | Reference |
|-----------|------------------|---------------------------------|------------------|--------|-------------------------------------------------|
| Global | | Production | >100 000 | tonnes | ATSDR (1997) |
| Global | mid-1970s | Production | 1000- 2000 | t/yr | Courtney, 1979 |
| Global | 1978-81 | Production | 10000 | t/yr | Rippen and Frank, 1986 |
| Europe | 1978-81 | Production | 8000 | t/yr | Rippen and Frank, 1986 |
| Global | mid-1990s | Emission estimate | 22.7 (12- 92) | t/yr | Bailey, 2001 |
| Australia | 1960s | Use | 200 | t/yr | FAO/WHO, 1970 |
| US | 1960 | Use | 360 | t/yr | IARC, 1979 |
| US | 1973 | Production | 300 | tonnes | IARC, 1979 |
| US | 1977 | Production | 454 | tonnes | SMOC Mexico, 1998 |
| US | 1985 | Emission estimate | 18-29 | t/yr | Carpenter <i>et al</i> , 1986 |
| US | mid-1990s | Emission estimate | 2.8 | t/yr | Bailey, 2001 |
| Canada | mid-1990s | Emission estimate | 0.11 | t/yr | Bailey, 2001 |
| Mexico | 1970-1996 | Production | 39000 | tonnes | SMOC Mexico, 1998 |
| Mexico | 1970s | Production | 3500 | t/yr | SMOC Mexico, 1998 |
| Europe | 1970 | Emission estimate | 192 | t/yr | Pacyna et al, 1999 |
| Europe | 1993/5 | Emission estimate | 23 | t/yr | Pacyna et al, 1999 |
| Europe | 1970-93/5 | Emission estimate | 651 | tonnes | Pacyna et al, 1999 |
| Europe | 1985 | Industrial emissions to air | 137.5 | kg/yr | Euro Chlor |
| Europe | 2002 | Industry emissions to air | 0.05 | kg/yr | Euro Chlor |
| Europe | 1985 | Industry emissions to water | 713 | kg/yr | Euro Chlor |
| Europe | 2002 | Industry emissions to water | 8.5 | kg/yr | Euro Chlor |
| Germany | 1974 | Production | 4000 | t/yr | Rippen, 1989 |
| Germany | 1976 | Production | 2600 | t/yr | Rippen, 1989 |
| Germany | 1980 | Production for PCTP manufacture | 5000 | tonnes | Rippen and Frank, 1986 |
| Germany | Until 1993 | Production for PCTP manufacture | 1500 | t/yr | IPCS, 1997 |
| Spain | 1970s | Production | 150 | t/yr | IARC, 1979 |
| UK | 1990 | Emissions | 1.3 | t/yr | DEFRA, 2004 |
| UK | 2002 | Emissions | 0.3 | t/yr | DEFRA, 2004 |
| France | 1990 | Emissions | 1.7 | t/yr | CITEPA, 2004 |
| France | 2002 | Emissions | 1.7 | t/yr | CITEPA, 2004 |
| USSR | Prior to 1986 | Use | 610 | tonnes | UNEP, 2002c |
| India | 1995-97 | Production | 42612 | tonnes | Ministry of Chemicals & Fertilisers, 2000 |
| Pakistan | 1979-88 | Use | 12162 | tonnes | UNEP, 2002c |
| Japan | 1952-1972 | Production for PCP manufacture | 70000 | tonnes | UNEP, 2002c |
| Japan | 1977 | Production for PCP manufacture | 300 | tonnes | IARC, 1979 |

Table 8: Summary of reported HCB production and emission data

| Legislative action | Country |
|-------------------------------------------------|--------------------------------------------------------------------------------------------------------------------------------------------------------------------------------------------------------------------------------------------------------------------------------------------------|
| Never registered as pesticide | Iceland, Uruguay, Chile, Nicaragua, Costa Rica, Malaysia, Japan, Korea, Mongolia, Uzbekistan |
| Banned/withdrawn/restricted in 1960s | Argentina (r 1963), Hungary (b 1968) |
| Banned/withdrawn/restricted in 1970s | New Zealand (b 1972), Australia (b 1972), UK (b 1975), Canada (w 1976), Finland (w 1977), European Union (b 1979), Japan (b 1979) |
| Banned/withdrawn/restricted in 1980s | Sweden (w 1980), Czech Republic (w 1980), Poland (w 1980), Egypt (b 1981), USA (r 1984), East Germany (b 1984), Morocco (b 1984), Ecuador (b 1985), USSR (b 1986), Tunisia (w 1986), Switzerland (b 1986), Panama (b 1987), Brazil (r 1985), Singapore (r 1985), Norway (w 1987), |
| Banned/withdrawn/restricted in 1990s | Papua New Guinea (b 1990), Mexico (w 1991), Vietnam (b 1992), Paraguay (b 1993), Columbia (b 1993), Iceland (b 1996), Turkey (b 1997), Bosnia & Herzegovina (b 1997), Syria (b 1998), Malta (b 1998), Slovenia (b 1998), Jamaica (b 1999), Peru (b 1999), |
| Banned/withdrawn/restricted in 2000s | Argentina (b 2000), El Salvador (b 2000), Thailand (b 2001), Jordan (b 2001), Bolivia (b 2002), Chile (b 2002), Canada (b 2003) |
| Banned/withdrawn/restricted (no date available) | Denmark (b), Cambodia (b), Indonesia (b), Guatemala (b), Philippines (r) |
| Still used as an intermediate | China, Russia |

Table 9: Dates of legislative action on HCB in different countries

b - banned; r - restricted

| 0 | Annual emission (t/y) (percentage of total) | | | | | | | | | |
|----------------------------|------------------------------------------------|-----------------|---------------------|---------------------|--|--|--|--|--|--|
| Source Category | Europe ¹ | US ² | Canada ² | Global ² | | | | | | |
| | (1990) | (mid-1990s) | (mid-1990s) | (mid-1990s) | | | | | | |
| Fuel combustion | 0.46 | 0.024 | 0.0005 | 0.843 | | | | | | |
| | (6.3 %) | (0.9 %) | (0.5 %) | (3.7 %) | | | | | | |
| Iron and steel industry | 0.24 | 0.018 | 0.001 | 0.070 | | | | | | |
| | (3.3 %) | (0.6 %) | (0.9 %) | (0.3 %) | | | | | | |
| Non-ferrous metal industry | 0.05 | 0.156 | 0.015 | 8.154 | | | | | | |
| | (0.7 %) | (5.6 %) | (14 %) | (36 %) | | | | | | |
| Organic chemical industry | 0.56 | 0.399 | 0.0001 | 1.308 | | | | | | |
| | (7.6 %) | (14 %) | (0.09 %) | (5.8 %) | | | | | | |
| Other solvent use | 0.21 | 0.0003 | 0.000025 | 0.001 | | | | | | |
| | (2.9 %) | (0.01%) | (0.02 %) | (0.004 %) | | | | | | |
| Waste incineration | 0.07 | 0.917 | 0.054 | 5.862 | | | | | | |
| | (1 %) | (33 %) | (50 %) | (26 %) | | | | | | |
| Pesticide use | 5.76 | 1.27 | 0.0337 | 6.463 | | | | | | |
| | (78 %) | (46 %) | (31 %) | (28 %) | | | | | | |
| Total | 7.35 | 2.785 | 0.108 | 22.703 | | | | | | |

Table 10: Estimated relative contribution of different sources to total emissions in Europe, the US, Canada and globally

Berdowski *et al* (1997) Bailey (2001) 1 2

| eniissions | | | | | | | | | | | |
|--------------------------------------------------------------|----------|---------|-------|-------|-------|-------------|--------|-----|--|--|--|
| Country | 1970 | 1975 | 1980 | 1985 | 1990 | 1993- 95 | Change | Ref | | | |
| Albania | 249 | 249 | 165 | 170 | 88 | 55 | -78 % | 1 | | | |
| Armenia | 163 | 164 | 111 | 110 | 55 | 50 | -69 % | 2 | | | |
| Austria | 2097 | 2018 | 1959 | 240 | 81 | 81 | -96 % | 1 | | | |
| Azerbaijan | 615 | 620 | 417 | 415 | 206 | 187 | -70 % | 2 | | | |
| Belarus | 1762 | 1752 | 1161 | 1155 | 573 | 471 | -73 % | 1 | | | |
| Belgium | 1500 | 1593 | 1226 | 418 | 73 | 75 | -95 % | 1 | | | |
| Bulgaria | 1156 | 1176 | 795 | 789 | 398 | 300 | -74 % | 1 | | | |
| Czechoslovakia (former) | 1500 | 1500 | 990 | 990 | 490 | 330 | -78% | 1 | | | |
| Denmark | 3181 | 3166 | 3024 | 319 | 131 | 115 | -89 % | 1 | | | |
| Estonia | 289 | 281 | 181 | 177 | 87 | 71 | -75 % | 1 | | | |
| Finland | 3160 | 3132 | 2915 | 290 | 127 | 126 | -96 % | 1 | | | |
| France | 25662 | 25621 | 23197 | 3776 | 1276 | 1285 | -95 % | 1 | | | |
| Georgia | 519 | 523 | 353 | 351 | 175 | 158 | -70 % | 1 | | | |
| Germany | 20486 | 20969 | 17857 | 5259 | 1654 | 1555 | -92 % | 1 | | | |
| Greece | 4672 | 4628 | 4510 | 493 | 195 | 175 | -96 % | 1 | | | |
| Hungary | 1341 | 1336 | 877 | 863 | 427 | 305 | -77 % | 1 | | | |
| Hungary | | | | | 0.304 | 0.660 | | 3 | | | |
| Iceland | 85 | 96 | 15 | 16 | 7 | 7 | -92 % | 1 | | | |
| Ireland | 1646 | 1485 | 1289 | 139 | 47 | 46 | -97 % | 1 | | | |
| Italy | 20123 | 17274 | 15767 | 2792 | 839 | 795 | -96 % | 1 | | | |
| Kazakhstan | 2431 | 2449 | 1649 | 1641 | 817 | 740 | -70 % | 2 | | | |
| Latvia | 501 | 483 | 309 | 310 | 155 | 128 | -74 % | 1 | | | |
| Lithuania | 631 | 644 | 437 | 431 | 213 | 176 | -72 % | 1 | | | |
| Luxembourg | 83 | 77 | 72 | 10 | 3 | 3 | -96 % | 1 | | | |
| The Netherlands | 1423 | 1470 | 1370 | 389 | 93 | 92 | -94 % | 1 | | | |
| Norway | 1014 | 991 | 995 | 129 | 45 | 45 | -96 % | 1 | | | |
| Poland | 3907 | 3901 | 2612 | 2634 | 1321 | 930 | -76 % | 1 | | | |
| Portugal | 4740 | 4645 | 3651 | 416 | 159 | 145 | -97 % | 1 | | | |
| Republic of Moldova | 383 | 390 | 269 | 278 | 144 | 100 | -74 % | 2 | | | |
| Romania | 2847 | 2887 | 1940 | 1955 | 970 | 740 | -74 % | 1 | | | |
| Russian Federation | 32365 | 32613 | 21971 | 21860 | 10868 | 9846 | -71 % | 1 | | | |
| Russian Federation | | | | | 1.6 | 1.3 | | 3 | | | |
| Russian Federation | 36092 | 36369 | 24501 | 24376 | 12120 | 10980 | -70 % | 4 | | | |
| Slovenia | 139 | 139 | 93 | 93 | 47 | 15 | -89 % | 2 | | | |
| Spain | 25384 | 25848 | 23899 | 3084 | 1175 | 1172 | -95 % | 1 | | | |
| Spain | | | | | 9227 | 6088 | | 3 | | | |
| Sweden | 3800 | 3720 | 3493 | 413 | 161 | 161 | -96 % | 1 | | | |
| Switzerland | 633 | 648 | 727 | 185 | 59 | 56 | -91 % | 1 | | | |
| Ukraine | 7759 | 7840 | 5292 | 5263 | 2619 | 2095 | -73 % | 1 | | | |
| United Kingdom | 11071 | 10926 | 9707 | 2175 | 548 | 511 | -95 % | 1 | | | |
| United Kingdom | | | | | 1267 | 1248 | | 3 | | | |
| Yugoslavia (former) | 2800 | 2800 | 1900 | 1900 | 940 | 310 | -89 % | 1 | | | |
| Europe Total (t/y) | 192 | 190 | 157 | 62 | 27 | 23 | -88 % | 1 | | | |
| Europe Total (t/y) | | | | 51 | | - | /• | 5 | | | |
| Europe Total (t/y) | <u> </u> | | | | 7.35 | | | 6 | | | |
| US Total (t/y) | | | | 18-29 | | | | 7 | | | |
| US Total (t/y) | | | | | 2.3 | | | 8 | | | |
| US Total (t/y) | | | | | | 0.2-0.4 | | 9 | | | |
| Global Total (t/y) | 10 000 | -30 000 | | | | J.2 J.7 | | 1 | | | |
| Global Total (t/y) | 10 000 | | | | | 23 | | 10 | | | |
| ¹ Pacvna <i>et al</i> (2003): ² EMEP F | | | | | | | L | 10 | | | |

Table 11: HCB emission estimates for 1970-1995 (in kg/year), showing significant decreases in emissions

¹ Pacyna *et al* (2003); ² EMEP Report 4/2001; ³ Official emissions reported to UN ECE Secretariat; ⁴ Münch and Axenfeld (1999); ⁵ Axenfeld *et al* (1992); ⁶ Berdowski *et al* (1997); ⁷ Carpenter *et al* (1986); ⁸ US EPA TRI for 1990 (1998); ⁹ US EPA TRI for 1990-97 (1998); ¹⁰ Bailey (2001)

3 Environmental Loss Processes

Although HCB is very persistent, it does degrade at a slow rate in all environmental compartments. For modelling purposes, HCB was assigned approximate half-lives of 17000 hours (1.9 years) in air and 55000 hours (6.3 years) in water and sediment by Mackay *et al* (1992). These were 'default' values, assigned to HCB based on its categorisation as a 'non-degrading' chemical. The net residence time of HCB in air is significantly less than one year, and is based on physical translocation and not on chemical transformation (Ballschmiter and Wittlinger, 1991). Loss processes from the environment are discussed in more detail for various environmental compartments in the following sections.

3.1 Degradation in Air

HCB has a high activation energy of 24.3 kJ/mol due to steric considerations caused by the presence of a chlorine on each carbon atom (Brubaker and Hites, 1998). Thus, atmospheric degradation of HCB is extremely slow, and is not an efficient removal process. HCB may be removed from the atmosphere by photolysis and by chemical reaction with hydroxyl (OH) radicals. Howard (1991) estimated a half-life of HCB in air due to photooxidation ranging from 156 days to 4.2 years. Kwok and Atkinson (1995) estimated the rate constant for the gas-phase reaction of OH radicals with HCB to be 0.2 x 10⁻¹³ cm³ s⁻¹ using a structure-reactivity method, with a half-life ranging from 158 days to 4.3 years. Wania and Mackay (1995) predicted that the degradation half-life of HCB would vary in different regions, with half-lives of 0.63 years (230 days) in tropical/subtropical regions, 1.94 years (708 days) in temperate/boreal regions, and 6.28 years (2292 days) in polar regions. Brubaker and Hites (1998) reported an OH radical attack rate at 25°C of 0.27 x 10⁻¹³ cm³ s⁻¹ from chamber studies. This leads to an estimated atmospheric lifetime (1/e) of 940 days (a half-life of 1.69 years). These results suggest that HCB can be transported great distances in the atmosphere before removal by degradation. In the troposphere, HCB is probably photochemically stable, but degradation by photo-dissociation by shorter-wavelength, higher energy ultraviolet light may be a mechanism for atmospheric degradation in the stratosphere (Parlar, 1978).

3.2 Degradation in Water

HCB may be removed from water by photolysis, but at a very slow rate, with a half-life of about 70 days (Mill and Haag, 1986). HCB in aqueous solution is degraded into pentachlorophenol, which is then degraded further. However, HCB in the water column rapidly sorbs to particulate matter, making it unavailable for photolysis (Schauerte *et al*, 1982). Thus, hydrolysis is not expected to be an important fate process. A half-life ranging from 2.7 to 5.7 years in surface water and 5.3 to 11.4 years in groundwater has been suggested, based on unacclimated aqueous aerobic biodegradation (Mackay *et al*, 1992; Howard, 1991). Hydrolysis is not expected to be an important fate process.

3.3 Degradation in Soils

HCB is persistent in soils because it is strongly sorbed to soil organic matter, which gives it a low bioavailability (Beurskens *et al*, 1993), and due to its completely substituted nature. The half-life for residence of HCB in soil has been estimated to be 970-2100 days (Griffin and Chou, 1981), with the major loss process from soil at the surface being volatilisation. In a study of treated soil stored under aerobic and anaerobic conditions in covered containers to retard volatilisation, no detectable loss of HCB occurred over the one-year experiment (Isensee *et al*, 1976). In another sturdy, up to 78% of soil-applied HCB could be recovered in an oxic soil after one year (Beall, 1976). Aerobic and anaerobic biodegradation are the major means of HCB removal at lower soil depths, with half-lives of 2.7-5.7 years (Beck and Hansen, 1974) and 10.6-22.9 years (Howard, 1991), respectively. Meijer *et al* (2001) reported a half-life of 11.7 years for sewage-sludge treated soils over the period 1968-1990. However, if only the data points after the 1980 peak are used, a half-life of 4-6 years is obtained. A major problem with these data is that measured 'disappearance' from soils includes both volatilisation and degradation. Whereas biodegradation completely removes HCB from the environment, volatilisation leads to continued existence of HCB in a different environmental compartment.

Brahushi *et al* (2004) studied the anaerobic biodegradation of HCB in an arable soil. Several dechlorination pathways were detected, indicating the following main HCB transformation pathway: HCB \rightarrow pentachlorobenzene (QCB) \rightarrow 1,2,3,5-tetrachlorobenzene (TeCB) \rightarrow 1,3,5-TCB \rightarrow 1,3-dichlorobenzene (DCB), with 1,3,5-TCB as main intermediate dechlorination product. The other TeCB-, TCB- and DCB- isomers were also detected in low amounts, showing the presence of more than one dechlorination pathway. Sulphate-reducing or nitrate-reducing microorganisms rather than methanogenic bacteria were implicated as the dechlorinating organisms (Rosenbrock *et al*, 1997; Brahushi *et al*, 2004).

Bosma *et al* (1997) have suggested that complete degradation of HCB in soil or sediment cannot occur, because as the bacteria break down HCB and the availability of further HCB is reduced by mass transfer from the organic matter, a threshold concentration is reached below which no biotransformation is possible. Initial degradation rates are directly related to the aqueous concentration according to the Michaelis-Menten relationship (Pavlostathis and Pyrtula, 2000). Subsequently, retarded desorption occurs, and the effective diffusivity of HCB (mainly controlled by diffusion in the OM) controls the degradation progress. A point is then reached when the 'available' HCB concentration falls below that necessary to support the microbial population feeding on it.

3.4 Degradation in Sediment

Using fugacity modelling and published reaction rates, Mackay et al (1992) suggested that the half-life of HCB was greater than 6 years. Beurskens et al (1993) investigated microbial degradation of HCB in a sedimentation area of the River Rhine. They found that significant anaerobic dechlorination had occurred, with up to 80% of the HCB that had been deposited in the 1970s having been dechlorinated by 1988. They calculated a maximum half-life of HCB in sediment of seven years. HCB was transformed into the less toxic and more mobile 1,3,5-TCB, 1,2-DCB and 1,3-DCB. Chang et al (1998) investigated this anaerobic dechlorination pathway under laboratory conditions. Dechlorination was strongest in methanogenic conditions, followed by sulphate reducing conditions, but did not occur under denitrifying conditions. Biotransformation occurred along the metabolic decay route: HCB \rightarrow QCB \rightarrow 1,2,3,5-TeCB \rightarrow 1,3,5-TCB + 1,2,4-TCB \rightarrow 1,3-DCB (Chang *et al*, 1998). Zhao et al (2003) also investigated the anaerobic degradation of HCB in sediments, and observed a degradation rate of 0.035 month⁻¹, which increased to 0.088 month⁻¹ when extra organic carbon was added to the sediment. These values correspond to half-lives of 1.7 and 0.7 years. A wide range of degradation rates have been reported in other studies. depending on experimental set-up, with values of 0.110 d⁻¹ (Susarla et al, 1997), 0.021 d⁻¹ (Jackson and Pardue, 1998), 0.0256 d^{-1} (Masunaga *et al*, 1996) and 0.0022 d^{-1} (Prytula and Pavlostathis, 1996) found by different authors. These correspond to half-lives of 6.3 days, 33 days, 27 days and 315 days, respectively. In the first of these experiments, after almost a year, 98% of the HCB was dechlorinated to 1,3,5-TCB and 1,4-DCB in sediment from a fresh water lake (Susarla et al, 1997). These half-lives are all considerably lower than the 6.3 year half-life estimated by Mackay et al (1992).

HCB has also been shown to degrade anaerobically in sewage sludge, with 1,3,5trichlorobenzene (1,3,5-TCB) as the main product, along a similar pathway to that reported above (Fathepure *et al*, 1988). This process was examined in detail by Yuan *et al* (1999). Biotransformation occurred along a slightly different pathway of HCB \rightarrow QCB \rightarrow 1,2,3,4-TeCB + 1,2,3,5- TeCB \rightarrow 1,2,4-TCB + 1,2,3-TCB + 1,3,5-TCB \rightarrow 1,2-DCB + 1,4-DCB. This means that TCB dechlorinated further to DCB, contrary to the findings of Fatherpure *et al* (1988). Highest-to-lowest dechlorination rates under three reducing conditions were reported as methanogenic conditions (0.30 mg/l/day) > sulphate-reducing conditions (0.23 mg/l/day) > denitrifying conditions (0.08 mg/l/day).

3.5 Degradation in Plants

HCB degradation in barley was found to be less than 0.8% per week (Trapp *et al*, 1990), with a similar rate measured in the soil. Other studies have observed biodegradation of HCB by plants, with the maximum reported rate only 0.1% per week (Mansour *et al*, 1986).

The low degradation rate in plants is unlikely to have significant effects on global HCB concentrations.

3.6 Degradation in Biota

HCB is a highly deactivated molecule and therefore it is metabolised at a very slow rate, albeit by a variety of different organisms (Mathews, 1986). The metabolism of HCB has been studied in a number of species using various routes of exposure, and has been subject to several reviews (Renner, 1988; Rietjens et al, 1997). HCB metabolism has been demonstrated in mussels, and both marine and freshwater fish (Ernst, 1986). In mammals, HCB is metabolised into less chlorinated benzenes, chlorinated phenols, and other minor metabolites. Metabolism occurs primarily in the liver, and occurs along three distinct pathways: i) oxidation giving rise to phenolic metabolites including pentachlorophenol (PCP), tetrachlorohydroquinone and tetrachlorobenzoquinone; ii) glutathione-conjugation leading to pentachlorobenzenethiol, pentachlorothioanisole and other sulphur-containing metabolites; and iii) reductive dechlorination yielding less chlorinated benzenes (Yang et al, 1978; Debets and Strik 1979, Renner, 1988). A total of 21 different metabolites of HCB have been identified in the urine of rats (Koss et al, 1986). Oxidative metabolism of HCB is thought to be catalysed by cytochrome P450 enzymes (predominantly by CYPIIIA1/2). epoxyhydratase, and glutathione transferases (van Ommen et al. 1989). In rodents, enzyme induction has been observed following short-term repeated dosing, including induction of isoforms of cytochrome p-450 (P-4501A1, P-4501A2, and P-4502B) and glutathiome-S-transferases (Renner, 1988). These studies have indicated that HCB is a mixed-type cytochrome P-450-inducing compound exhibiting Phenobarbital- and 3-methylcholanthrene-like inducing properties. In humans, pentachlorobenzenethiol (PCBT) is the main metabolite of HCB (To-Figueras et al, 2000) with PCP also excreted in urine in significant amounts (Gomez-Catalan et al, 1987; To-Figueras et al, 1997). Most HCB is eliminated unchanged by excretion primarily in the faeces (To-Figueras et al, 2000) and a small portion in the urine (To-Figueras et al, 1997). HCB levels in seals are considerably lower than in their dominant prev (Goerke et al. 2004: Muir et al. 1988: Ruus et al. 1999: Fisk et al, 2001). This suggests that seals have an exceptional capacity to eliminate HCB by biotransformation. This metabolic ability does not appear to be shared by other marine mammals.

4 Factors Controlling Transfer of HCB around the World

HCB is distributed throughout the environment because it is mobile and resistant to degradation. HCB has a high volatility and is a 'multi-hop chemical', that demonstrates long-range transport in a way that has been described as the 'grasshopper effect' (Wania and Mackay, 1995; 1996). With multi-hop chemicals, a compound re-enters the atmosphere after initial deposition to the earth's surface, and continues over time to move through the environment in multiple hops. This means that the chemical is trapped in an organic phase without being degraded, and depending on the development of an equilibrium imbalance, it is then released back into the air or water, where it can travel long distances before being trapped again. Processes by which this can occur include volatilisation from the earth's surface at temperatures warmer than during initial deposition; volatilisation from water surfaces into a formerly 'dirty' but now cleaner atmosphere; and re-suspension from sediments and subsequent volatilisation from water surfaces. The last process is common for lakes and coastal areas close to sources. Theses processes continue until the chemical is ultimately degraded. HCB undergoes the iterative process of deposition, remobilisation into the atmosphere and re-deposition. This 'global distillation' (Mackay and Wania 1995) and long-range transport have been given as a reason for the prevalence of HCB in polar regions (Meijer et al, 2003a). The distillation and condensation of HCB on top of cold mountains also occurs.

Barrie et al (1992) concluded that both the atmosphere and the ocean currents are the major transport mechanisms that must operate in conjunction with global distillation for the movement of HCB to occur. Generally, the atmosphere contains a relatively small amount of HCB compared to the total amount in other environmental compartments. The importance of the atmosphere is that it provides a significant mode of rapid transport of HCB from source areas to remote regions. The time for an air parcel to completely mix in the troposphere of the northern hemisphere is around six months. In contrast, transport times of water parcels are measured in years and decades (Plumb and Mahlman, 1987). In the troposphere, HCB is transported over long distances due to its persistence, but does undergo slow photolytic degradation (the half-life is approximately 80 days; Mill and Haag, 1986), or is removed from the air phase via atmospheric deposition to water and soil (Bidleman et al., 1986; Ballschmiter and Wittlinger, 1991; Lane et al., 1992a, 1992b). The major transfer pathways between the atmosphere and the surface include: snow, particle deposition, particle re-suspension from the surface, gas exchange in both directions, and rain. Van Pul et al (1998) modelled the atmospheric residence time of POPs. Transport distances were calculated as the distance over which 50% of the chemical is removed. The value for HCB was 10⁵ km. Due to this long atmospheric residence time it is distributed widely on national, regional and global scales.

4.1 Observed Occurrence of HCB in the Environment

The occurrence of HCB in an area is influenced by the nature and rate of emissions from sources locally, the processes by which HCB is transported to the area, removal processes, and the exchange of compounds between the various compartments. Significant quantities of HCB are present in the atmosphere, the surface oceans and the terrestrial environment. The volume of the accessible terrestrial environment of soils and vegetation is relatively small compared to that of the atmosphere and the oceans. However, the hydrophobic nature of HCB results in its preferential partitioning into soil and plant surfaces from water or air. This leads to the accumulation of HCB in biota, with significant bioconcentration in top predators, such as fish, marine and terrestrial mammals and birds. Although uptake into food-chains is critical from the viewpoint of human exposure and ecological effects, biota are of minor importance in the overall mass balance on global, hemispheric and regional scales. The possible exceptions to this are microbial conversion in soils and partitioning to planktonic organisms in fresh and marine waters, which may significantly influence the removal of HCB from the environment. Vegetation may also pay a key role in atmospheresurface transport, especially in forested systems, due to its large surface area and its close coupling with the atmosphere. The ultimate fate of HCB in the environment depends on several factors including concentration; water solubility; biogeochemical processes taking

place; adsorption to soils, suspended particulates and sediments; lipophilicity; and bioaccumulation in living organisms.

4.2 Air

There have been a large number of studies of the levels of HCB in the atmosphere (see Annex 1). The majority of these have been in Europe and North America, but reasonable global coverage has been achieved. It has been reported that there are some problems associated with collecting air samples for HCB analysis. Due to the high volatility of HCB, after quite small volumes of air, breakthrough can occur in the sampling device, where not all the HCB in the air entering the device is collected (Billings and Bidleman, 1980; Billings and Bidleman, 1983; Hoff *et al*, 1992). Consequently, a number of authors have reported HCB air concentrations that they believe to have been affected by breakthrough (Oehme and Manø, 1986; Oehme, 1991a; Hoff *et al*, 1992; McConnell *et al*, 1996; Halsall *et al* 1998; Romanic and Krauthacker, 2000; Qiu *et al*, 2004). In these cases actual air concentrations will be higher than reported. The efficiency of HCB capture by samplers decreases with increasing temperature. Hoff *et al* (1992), using a single PUF plug, got breakthrough in volumes over 250 m³ at summer temperatures. Samplers using XAD in conjunction with PUF plugs are more efficient: Hippelein *et al* (1993) had no significant breakthrough at 2°C in samples of 2200 m³ of air.

Historically, the highest levels of HCB in the air were reported from places where HCB was used or produced in large amounts. Since the majority of these emissions occurred in the Northern Hemisphere, this is where highest atmospheric concentrations occurred. In North America highest concentrations were reported in the Great Lakes area, due to the concentration of industry and pesticide use there. Air samples taken inside a typical PCP manufacturing plant in the US in the mid-1980s had HCB concentrations ranging from <0.1-630 μg/m³ (Marlow, 1986), indicating that workers at these plants had high occupational exposure to HCB. Other reports of up to $150 \,\mu g/m^3$ inside an industrial plant (Currier et al, 1980) and 22 μ g/m³ inside a pesticide production facility (Davis and Morgan, 1986) have been made. Mann et al (1974) measured HCB levels ranging from 0.070 to 23.296 µg/m³ near chlorinated solvent and pesticide manufacturing facilities. Similarly, Spigarelli et al (1986) detected HCB in air in the US at concentrations of up to 24 μ g/m³ at an on-site landfill of a manufacturer of PCE, carbon tetrachloride and chlorine. Levels of 1 μ g/m³ were detected 700m downwind of the incinerator. In Europe, high concentrations were reported in industrialised regions of countries such as Germany, Spain, and the Czech Republic. Popp et al (2000) found elevated levels of HCB in the atmosphere near a former chemical plant in Germany that produced technical HCH and lindane between 1951 and 1982, and also near the landfill site used for disposal of its waste. Elevated HCB levels were detected in Flix, Spain, a small village located near a chlorinated solvent manufacturing plant. Air levels of HCB were 100 times higher in Flix (35 ng/m³) than in nearby Barcelona (0.3 ng/m³) (Grimalt *et al*, 1994). High levels of up to 2.4 ng/m³ have also been reported from agricultural areas of France (Chevreuil et al, 1996; Sanusi et al, 2000).

Due to the high long-range transport potential of HCB, it has also been measured in remote areas far from sources, such as the Arctic and the middle of the Pacific Ocean (Atlas and Giam, 1989). HCB is found at the highest concentration of any individual organochlorines (OCs) in Arctic air (de March et al, 1998). HCB has also been detected at a number of locations in the Southern Hemisphere, such as Australia (Iwata et al 1994b), New Zealand (Ministry for the Environment, New Zealand, 1998), and the Southern Ocean (Bidleman et al, 1993). However, it is not clear whether this HCB originates from the Northern or Southern Hemispheres, because it is not known how efficient the exchange of HCB between the two Hemispheres is. Current thinking is that the presence of the Inter-Tropical Convergence Zone will limit atmospheric transport between the two Hemispheres. Little inter-hemispheric mixing of air will occur due to the presence of Hadley cells over the Tropics (Levy, 1990). Indications are that background Southern Hemisphere air concentrations in general are lower than background Northern Hemisphere concentrations in the Atlantic (10 vs 40 pg/m³; Jaward et al, 2004a), and that levels of HCB in the Antarctic were lower historically (60 pg/m³, Bidleman et al, 1993) when compared with the Arctic $(>100 \text{ pg/m}^3).$

As emissions of HCB from point sources have decreased, the variability in HCB air concentrations has also decreased. In fact, regionally, levels of HCB in the atmosphere are

very uniform. Studies of HCB atmospheric concentrations at several sites within a region tend to show little variation (Ecker and Horak, 1994; Kaupp et al, 1996; Murayama et al, 2003). For example, in the early 1990s, average atmospheric HCB concentrations around the Great Lakes ranged from 74 pg/m³ at Eagle Harbour to 82 pg/m³ at Sleeping Bear Dunes and 84 pg/m³ at Sturgeon Point (Cortes and Hites, 2000). Four sites in Alberta, Canada had similar, low concentrations (averages ranging from 38-45 pg/m³ in 1999-2000) and all locations recorded a single high concentration value (range 350-670 pg/m³) in mid-September, whose origin was unknown (Kumar, 2001). A passive sampling survey in 2002 using PUF (polyurethane foam) discs showed that HCB concentrations varied by less than a factor of six over the whole of Europe, with the highest concentration at a rural site in Germany (Jaward et al, 2004b). Similar results were found when HCB air concentrations were measured by using passive air samplers (SPMDs) along a latitudinal transect from the south of the UK to the north of Norway during 1998-2000 (Meijer et al, 2003a). Differences between highest and lowest sequestered HCB concentrations were only a factor of around three. Absolute amounts of HCB sequestered by the sampler increased with increasing latitude, and decreasing temperature, suggesting that this compound was "grasshopping" and undergoing "cold condensation". Van Drooge et al (2004) found that HCB concentrations at remote mountain sites in the Pyrenees (Spain) and the High Tatras (Slovenia) varied only slightly temporally, and no correlation was found between air concentration and back trajectory or temperature.

Some locations do show relationships between HCB air concentration and back trajectory, indicating that source regions do still exist. For example, in the Lake Taihu Region of China, lower concentrations were found in air masses originating over the Pacific Ocean (23 pg/m³) than those from Southern (54 pg/m³) and Northern (70 pg/m³) China (Qiu *et al*, 2004). Several studies have shown a relationship between temperature and air HCB concentration. This is important evidence for the movement of HCB around the environment by repeated hops, and recycling of residual HCB from soil and water. Ma *et al* (2003) studied the trends of HCB in air samples collected by the IADN network in the Great Lakes between 1992 and 1999. They found that higher winter concentrations occurred during El Niño events, with associated warmer winter temperatures, and lower concentrations in HCB concentrations were not caused by variations in current emissions, and therefore must have been due to re-volatilisation of HCB from the soil contaminated from past use.

Kaupp *et al* (1996) observed a clear annual cycle in HCB air concentrations in Germany, with the mean urban concentration in summer being three times higher than in winter. Atmospheric HCB concentrations showed significant temperature dependence in the Great Lakes area (Cortes *et al*, 1998), with levels of HCB in air 2-3 times higher in the summer than the winter (Monosmith and Hermanson, 1996). Similarly, levels of HCB in air in the Canadian Arctic vary seasonally, showing a bimodal seasonal distribution (Hargrave *et al*, 1997), with maxima in February-May and July-August, separated by minimum values in June. Similar results were obtained in Japan (Murayama *et al*, 2003). Contrasting reports exist that levels of HCB at Alert, in the Canadian Arctic, and in the Great Lakes, were higher in the winter than the summer (Hoff *et al*, 1992; Halsall *et al*, 1998), but these were almost certainly an artefact of the sampling process, since breakthrough of HCB had occurred in their samples in the summer months. In contrast, HCB atmospheric concentrations at a rural site in the UK were found not to exhibit the significant short-term temperature-dependent diurnal cycling observed for other POPs (Lee *et al*, 2000).

Data from the studies that show temperature dependence in air concentration can be used to calculate enthalpies of air/surface phase change (Δ H – the energy necessary to overcome a chemical's own attractive forces to convert Δ 1 mol from the dissolved or liquid phase to the gas phase) for HCB. Reported Δ H values ranged from 5 kJ/mol at Eagle Harbour to 13 kJ/mol at Sturgeon point in the Great Lakes (Cortes *et al*, 1998), 36.6 kJ/mol in Germany (Kaupp *et al*, 1996), and 1.9 and 17 kJ/mol in the UK (Lee *et al*, 2000). These comparatively low Δ H values suggest that HCB air concentrations are only weakly temperature dependent, with other processes such as long-range transport or changes in wind direction strongly affecting air concentrations.

4.2.1 Deposition Processes

Emissions to the atmosphere are returned to the land or sea by wet and dry deposition. Wet deposition (deposition *via* rain or snowfall) is the primary mechanism for transport of HCB from the atmosphere to aquatic and terrestrial systems (Eisenreich and Strachan, 1992). Transfer from the atmosphere to the earth's surface in the polar regions are complicated by the presence of a seasonally varying intermediate media, namely snowpack and ice. The snowpack plays an important role in atmosphere-surface exchange. During the winter, as snow accumulates on the surface as snowpack, it stores contaminants gained during its formation in addition to those delivered by particle dry deposition and gaseous exchange. The latter component may be negative (surface loss) or positive (surface gain).

4.2.2 Rain

Wet deposition of HCB is more efficient at depositing HCB than dry deposition (van Drooge *et al*, 2001). The washout of HCB from air by rain can be calculated from equilibrium partitioning, using a washout ratio, W:

$$W = \frac{RT}{H}$$

where R is the gas constant, T is the temperature (in K), and H is the Henry's Law constant. The washout ratio (concentration in rainwater/concentration in air) for HCB has been calculated to be 3.7×10^2 , with measured values of 1.5×10^3 observed (Eisenreich *et al*, 1981). There are few studies of HCB concentration in rainfall. The results from those that exist are shown in Annex 2.

As in air, levels of HCB in rain are higher near to sources, and vary depending on the back trajectory of the air mass. Levels of HCB were generally high in France, although still significantly higher in urban areas than in rural areas, which suggests a probable industrial emission route (Teil *et al*, 2004). Background levels of HCB in rain are approximately 15-30 pg/l. Carrera *et al* (2002) found in a study of deposition of HCB in remote high mountain lakes of Europe in 1996-98 that an order of magnitude more HCB was deposited in the Caledonian Mountains in Northern Norway than in the Alps or Pyrenees. This is evidence for preferential long-range transport distillation towards the polar regions. Higher deposition was measured at all sites during warmer periods, which is consistent with enhanced volatilisation at higher temperatures from source areas (Carrera *et al*, 2002).

4.2.3 Snow

The efficiency of scavenging HCB from the atmosphere differs for snow and rain. Snow is thought to be more effective at scavenging atmospheric particles and gases due to its high porosity and large specific surface area (Wania *et al*, 1998). Above 0°C, rain is a more efficient scavenger of HCB, but below 0°C, snow is increasingly efficient (Barrie *et al*, 1997). Since the scavenging efficiency of snow for HCB increases as the temperature decreases, the deposition of HCB in snow will therefore be greater at the poles. HCB is largely volatilised out of freshly fallen snow, with Villa *et al* (2003a) reporting losses of greater than 90% from snow after 65 days, over a period when temperatures remained below 0°C. Similar results were obtained by Donald *et al* (1999), with 84-88% volatilisation losses, and by Wania (1997), who predicted losses of up to 90%.

Concentrations of HCB in snow are low compared to those of other POPs (Gregor, 1989). HCB is fairly uniformly distributed in snow in the Arctic, and levels in the Arctic are similar to those at Lake Superior (see Annex 3). This is an indication of the ubiquity and uniformity of distribution of HCB in the global environment. Carrera *et al* (2000) found higher concentrations of HCB in snow on mountains in Northern Europe than in Southern Europe, providing further evidence of global distillation of HCB.

4.3 Water

Significant amounts of HCB can be found in water in rivers, lakes and seas (see Annex 4), and generally, river concentrations > estuary concentrations > lake concentrations > sea concentrations. In the aquatic environment, HCB may remain in solution, may undergo photolysis, may be adsorbed onto solid surfaces (sediments and biota), or may be

reversibly transferred into the atmosphere by volatilisation. For example, the major HCB removal processes from Lake Ontario in 1982 were volatilisation from water to air (80%) and sedimentation following adsorption onto suspended particulates (15%, Oliver and Charlton, 1984).

Levels of HCB in rivers in remote areas are low, with values of 0.5-20 pg/l reported in New Zealand (Hermann, 1987) and 3-14 pg/l reported in Northern Ontario rivers (McCrea et al, 1984). In contrast, very high concentrations of HCB in rivers have been reported in industrial areas of Europe, the US, and South America as a result of inputs of effluents from HCB production plants and other industries, and run-off from agricultural fields. Slightly elevated (140 pg/l) levels of HCB were found in effluent from an urban wastewater treatment plant in Columbia, US (Petty et al, 2004) compared to the nearby Missouri River (12 pg/l). Levels of HCB in European rivers exceeded 100 ng/l in the 1970s (Greve, 1986), and in the St. Clair River, US, near the Dow Chemical outfall, were as high as 87 ng/l in 1985 and 75 ng/l in 1986 (Oliver and Kaiser, 1986). Levels of HCB in rivers in South America (mainly Brazil and Argentina, and to a lesser extent Ecuador, Chile and Uruguay) range from 1-14160 ng/l, with an average of 418 ng/l (or 1384 ng/l if extreme values are included, UNEP, 2002d). The average is raised by Brazilian data, which has the largest data set (25/31), with the highest concentrations (6000-14160 ng/l; CETESB, 1997). A study in Ecuador reports concentrations ranging from 9 to 14 ng/l in surface waters at the Guayas Ecosystem (Resabala et al, 2002).

In freshwater rivers, HCB is found more frequently in solution than in suspended particles, but in estuaries, which have a higher particle burden, the reverse is true (Greve, 1986). Wodarg et al (2004) reported a log organic carbon/water coefficient for HCB in the Baltic Sea of 6.0 \pm 0.1. Quemerais et al (1994) reported that 23% of HCB in whole water samples collected from the St. Lawrence River was associated with the dissolved phase, while 77% was associated with the particle phase. Levels of HCB in estuaries also tend to be lower due to the increased sedimentation rate removing HCB from the water. Higher HCB concentrations are found in estuaries around the North Sea (up to 15000 pg/l) than in the Sea itself, and so clearly fluviatile transport plays a major role in the discharge of HCB into the North Sea (Ernst, 1986). In coastal waters, levels of HCB are higher in the vicinity of estuaries (Ernst, 1986) and contaminated harbours (Abassy et al, 2003). Studies have been carried out of the input of HCB into coastal waters, and these have established that riverine input or land-based sources are more dominant in the near shore environment, but atmospheric input is more important for the open ocean (GESAMP, 1985). The Gulf of Mexico was estimated to receive 145 kg/year HCB via suspended sediment particles of the Mississippi River (Rostad et al, 1999). In the North Sea, as distance from the coast increased. HCB concentrations decreased from hundreds of pg/l to 50 pg/l or less (Ernst. 1986).

Once a contaminant has been introduced into the marine environment, it can be dispersed by two groups of processes: advection and dilution. Advection transports contaminants from one place to another, while dilution reduces its concentration by mixing (Williams, 1979). Eventually, HCB is permanently deposited in the sea floor sediments, but only after cycling through the water, biota, sediments and ice, perhaps many times.

Levels of HCB in seawater are generally low, ranging from 700 pg/l in the German Bight in the North Sea, to 2 pg/l in the southern Atlantic Ocean (see Annex 4). HCB has been found to be one of the largest contributors to total organochlorines in seawater at high latitudes (Barrie et al, 1997), because it has a higher transport potential than other OCs. Levels of HCB in seawater in 1986-87 near the Canadian Archipelago were 22 pg/l (Hargrave et al, 1989), with lower values of 19 pg/l at Ice Island (Beaufort Sea, Hargrave et al, 1988). Levels were significantly lower (approx 9 pg/l) 175m below the surface than between 0-60m (approx 19 pg/l), possibly due to river input and exchange of the surface water with the North Atlantic and Bering Seas (Hargrave et al, 1988). Levels of HCB in seawater at Barrow Strait/Resolute Bay in 1992 in the Canadian Arctic averaged 15 pg/l (range 14-18 pg/l), and were relatively constant throughout the year (Hargrave et al, 1997). Similar values were found in 1993 in the Bering/Chukchi Seas (average 15 pg/l, range 12-17 pg/l) by Strachan et al (2001). Wodarg et al (2004) performed an extensive baseline survey of HCB concentrations in Baltic Sea water. Concentrations averaged 5 pg/l, and were very uniform throughout the Baltic Sea, with 95% confidence intervals for the 13 transect samples within ±10% of the mean (Wodarg et al, 2004). Sea water HCB concentrations

from a cruise in the Eastern Atlantic in 1998 range from 4.3-7.7 pg/l in the Northern Hemisphere to 2.2-2.4 pg/l in the Southern Hemisphere (Booij, personal communication), again suggesting that the global redistribution of HCB may be limited by interhemispheric mixing.

In the late 1980s, levels of HCB in Arctic seawater were in an apparent condition of supersaturation in relation to air concentrations, leading to a resulting flux out of the sea (Cotham and Bidleman, 1991). More recently, Booij and van Drooge (2001) studied levels of HCB in air, seawater, and at the sea-air boundary during autumn and winter at a coastal location in the Western Wadden Sea using SPMDs. HCB concentrations in the atmosphere were about eight times higher than the predicted equilibrium concentration, so were oversaturated with respect to sea concentrations. Over the period of decreasing temperature from October 1996 to January 1997, HCB air concentrations decreased by a factor of 10, and water concentrations increased by a factor of two. This suggests that there was a net movement of HCB into the sea from the air in the winter. There was no difference in HCB concentration between the sea-surface micro-layer (top 5 mm or so) and the water column (3m depth), suggesting that HCB in the ocean surface is well mixed. Although the concentrations of HCB in seawater are low, the volume of the oceans is very large, and therefore oceans may be important sinks for HCB. Transport *via* ocean currents may thus be a significant transport mechanism for HCB between regions.

Several studies have reported HCB contamination in lakes. Lakes fall into two categories: those that have been directly contaminated by HCB emissions, and those that have received HCB as a result of long-range transport. In the former category, concentrations can be as high as in contaminated rivers, with concentrations of up to 100 ng/l reported in lakes in Egypt and Zimbabwe. In the latter category, concentrations are low, with concentrations ranging from <10 pg/l in remote mountain lakes (Vilanova *et al*, 2001) to 80 pg/l in Arctic lakes (Cotham and Bidleman, 1991). HCB concentrations of 22 pg/l have been reported in snow meltwater that feeds Arctic lakes (Gregor and Gummer, 1989). HCB levels in European remote mountain lakes exhibited a uniform geographic distribution, in contrast to currently used pesticides, which differed between the sites (Vilanova *et al*, 2001).

4.4 Sediments

The adsorption of HCB onto particulate matter and sediment is an important mechanism for its removal from the water column. Consequently, the sediment component of aquatic ecosystems can be a significant sink for HCB. Chemical or biological degradation is not considered to be important for the removal of HCB from water or sediments (Mansour et al. 1986; Mill and Haag, 1986; Oliver and Carey, 1986). Suspended particles entering slow moving waters, such as large water bodies and estuaries, settle out, and their associated burden is added to the existing sediment load. Strandberg et al (1998a) measured settling fluxes for HCB on particulate matter in the Baltic Sea, and from this estimated a total annual sedimentation of HCB in the Baltic Sea of 840 kg, with rates approximately three times higher in the Bothnia Sea than Bothnia Bay. Vertical fluxes of particle-bound HCB in the Mediterranean Sea were analysed in 1981 by Fowler et al (1986). HCB concentrations in suspended particles ranged from non-detectable to 7.3 ng/g dw. The vertical flux of HCB to a depth of 100m averaged 59 pg/cm²/year, whereas the flux to sediments at 250m averaged 7.3 pg/cm²/year (Fowler et al, 1986). This indicates that as much as 87% of the particle-associated HCB is consumed, dissolved or degraded before burial into sediments. A residence time of between 1.5 and 135 years was estimated for HCB in the Mediterranean coastal water column (Fowler et al, 1986).

Once in the sediments, HCB tends to accumulate and become trapped by overlying sediments (Oliver and Nicol, 1982). Although HCB is not readily leached from sediments, slow desorption does occur and may be an important and continuous source of HCB back into other environmental compartments, even if inputs to the system cease (Oliver *et al*, 1989). It has been shown that mineralogical particles have a low absorption capacity and a low retention capability for HCB in water (Wilken and Wirth, 1986), whereas organic particles have a much higher absorption capacity for HCB, and a low tendency to release HCB back into the water column. It has, however, been shown that HCB can be desorbed back into the water when the sediment is resuspended artificially in the laboratory (Booij *et al*, 2003). Desorption from sediments has been described by a three compartment model, consisting of a labile desorption compartment from which HCB can be readily and

reversibly desorbed, and two entrapped, or 'irreversible' compartments, where desorption is hindered by organic matter (Kan *et al*, 1998; Kan *et al*, 2001). Historically contaminated sediments will have completed the rapid desorption phase, and any further desorption will therefore be 'slow'. Desorption of HCB in sediment from the two 'irreversible' compartments have been observed to have rate constants of 0.31 per day (a half-life of days) and 0.0021 per day (a half-life of years, Kan *et al*, 2001). The fractional mass of HCB in the first irreversible compartment is reported to be negligible (Kan *et al*, 2001), and therefore desorption of HCB from sediments can be considered to have a half-life of years. Cornelissen *et al* (1997) observed rate constants ranging from 0.0033-0.0054 per hour for the slow desorbing fraction, which made up greater than 90% of the mass of HCB in contaminated sediment from Delfzijl, The Netherlands. Ten Hulscher *et al* (2004) measured rate constants of very slow desorption of 0.00016-0.00019 h⁻¹ at 10°C and 0.00023-0.00027 h⁻¹ at 20°C for contaminated sediment from Lake Ketelmeer, The Netherlands. The activation energy of the slow desorption process was calculated to be 31 kJ mol⁻¹ (Ten Hulscher *et al*, 2004).

Studies have reported HCB concentrations in sediments, from riverine, estuarine, lacustrine and marine environments (see Annex 5). Levels of HCB in sediment in areas remote from sources are low, with values of <100 pg/g reported from the Persian Gulf region (Al-Majed *et al*, 2000), <130 pg/g dw and <20 pg/g dw from Pacific islands of Vanuatu and Tonga (Harrison *et al*, 1996), and from <10–8240 pg/g dw in Fiji (Morrison *et al*, 1996). HCB in these areas would have been deposited following long-range transport. Levels of HCB in sediments from lakes in a North-South transect through Canada were significantly correlated with latitude when expressed on an organic matter basis, but not on a dry weight basis (Muir *et al*, 1995a). This is further evidence for long-range transport of HCB and cold condensation in polar regions.

Generally, HCB concentrations in source regions of the world average about 1 ng/g dw, with some 'hot spots' found close to sources (see Annex 5). In the Black Sea, levels of HCB in sediment are generally low (<0.2 ng/g dw), but with high values up to 23 ng/g dw found close to the River Danube in Romania (Fillmann *et al*, 2002). In the Caspian Sea, higher levels of HCB (up to 600 pg/g dw) were observed in the Azerbaijan sector than in Russian, Iranian or Kazakstan sectors, which had concentrations <100 pg/g dw (de Mora and Sheikholeslami, 2002).

HCB is widely distributed in sediments in the Western Mediterranean, at levels below 1 ng/g in the coastal shelf (Prats *et al*, 1992; Tolosa *et al*, 1995). Hot spots have been reported at the Gulf of Fos, the Rhone and the Ebro Deltas (30-39 and 19 ng/g dw respectively). HCB residues in sediments in the River Nile have been reported in the range of 3.8-4.5 ng/g dw (Yamashita *et al* 2000), with higher levels ranging from 5-60 ng/g dw in coastal bays (Abd-Allah and Abbas, 1994). HCB was found in shallow sediments of the Venice Lagoon (Italy) at concentrations ranging from 0.85-1.11 ng/g dw (Bernstein *et al*, 2002) and in river sediments at levels ranging from <0.1-4.8 ng/g dw. In the early 1990s, concentrations of HCB at Lake Baikal in the Russian Federation ranged from 5-160 pg/g dw in the lake sediments (Iwata *et al*, 1995). A recent study in the Philippines (Lee *et al*, 1997a) reported HCB levels in river sediments of 0.6-4.5 ng/g (mean 2.8 ng/g).

Some very high HCB sediment concentrations have been reported in industrial areas of Europe, the US, Asia and South America. Very high levels of HCB were detected in sediment and soil in the Ya-Er Lake area in China (Wu *et al*, 1997), where from 1962 to 1987 a factory that primarily produced HCB discharged large volumes of contaminated wastewater into this lake. High levels of HCB were found in sediment and clams collected in the Ca Long estuary in Vietnam, a densely populated rice producing area where HCH and lindane are still being used extensively (Nhan *et al*, 1999). Levels at this site were up to 150 times higher than in other coastal areas.

High levels of HCB were found in sediment (mean of 871 ng/g) offshore from the Malabar outfall in Sydney Australia, which contains a large proportion of industrial waste (Mortimer and Connell, 1995). Lee and Fang (1997) found that HCB concentrations were an order of magnitude higher in marine sediments near industrial and urban areas than in remote areas from Taiwan in 1995. Levels of HCB in sediments in South America range from 0.1-22 µg/kg dw (with an extreme value of 22200 µg/kg dw), with an average of 6 µg/kg dw (3701

µg/kg dw if high values are included, UNEP, 2002d). The 'hot spots' are principally from cities in Brazil (Del Grande *et al*, 2003).

The Great Lakes region is historically considered to be the dominant source region for HCB in North America. Spatial studies of HCB in Lake Erie sediments showed that the highest concentration was near the outflow of the Detroit River in both 1971 (60 ng/g dw) and 1997 (12 ng/g, Marvin *et al*, 2004). The majority of HCB entering Lake Erie has been attributed to waterborne inputs (Cohen *et al*, 1985). In The Netherlands, large amounts of HCB were drained in the period 1969-1986 into the Sea Harbour Channel from Delfzijl, due to industrial activities near the channel. This resulted in a relatively high HCB content in the channel sediment (up to 6000 ng/g). In 1994, a large dredging operation was carried out to clean-up this site, resulting in a 97% reduction of HCB content. The dredged material was disposed in an erosion area of the Ems-Dollard estuary, where it is being diluted with suspended matter and transported to other areas (Eggens and Bakker, 2001). Booij *et al* (2003) measured HCB in sediment around a wastewater discharge area in a harbour in the Ems Estuary, The Netherlands. Concentrations were up to six times higher in the immediate vicinity of the outfall than at a reference site, but dropped back to background levels 200 metres out into the estuary.

4.5 Soil

Several studies have reported soil HCB concentrations, both in contaminated industrial areas and remote global background sites (see Annex 6). Soils are natural sinks for persistent and lipophilic compounds such as HCB, which adsorb onto the organic carbon and remain relatively immobile in this reservoir (Mackay, 2001). The relationship between soil and air concentrations under equilibrium conditions is described by K_{SA} , the soil/air partition coefficient. Reported log K_{SA} values for HCB range from 7.27 (Meijer *et al*, 2003b) to 4.98 (Hippelein and McLachlan, 1998) to 5.68 and 6.35 (Meijer *et al*, 2003b). Thus, although the global volume of soil is considerably less than the volume of air, at equilibrium, soil will contain a much greater mass of HCB than air.

Soil is a typical 'long-memory' accumulating matrix, and therefore HCB inputs received in the past will persist with very little clearance and long half-lives. The concentrations in soil tend to reflect the baseline contamination of a region. Soils receive inputs of environmental pollutants via different pathways, including direct pesticide application, atmospheric deposition, application of sewage sludge or compost, spills, erosion from nearby contaminated areas and contaminated water irrigation. Therefore, urban areas exhibit higher concentrations than rural, at least for HCB released by industrial activities alone, but obviously higher levels of pesticide-derived HCB are expected in soils treated historically with these substances. An HCB 'hot spot' was reported for Canoas in Brazil, with soil concentrations of 6480 ng/g dw reported (CETESB, 1997). This high value is associated with its proximity to an organochlorine waste landfill site. Very high soil, sediment, and water HCB concentrations were observed at Bitterfeld, Germany, an industrial area with numerous unsealed chemical waste dumps, with soil concentrations averaging 3276 ng/g dw (Vrana et al, 2001). Very high soil HCB concentrations averaging 638 ng/g dw were reported at Lake Päijänne, Finland, around a lake contaminated by discharge from industry (Rantalainen et al, 1998). Concentrations of HCB in soil were significantly higher at one site near an OC producing factory (337 ng/g) than at other Romanian locations (0.3-1.9 ng/g, Covaci et al, 2001a). The reported reference value for HCB in soils is 2.5 ng/g dw, and this is exceeded significantly at these sites. (Manz et al, 2001).

Levels of HCB reported from remote sites are much lower, but the presence of HCB in these locations indicates how mobile it is in the environment. Concentrations of soil on mountains on Tenerife Island averaged >0.5 ng/g dw (Ribes *et al*, 2002), and in the Pyrenees averaged >1 ng/g dw. Buckland *et al* (1998) summarised the results of a detailed New Zealand study on ambient concentrations of HCB in soils. HCB was found commonly, on average at > 0.2 ng/g dw in urban, forest, agricultural soils, with urban soils containing maximum concentrations of 1.22 ng/g. Similar HCB soil concentrations averaging > 0.2 ng/g dw were reported in Australia (Cavanagh *et al*, 1999). Meijer *et al* (2003d) studied HCB concentrations in background surface (0-5 cm) soils collected in 1998 from 191 locations around the world. The global mean background soil HCB concentration was 0.68 ng/g dw. The lowest (0.010 ng/g dw) and highest (5.20 and 4.83 ng/g dw) concentrations were found in samples from Bear Island (Norway), south Norway and Russia, respectively.

HCB concentrations correlated significantly with soil organic matter (SOM) content. The highest concentrations were in the Northern Hemisphere in general and Europe in particular, between the latitudes 55° and 70°N. This corresponds with the location of the soils with the highest SOM content, associated with forests, peat bogs and grassland systems, and is also situated north of the areas where the highest global HCB emissions are likely to have occurred. This is indicative of the strong influence of SOM on HCB distribution, and again suggests that the HCB has been subject to the 'grasshopper effect', with soils with high organic matter (OM) content and lower temperatures providing important global sinks. This relationship suggests that HCB has approached air-soil equilibrium with both low and high OM soil, with an appreciable loss from low OM soils occurring, and significant retention in high OM soils (Gouin *et al*, 2004). The global burden of HCB in background soils was calculated to be 1020 t, of which 490 t was in the band 60-90°N, 410 t was in the band 30-60°N, and only 120 t was in the band 90°S – 30°N (Meijer *et al*, 2003d).

Ribes *et al* (2002) found that concentrations of HCB in mountain soils from Tenerife were significantly correlated with the total organic carbon content of the soil, and inversely correlated with atmospheric temperature, giving evidence of cold condensation. The distribution of HCB in the mountain soils suggests steady state/equilibrium conditions for HCB. Enthalpy of phase change (Δ H) for HCB was calculated as 157 kJ/mol, which is higher than most reported values. Meijer *et al* (2003c) found K_{SA} for HCB to be strongly temperature dependent, with Δ H values of 85.6 and 77.1 for two different soils. This compares with a Δ H value measured using K_{OA} of 55.7 (Shoeib and Harner, 2002). These relatively high Δ H values suggest that HCB readily undergoes air/soil exchange. Meijer *et al* (2003b) measured HCB air concentrations in an agricultural area of Canada at 3 cm above the soil and at 150 cm above the soil and found similar values at both heights (64 pg/m³ vs 58 pg/m³). They concluded that for HCB, the ambient air was at or close to equilibrium with the soil.

In soil, volatilisation is the major removal process at the surface (Kilzer *et al*, 1979; Griffin and Chou, 1981; Schwarzenbach *et al*, 1983; Nash and Gish, 1989), while slow aerobic (half-life of 2.7-5.7 years) and anaerobic biodegradation (half-life of 10.6-22.9 years) are the major removal processes at lower depths (Beck and Hansen, 1974; Howard, 1991). Volatilisation and degradation of HCB will be more rapid in the tropics than in the temperate regions (Wania and Mackay, 1995). HCB has been reported to volatilise from soil at a very slow rate (Sotiriou *et al*, 1994; Wilson and Meharg, 2003), with Wilson and Meharg (2003) reporting that less than 1% volatilisation occurred over a five-week experiment. However, in their experiment, they did not specifically sample surface soil layers, which are likely to have a higher volatilisation rate. Their results give a volatilisation half-life for the whole soil of approximately five years. In addition to the volatilisation of HCB from soil, another important aspect controlling its fate is its mobility in soil. Due to its relatively low water solubility and its high affinity for soil organic matter, leaching of HCB from soil by water is not believed to be a significant process.

4.6 Vegetation

There have been a limited number of studies that report HCB concentrations in vegetation (see Annex 7). Uptake of HCB into vegetation occurs through both gas phase deposition to aerial plant surfaces, and through uptake by roots from the soil, with little or no translocation occurring (Bacci and Gaggi, 1986; Schroll and Scheunert, 1992; Schroll *et al*, 1994). McLachlan and Horstmann (1998) predict that for semi-volatile compounds with 7 < log K_{OA} < 11 and log K_{AW} > -6 there is a forest filter effect whereby forests filter airborne POPs and transfer them to soil. HCB fits into this range of properties at temperatures below 20°C (see Table 2). Plants have a reasonably low bioconcentration factor (BCF) for HCB in comparison with other POPs, with reported values for BCFm (mass/mass, leaf/air BCF in ng/g dry leaf/ng/g of air) ranging from 1300-1900 (Bacci *et al*, 1990; Calamari *et al*, 1991) and values for log BCF (volume/volume, leaf/air BCF in ng/l wet leaf/ ng/l of air) ranging from 5.62-6.92 (Morosini *et al*, 1993; Horstmann and McLachlan, 1998).

In soils that have received high concentrations of HCB from pesticide spraying or application of contaminated sewage sludge, root vegetables such as carrots can accumulate high concentrations of HCB (Wang and Jones, 1994b). Leafy parts of plants can intercept HCB that is volatilising from underlying contaminated soil and therefore also

accumulate high concentrations of HCB. Thus, vegetation and vegetables grown on contaminated soil are a source of HCB in terrestrial food chains. Wilson and Meharg (2003) reported plant/soil BCF values (mass/mass, leaf/soil BCF) ranging from 0.12-0.33 μ g/g wet leaf/ μ g/g of dry soil for grass grown on contaminated soil.

Away from contaminated areas, deposition from the bulk atmosphere is the dominant pathway for plants, and therefore concentrations in these plants are reflective of the atmospheric concentration of HCB in an area. This has resulted in a number of studies that use vegetation as a passive sampler to monitor remote areas (Calamari et al, 1991; Jensen et al, 1992). Bacci et al (1986) measured HCB concentrations of 0.30-2.2 ng/g dw in lichen and moss samples collected from Port Lockroy, Galindez Island and Rothera Point, Antarctica. Weiss (2001) reported levels of HCB ranging from 0.5-0.9 ng/g dw in Norway Spruce needles from a remote region of Slovenia. HCB concentrations in pine needles analysed from the island of Tenerife in 1998 ranged from <0.01 to 0.59 ng/g dw (Villa et al, 2003b). The values from Tenerife are generally lower if compared with literature data of Europe (Calamari et al, 1994; Simonich and Hites, 1995), but an order of magnitude higher than levels found in mango leaves in Africa (Tremolada et al, 1993). There were no significant differences found in HCB concentration between sites at different altitudes on the island, whereas significant differences did occur for DDTs and HCHs. This suggests that the much more volatile HCB is at equilibrium over the entire island. In contrast, Davidson et al (2003, 2004) found that the concentrations of HCB in pine and spruce needles in mountains of western Canada were significantly correlated with temperature and altitude. This suggests that cold condensation is occurring in elevated area and is not exclusive to remote polar regions. They calculated an enthalpy of phase change (ΔH) value for HCB of 46 kJ/mol (Davidson et al, 2003).

The global occurrence of HCB in plant biomass was investigated by Calamari et al (1991). Samples from Africa were generally below detection limits (Bacci et al, 1988; Calamari et al, 1991). It was observed that polar areas had higher HCB concentrations than tropical areas, due to the volatility of HCB and its consequent movement towards the poles, with condensation in the colder regions. Their data indicated that the observed concentrations of HCB were the result of long-term distribution, regulated by global processes and physicochemical properties more than by direct contamination. In spatial studies using vegetation as a passive sampler, HCB has often been found to have a uniform distribution at the national (Sinkkonen et al, 1995a; Herrmann and Baumgartner, 1987) and regional levels (Jensen et al, 1992; Holoubek et al, 2000). Jensen et al (1992) found that in 1986, with a few exceptions, the concentrations of HCB in pine needles in a North/South transect through Europe were very similar. A similar study was carried out in 1989 by Strachan et al (1994), and they too found that HCB was uniformly distributed throughout the sample area. with the exception of higher levels measured in central Germany. Hellström et al (2004) also found similar spatial trends in surveys in 1989 and 1990, with concentrations generally ranging from 0.5-4 ng/g dw across Europe, but with elevated levels of up to 10 ng/g dw in 6 of the 72 sites (in Estonia and Germany). Ockenden et al (1998) looked at spatial trends of HCB along a latitudinal transect in Norway in 1994 in two species of plants. Concentrations averaged 1150 pg/g dw in pine needles (range 680-2100 pg/g dw) and 3160 pg/g dw in lichens (range 1600-4800 pg/g dw). There was no relationship between HCB concentration and latitude or temperature. In contrast, Simonich and Hites (1995) have shown that a correlation exists between latitude and concentrations of HCB in tree bark samples. Howe et al (2004) also found that lipid normalised HCB concentrations in spruce needles in Alaska decreased with latitude, and with distance away from the coast.

Vegetation has been also used to produce emission maps around local point sources. Pine needles from the vicinity of a metal recycling facility in Finland showed elevated levels of HCB (Sinkkonen *et al*, 1995a) that were nearly an order of magnitude higher than the regional average (Sinkkonen *et al*, 1995a). Elevated levels were also found near a pulp and paper mill that carried out waste combustion (Sinkkonen *et al*, 1997). High levels of HCB were found in pine needles in the more industrialised East of China than other parts (Xu *et al*, 2004). Weissflog *et al* (1999) observed that levels of HCB in pine needles in former East Germany increased between 1992 and 1993 as a result of changes in emissions from metal plants and domestic stoves.

4.7 Biota

HCB is persistent in the environment and, because of its lipid solubility, it bioaccumulates in the lipid rich tissues of organisms (e.g. Gabrielsen *et al*, 1995). Accumulation of HCB in vegetation results in the incorporation of HCB into terrestrial food chains. Transfer within the food web leads to biomagnification: the successive increase in concentration of a chemical with increasing trophic levels. Bioconcentration factors (BCFs) of 3000 to >35000 have been reported, along with evidence for biomagnification along food chains (IPCS, 1997). Significant bioaccumulation of HCB in fish, marine mammals, birds, and other animals has been observed. In these species, HCB accumulates significantly in fatty tissues, including fat deposits and the liver, with virtually no biodegradation by the exposed organism. The low solubility of HCB in water and the ease of uptake by organisms result in high BCFs in aquatic organisms. BCFs for a range of aquatic organisms are shown in Annex 8. On a lipid weight basis, HCB levels in freshwater fish are generally higher than levels in terrestrial herbivores and are similar to or higher than levels in mammalian carnivores.

The bioconcentration of HCB in the aquatic environment is the result of both direct uptake from water, and from food chain transfers. For different species, the contribution of these two processes varies depending on how high up in the food chain they are. In small organisms such as phytoplankton, direct absorption of dissolved HCB through the 'skin' is a major pathway of uptake because of their high surface area to volume ratio (Chuchiolo et al, 2004). However, the primary route of initial entry into the aquatic food chain is through active uptake of HCB-contaminated particulate matter by zooplankton and other filterfeeders. At higher trophic levels, dietary uptake is progressively more important than direct absorption. It has been predicted that POPs with log K_{OW} = 5-7 will be subject to biomagnification (uptake through food consumption) rather than bioconcentration (uptake from water) in water-breathing animals (Mackay and Fraser, 2000). HCB is in this range of K_{OW} and experimental evidence does show that HCB is biomagnified in Antarctic food chains (Goerke et al, 2004) and high mountain lake food chains (Catalan et al, 2004). At the top levels of the aquatic food web are fish-eating species, such as humans, seabirds, seals and otters. Hop et al (2002) investigated the Barents Sea food chain and found that HCB concentrations decreased in the order glaucous gull > kittiwake and harp seal > ringed seal and guillemot > fish and spider crab > zooplankton and ice-amphipods. Biomagnification factors were orders of magnitude higher for homeotherms (seals and birds) than for poikilotherms (zooplankton, ice-fauna and fish).

4.7.1 Plankton and Shellfish

Plankton, shellfish and other invertebrates accumulate HCB from water and particles, and therefore are important sources of HCB in aquatic food chains. Shellfish make an important contribution to the diet of some fishing communities, and may therefore contribute significantly to their total daily intake. There have been studies of HCB concentrations in zooplankton and shellfish (see Annexes 9 and 10). The position of these invertebrates at the bottom of the food chain, coupled with their limited capacity to degrade HCB, means that concentrations in them closely reflect water concentrations. Thus, studies have been carried out using them to map the spatial distribution of contaminants on national and regional levels (see Annex 10). Levels of HCB in amphipods collected in seven lakes spanning a 1300m elevation gradient in Alberta, Canada were positively correlated with altitude and negatively correlated with temperature, indicating that distillation was taking place (Blais et al, 2003). This pattern was also observed in other POPs that have vapour pressure > 0.03 Pa at 20°C, but not in less volatile POPs. Levels of HCB in krill were found to be lower in the Antarctic than in the Arctic (Corsolini et al, 2001). HCB levels in polychaete worms from the English Channel and the German Bight had similar concentrations, illustrating the homogeneous input of HCB into the sea (Goerke and Weber, 1998). Data collected from the US National Oceanic and Atmospheric Administration's (NOAA) Mussel Watch Program show that HCB concentrations in mussels from the Great Lakes were more than five times higher than in mussels along marine coasts of the US. Concentrations in mussels from Alaska, however, were no different from concentrations on the Pacific coast of the US (Mearns et al, 2002). Cleeman et al (2000a) showed that HCB concentrations were higher in mussels from East Greenland than in those from West Greenland. Geographical distribution of HCB levels in mussels in South-East Asia were reported by Monirith et al (2003) following a large scale survey covering several countries. Concentrations were generally uniform in this region (0.01-0.1 ng/g ww),

with relatively high levels of up to 13 ng/g ww found in samples collected near industrialised cities such as Jiao Zhou Wan and Qing Dao City in China, Bombay in India and Tokyo Bay in Japan.

In a survey of mangrove oysters from along the Pacific Coast of Mexico in 1996, of 22 organochlorine compounds detected, HCB was the pesticide found most frequently (Páez-Osuna *et al*, 2002). High HCB concentrations were found in oysters from those lagoons that are bordered by extensive agricultural lands (911 ng/g and 183 ng/g), possibly indicating that HCB use is still occurring in these agricultural areas. Values were less than 100 ng/g at all other sites, with the lowest HCB concentrations being measured in areas with limited agricultural activities (1.1 and 2.0 ng/g, Páez-Osuna *et al*, 2002). High levels of HCB were measured by Connor *et al* (2001) in mussels in 1994 in the Mersey Estuary in the UK. This area is close to a number of industrial sources of HCB, in particular the UK chlor-alkali industry.

4.7.2 Fish

Fish accumulate chemical substances either directly from the surrounding environment or from their diet, with the largest proportion of HCB intake coming from the diet. Bioaccumulation is affected by factors such as concentrations in prev and food chain length, as well as traits of individual fish, such as growth rate and lipid content. Lipid concentration plays a pivotal role in the bioaccumulation of HCB, with a strong relationship observed between HCB concentration and lipid content. Thus, fatty fish species accumulate more than lean fish species. HCB accumulates in tissues with high lipid content (Niemi, 1983), such as the liver, and therefore this organ is often analysed to determine the HCB content of fish (see Annex 12). Contaminated fish are the primary source of HCB to most humans and aquatic wildlife. Consequently there have been a large number of studies of levels of HCB in fish (see Annex 11). Average HCB concentrations in fish caught around several different countries are as follows: the US 5.8 ng/g ww (Kuehl and Butterworth, 1994), Australia 4.2 ng/g ww (Kannan et al, 1995b), Cambodia 0.09 ng/g ww (Monirith et al, 1999), India 0.07 ng/g ww, Thailand 0.24 ng/g ww, Vietnam 0.05 ng/g ww, Indonesia 0.05 ng/g ww, and Papua New Guinea 0.03 ng/g ww (Kannan et al, 1995b). Generally, fish show higher concentrations in regions with previously high emissions of HCB.

Fish can occupy different positions in the food chain, and therefore the concentrations of HCB can vary greatly between fish species, for example between grazers and predators at the top of long food chains. Bioaccumulation is also lower in 'fast-growing' fish compared to 'slow-growing' fish. Consequently the use of different fish species to determine spatial and temporal trends is not recommended due to the high variability between species. Useful information, however, can be obtained using single species with broad geographical distributions. Studies have shown that HCB concentration differences occur between fish from different regions. For example, levels of HCB in silverfish in the Antarctic are lower than in the Arctic (Corsolini et al, 2001), and levels of HCB in fish from the South Atlantic are lower than those in the North Atlantic and North Pacific (Looser et al, 2000). Other authors have reported similar HCB concentrations in North Sea and Antarctic fish (Weber and Goerke, 1996). Studies have reported HCB concentration differences over relatively small spatial ranges. Levels of HCB in polar cod in Greenland have been shown to be significantly higher on the East Coast than on the West Coast (Cleemann et al, 2000a), due to the fact that these regions receive air masses from different parts of North America. Muir et al (1990b) showed that HCB occurred at higher concentrations in burbot livers at high latitude sites in Canada, which suggests that cold condensation is occurring. Voorspoels et al (2004) found that levels of HCB in fish and shellfish in the Belgian North Sea decreased with distance out to sea away from Antwerp, pointing to a higher degree of exposure further upstream.

Of the many species of fish caught for human consumption and oil extraction, cod liver and the oil extracted from it, is probably most highly affected by accumulation of HCB. The concentration of HCB was determined in cod-liver oil originating from the Icelandic North Atlantic and the eastern North Atlantic basin in the 1980s (Falandysz *et al*, 1994). Concentrations in the North Atlantic (110 ng/g lipid) were similar to those from the North Sea (130 ng/g lipid) but HCB concentrations were significantly higher in the Baltic. (Falandysz *et al*, 1994). The concentration of HCB in livers of fish from the North Sea were also closely comparable with those found in fish near the coast of southwest Greenland and in the North Atlantic Sea (Ernst, 1986), whereas HCB levels in fish livers from Tenerife

were an order of magnitude lower. Levels of HCB in fish varied in different regions of the Baltic Sea, with fish from the southern part having the highest concentrations (280 ng/g lipid), which were almost double that found in fish from the western part (160 ng/g lipid, Falandysz *et al*, 1994).

Around the Swedish coast, levels of HCB in herring were highest around the Stockholm archipelago (30 ng/g lipid), with lower levels in herring from Bothnian Bay (20 ng/g lipid), and lowest levels of all (about 12 ng/g lipid) on the Swedish west coat, outside the Baltic (Bernes, 1998). Even within a much smaller area, the Gulf of Gdansk in the southern part of the Baltic Sea, there was variability in HCB concentrations in fish. Stickleback sampled from a site impacted by industry in the Gulf of Gdansk had elevated concentrations of HCB (40 ng/g lipid) compared with three other sites in the Gulf where concentrations ranged from 18-28 ng/g lipid (Falandysz *et al*, 1997). Herring and pike from the same site also contained elevated concentrations of 82 and 270 ng/g lipid, respectively, while they were between 18 and 33 ng/g lipid for the other sites (Strandberg *et al*, 1998b). Levels of HCB should be consistent throughout the Baltic Sea if aerial deposition is the only source. Clearly there are other routes by which HCB continues to enter the Baltic Sea.

Fish and invertebrate samples collected from deep-sea areas have been used to determine how well mixed HCB is between surface waters and deeper waters. Looser et al (2000) found that HCB concentrations were higher in deep-water fish than surface fish in the North Atlantic, the South Atlantic and the North Pacific, and suggested that this was caused by higher HCB pollution from the 1970s and 1980s having reached and contaminated the deep-sea environment. In contrast, Lee et al (1997b) found similar levels of HCB in coastal water and deep-sea organisms from the West Coast of Japan, and suggested that this implied that a continuous input of HCB was occurring in these waters. De Brito et al (2002c) found levels of HCB were higher in surface-water fish than deep-sea fish from off Tohoku, Northeast Japan. These observations suggest that concentrations of HCB in the water column decrease with depth in this region. Concentrations were also lower in deep-sea fish collected from the North Pacific near Japan than those collected in Japanese coastal waters (Takahashi et al, 2000). Migrant fishes that come up to the surface had higher HCB levels than those that remained in deep waters (Takahashi et al, 2000). HCB was only a minor contaminant in deep-sea fish from off the coast of Greenland (Berg et al, 1997) and in a Norwegian Fjord (Berg et al, 1998). Deep-sea organisms generally show no consistent trend between HCB content and prey-predator relationships (Takahashi et al, 1998; Berg et al, 1998).

4.7.3 Reptiles and Amphibians

There have been a few studies that reported concentrations in reptiles and amphibians. The results of these are shown in Annex 13. These have shown that HCB bioaccumulates in these animals, with highest levels located in the liver and eggs. However, these are not an important food item for human consumption, and levels detected are not likely to cause adverse effects to the animals themselves.

4.7.4 Aquatic Birds

A number of studies have investigated levels of HCB in birds (see Annex 14). There are a host of different water birds and birds of prey that consume fish as the main constituent of their diets. As a consequence, many of these species become exposed to contaminants accumulated in their prey. Removal of these pollutants from their tissues relies on metabolic degradation of compounds and excretion through urine and faeces. Removal from avian tissues can be very slow, often slower than the rate of uptake, leading to a gradual increase in tissue residues of toxic compounds through life. Therefore, older animals can have very high concentrations of these substances in their organs and tissues. Birds may remove HCB from their body when they lay eggs, and these can contain high levels of HCB (see Annex 15).

When an aquatic food chain involves piscivorous birds, final biomagnification turns out to be very large, and therefore birds that feed from the sea tend to have higher HCB concentrations than those that feed on land (Hoshi *et al*, 1998). Top avian predators of aquatic food chains, including raptors such as the osprey and bald eagle, prey on fish that are also predators, such as trout and salmon, whereas smaller fish-eating wildlife (such as kingfishers) tend to feed on the smaller forage fish. Birds that feed higher up the food chain have higher levels of HCB in their eggs than birds that feed lower down (Becker *et al*,

2001). Buckman *et al* (2004) looked at HCB levels in seven species of Arctic seabird. Concentrations varied between seabird species with the highest concentrations in the seabirds at the higher trophic levels. Concentrations were greater in fat than liver for all seabird species.

Predatory birds such as cormorants, eagles and guillemots provide a useful means of monitoring environmental contamination by organochlorine compounds. In Canada, the double-crested cormorant, a predator that eats fish, is used as a national indicator of persistent organochlorine levels because of its broad distribution across southern Canada, especially in areas of concentrated human activity (Yamashota *et al*, 1993). Fish-eating birds such as herring gulls (Pekarik and Weseloh, 1998), ospreys (Elliot *et al*, 2000), bald eagles (Elliot *et al*, 1996), and Caspian and common terns (Yamashota *et al*, 1993) are top predators in the Great Lakes ecosystem and these birds have been used to monitor contamination of HCB in the Great Lake region. Guillemot eggs have been used in the Swedish Contaminant Monitoring system because they provide measure of toxic pollutant levels in the Baltic Sea as a whole (Bignert *et al*, 1998; 2004). Guillemots obtain their food from numerous different populations of herring and other fish and the levels of contaminants in the eggs therefore provide a useful indication of those occurring in the Baltic fish populations. Glaucous gulls and kittiwakes have also been used for monitoring pollutants in Scandinavia (Savinova *et al*, 1995).

Comparisons can be made between bird populations both regionally and from different parts of the world. Levels of HCB in cormorants in the Aleutian Islands increase from East to West, indicating that long-range transport from Asia is probably the source of HCB to this area (Rocque and Winker, 2004). Further north, levels of HCB in common murre eggs are significantly higher in the Gulf of Alaska than in the Berring Strait (Pol *et al*, 2004). Braune (1993, 1994) found significantly higher levels of HCB in thick-billed murre eggs from low Arctic colonies than high Arctic colonies. Spatial trends in migratory birds are more complex, since their levels of HCB also reflect their overwintering grounds (Muir *et al*, 1999). Levels of HCB in eider ducks, for example, from the low and high Arctic are higher than those from the western Arctic, because the former overwinter in the 'contaminated' St. Lawrence Estuary, whereas the latter overwinter in less contaminated northern waters (Muir *et al*, 1999).

Levels of HCB in albatrosses in the Southern Hemisphere are an order of magnitude lower than levels in the Northern Hemisphere (Guruge et al, 2001). Donnewald et al (1979) found HCB concentrations in subcutaneous fat of penguins sampled at the Antarctic Peninsula ranging from 87-600 ng/g fat. Luke et al (1989) analysed eggs from 15 species of seabirds at Davis and Casev stations (1981-83) on the coast of Eastern Antarctica, and from Macquarie Island (1978-83), Levels of HCB were similar in all penguin eggs (10-20 ng/g fresh mass). Levels in Canadian Arctic seabirds were lower than European Arctic seabirds (Borgå et al, 2001). Levels of HCB in guillemots in East Greenland, are similar to levels in Iceland, the Barents Sea and the Canadian Arctic, but levels are lower in West Greenland (Vorkamp et al, 2003). An average of 470 ng/g lipid HCB has recently been reported for cormorant tissues in the Baltic Sea (Falandysz et al, 2000a). This is significantly lower than the residues found in white-tailed sea eagles, for which a maximum concentration of 9200 ng/g lipid was recorded for one individual from the Baltic south coast (Strandberg et al, 1998c). As with many other compounds analysed, eagles from coastal areas had very much higher residues of HCB in their tissues (3300 ng/g lipid) than did birds from inland areas (190 ng/g lipid), highlighting the increased exposure of birds living in a marine environment (Falandysz et al, 2000a). Becker et al (2001) reported the spatial distribution of HCB in common tern and oystercatcher eggs in the Wadden Sea in 2000. There were elevated levels of HCB at the Elbe estuary (>100 ng/g lipid) and the inner German Bight (10-20 ng/g lipid). The river Elbe discharges large amounts of HCB (60-250 kg) into the North Sea every year. Levels in the eggs of the Dutch and Danish parts of the Wadden Sea were on a similar and lower level of <10 ng/g lipid (Becker et al, 2001). HCB levels were measured in eggs of a variety of different bird species from Lake Baikal Russia (Lebedev et al, 1998). Very high concentrations were measured in species that wintered in China (up to 10700 ng/g dw), with much lower concentrations in resident birds (<500 ng/g dw), suggesting that significant sources of HCB exist in China. Levels of HCB in birds from southern India were low, despite more recent use of large quantities of technical HCH mixture in this area (Tanabe et al, 1998).

4.7.5 Marine Mammals

Marine mammals such as seals, whales and dolphins accumulate relatively high body burdens of HCB. Levels of HCB in marine mammals have been reported for decades throughout the world's ecosystems (see Annexes 16, 17 and 18). Marine mammals are susceptible to the accumulation of HCB in their tissues due to their high trophic level, high lipid content and longevity, and the passage of HCB from females to their young.

HCB accumulates in the thick layer of fatty blubber and, once retained in such fat-rich tissue, they are not easily eliminated. HCB may be released from fat, however, both during periods of starvation or weight loss and during lactation. Marine mammals transfer large amounts of fat soluble and persistent substances to their offspring during periods of lactation that may last from a couple of weeks (certain seal species) to two years (polar bear). The milk has a fat content ranging from 30-60%. Thus, marine mammal offspring are potentially exposed to a large amount of fat-soluble substances during periods of development and maturation of vital organs. HCB concentrations in females tend to be significantly lower than in males (Krahn *et al*, 1997; Gauthier *et al*, 1997; Cleemann *et al*, 2000b).

Concentration of HCB tends to increase with age in males, and decrease in the blubber of mature females, due to reproductive transfer to offspring during both gestation and lactation (Borrell *et al*, 1995). Levels of HCB differ tremendously between mammal types - for example between seals, whales and dolphins - but they also differ considerably between species. This is due to differences in diet, longevity, blubber content and metabolic activity. For example, harbour (common) and hooded seals have lower HCB concentrations than harp and grey seals (Hobbs *et al*, 2002). Harbour porpoises feed at high levels in the food chain and have a small body size.

The geographical distribution of HCB has been studied using levels in marine mammals. Overall, the Southern Hemisphere has a lower level of pollution. HCB levels in marine mammals off South America, South Africa and Australia are invariably low (Aguilar *et al*, 2002). However, even in a moderately polluted region like the Southern Hemisphere, certain restricted areas or localities, like river mouths or semi-enclosed water masses, may be especially contaminated as a result of point sources of pollution.

The HCB levels in a number of species of dolphins sampled in the North Pacific and Indian Ocean were higher in animals inhabiting cold and temperate waters than in those inhabiting tropical waters, a result that was perhaps reflective of atmospheric transport away from tropical areas towards the northern sinks (Prudente *et al*, 1997; Struntz *et al*, 2004).

Levels of HCB are comparatively high in Baltic Sea seals, reflecting the proximity to industrial and agricultural sources and the generally high degree of contamination of the Baltic Sea. Levels of HCB in harbour porpoises in the southern Baltic Sea are higher than those reported from Danish and Norwegian Waters (Strandberg *et al*, 1998c). Bruhn *et al* (1999) found that HCB levels in harbour seals decreased in the order Baltic Sea > North Sea > Arctic, with significant differences observed between the three areas. Levels of HCB in whales in the Arctic however, do not differ significantly from those in the St Lawrence River (Muir *et al*, 1990a).

4.7.6 Terrestrial Mammals and Birds

The most significant input of HCB in terrestrial food chains comes from the deposition of airborne HCB to vegetation. Bioaccumulation of HCB along terrestrial food chains occurs, with higher levels of HCB found in omnivorous mammals than herbivores, and in raptors than in omnivorous birds (Hoshi *et al*, 1998).

Several studies have looked at levels of HCB in terrestrial mammals and birds (see Annex 19). For most terrestrial birds and mammals in the Arctic, HCB is one of the most abundant POPs present (Thomas *et al*, 1992). The bioaccumulation of HCB in the lichen/caribou/wolf food chain in the Canadian Arctic has been well documented (Muir *et al*, 1997). Caribou have a winter diet of lichen, which bioaccumulate HCB from the air. HCB is one of the predominant OC contaminants in arctic air, and therefore HCB is also one of the predominant OCs observed in caribou, at levels in the range 20-130 ng/g lipid, which is higher than Total PCB levels (Muir *et al*, 1997). This suggests a direct air-plant animal

pathway into the terrestrial food chain. Levels of HCB in caribou in the Canadian Arctic vary spatially, with levels in the west generally a factor of 2-5 lower than levels in the east.

Caribou are a staple source of food for people and wolves in the Arctic, and HCB has been shown to bioaccumulate from caribou to wolves. Levels of HCB were measured in the livers of wolves in 1998 and arctic foxes in 2000, with values of 31 ng/g lipid and 30.4 ng/g lipid reported, respectively (Hoekstra *et al*, 2003).

HCB levels in red foxes in Italy were higher in an agricultural area than in two urban areas (Corsolini *et al*, 2000), suggesting that agriculture was a dominant use for HCB in Italy. Levels of HCB in red foxes in Quebec were three times lower than those reported for Italy (de March *et al*, 1998). Concentrations of HCB in mammals are higher in adipose or liver tissue than in muscle, except in red foxes and sperm whales, where muscle has a higher concentration (Corsolini *et al*, 2000).

Polar bears are omnivores that consume terrestrial mammals and seals. They are therefore at the top of both terrestrial and aquatic food chains, and have very high HCB burdens. Geographical distribution of HCB in polar bear liver in the Canadian Arctic is uniform, with levels in high Arctic zones not significantly different from those in Hudson Bay (Norstrom *et al*, 1988). This result is consistent with the finding of lower geographical variation of HCB in air and seawater in the northern latitudes than in tropical areas (Iwata *et al*, 1993).

4.8 Foodstuffs

Because of its high octanol/water partition coefficient, HCB is associated chiefly with fatty tissues, and human intake is therefore governed largely by the proportion of fatty fish, animal fats and dairy products in the diet. Foods treated with HCB-contaminated pesticides also tend to have higher levels of HCB. Many of the species discussed in previous sections are consumed by people, and the rule that the higher the trophic level an organism feeds at, the higher the HCB consumption, applies also to humans. Highest dietary intake will thus result from consumption of top predators from aquatic food chains, such as whales and seals, which occurs in some aboriginal populations. High dietary exposure will also result from consumption of fish from contaminated areas such as the Baltic Sea (Sjödin *et al*, 2000).

Virtually all (>98%) of the estimated intake of HCB by members of the Canadian general population is *via* food, primarily from such dairy products as milk, butter and ice cream, and to a lesser extent from fresh meat and eggs and peanuts or peanut butter (Government of Canada, 1993). The daily intake of HCB in Canada in 1992 was estimated to be 0.0028 μ g/kg bw/day for adults and 0.214 μ g/kg bw/day for breast-fed infants. In Inuit people, who consume large quantities of marine mammal flesh and blubber, the daily intake in adults is estimated to be 0.092 μ g/kg bw/day. Levels were mostly much less than 1 ng/g on a wet weight basis.

An extensive survey was carried out recently in Spain in 2000-2002 to investigate levels of HCB in food in Catalonia (Falcó *et al*, 2003). Levels in vegetables, tubers, fruits, pulses and milk were all > 0.02 ng/g ww. Higher levels between 0.02-0.4 ng/g ww were found in meat and meat products, oils and fats, eggs, yoghurt, seafood and most fish. The highest levels were recorded in sardines (0.8 ng/g ww) and cheese (1.7 ng/g ww).

Levels of HCB in various foodstuffs have also been reported for Vietnam (Kannan *et al*, 1992b), Australia (Kannan *et al*, 1994), Papua New Guinea (Kannan *et al*, 1994), China (Nakata *et al*, 2002) and the Solomon Islands (Kannan *et al*, 1994). Comparatively high levels of HCB have been reported in milk and dairy products in Argentina, with values of 7 ng/g (Maitre *et al*, 1994) and 0.85 ng/g (Villaamil, 2000), respectively. Similar concentrations of 6 ng/g were observed in butter from Chile (Ministry of Health. Institute of Public Health, Chile). Kalantzi *et al* (2001) carried out a survey of the levels of HCB in butter samples collected from around the world in 1998-99 (see Annex 20). The difference between the highest and lowest concentrations was a factor of 18, in contrast with DDT and HCHs, which varied by only three orders of magnitude. Some regional variation was apparent, with particularly high levels recorded in samples from the Czech Republic, Austria, China and Italy (Kalantzi *et al*, 2001).

Butter is clearly of varying importance as a source of HCB in the diet around the world. Levels of HCB in adipose in bovine and swine were significantly lower in swine in Northern Sweden than Southern Sweden (Glynn *et al*, 2000a).

Daily intake of HCB in food has fallen in many countries, with higher values reported in the 1980s for some industrialised countries than at present. For example, levels in the 1980s were: Finland, 0.014 μ g/kg/day (Moilanen *et al*, 1986); The Netherlands, 0.014 μ g/kg/day (Greve, 1986); Japan, 0.002 μ g/kg/day; the US, 0.004 μ g/kg/day; and the UK, 0.002 μ g/kg/day (Burton and Bennett, 1987). In the 1990s, Vaz (1995) reported a dietary HCB intake in Sweden of 0.005 μ g/kg/day, an intake of 0.002 μ g/kg/day was reported in The Netherlands (Brussard *et al*, 1996), and an intake of 0.003 μ g/kg/day was reported in Germany for 1995 (Wilhelm *et al*, 2002). Average daily intakes of HCB in Vietnam, Thailand and Papua New Guinea were 0.0014, 0.0018 and 0.0001 μ g/kg/day (Kannan *et al*, 1992b; 1994), and in China was 0.0007 μ g/kg/day (Nakata *et al*, 2002).

From the Spanish Food survey in Catalonia in 1988-90, average daily intakes of HCB averaged 0.0029 μ g/kg/day (Urieta *et al*, 1996). Results from the Spanish Food Survey in 2000-2002 ranged between 0.0017 and 0.0024 μ g HCB/kg body weight/day (Falcó *et al*, 2003). The daily intake of HCB by adults is currently estimated to range from 0.003-0.0004 μ g/kg/day in various countries (IPCS, 1997). These levels are all well below the recommended safe levels (see Section 6.12), and are considered unlikely to result in any harmful effects.

5 Reported Human Exposure Levels

Exposure to HCB is believed to occur chiefly by absorption across the gastrointestinal tract following the ingestion of contaminated food. The inhalation pathway contributes to about two orders of magnitude less to intake than the ingestion pathway in a non-occupationally exposed population (Burton and Bennett, 1987). HCB is lipid-soluble, which permits passive diffusion from the intestinal contents into intestinal tissue and then to blood, and *vice versa*. The absorption of HCB from the intestine is generally very efficient, with Schlummer *et al* (1998) calculating that 85.4% of ingested HCB will be absorbed when the blood contains no HCB, with this percentage reduced by 0.2% per ng of HCB per g lipid in blood. This is the result of increased diffusion of HCB from the blood (Moser and McLachlan, 2001).

Concentration of HCB in the blood is the primary determinant of the degree of absorption, and therefore older individuals with a high prior history of HCB accumulation tend to have lower net absorption. In the blood, HCB is adsorbed onto blood proteins and rapidly transported throughout the body (Mathews, 1986). HCB is therefore widely distributed in mammalian tissues, with preferential distribution to tissues and fluids with high fat content (ATSDR, 2002). In humans, concentrations of HCB tend to increase with age, indicating that bioaccumulation occurs (Bertram *et al*, 1986; Robinson *et al*, 1986; Schlummer *et al*, 1998).

Elimination from animals and humans takes place by excretion *via* faeces (To-Figueras *et al*, 2000), or by metabolism (see Section 3.6) followed by excretion of polar metabolites (and to a lesser extent HCB) in urine (To-Figueras *et al*, 1997). Elimination of HCB from the body following intake is generally slow, and is believed to occur primarily by desorption from the intestinal tract followed by excretion in faeces (Rozman, 1985; To-Figueras *et al*, 2000). Levels of HCB in urine are very low, because lipid-soluble chemicals such as HCB are adsorbed onto blood proteins and are therefore not included in the aqueous portion of plasma that is subject to glomerular filtration (Mathews, 1986). Excretion of more polar metabolites of HCB occurs *via* both urine and faeces. The elimination of HCB from an exposed population has been shown to be very slow (<0.05%/day) compared with to the burden stored in adipose deposits (To-Figueras *et al*, 2000) or 4-6.4% of the total blood level. This slow elimination results in an average estimated whole-body half-life of six years.

Another method of clearing HCB is by passing it onto the next generation *via* lipid rich eggs (Avrahami and Steele, 1972), or mother's milk, as has been shown in rats (Nakashima *et al*, 1997), sheep (Jan *et al*, 1999), seals (Espelend *et al*, 1997; Sørmo *et al*, 2003a) and humans (Peters *et al*, 1966; Jensen and Slorach, 1991; Hooper *et al*, 1997; Shechter *et al*, 1998; Czaja *et al*, 1999; Gladen *et al*, 1999). HCB can also be transferred *via* the placenta to the developing foetus (Siyali, 1974; Ando *et al*, 1985; Skaare *et al*, 1988; Lackmann *et al*, 1996; Sala *et al*, 2001a). In this manner, babies receive a large dose of HCB over a short period of time.

There is a dynamic equilibrium between the levels of HCB in blood and adipose tissue (Needham *et al*, 1990, Jensen and Slorach, 1991). At 'steady state', the levels in blood, muscle, adipose and milk are about the same if calculated on a lipid basis. The levels of HCB in adipose represent a reservoir that is built up during many years of exposure. The blood concentration will depend on mobilisation from the body stores and the current intake of HCB, with current intake most decisive. With lactating women, the situation is different because daily elimination is much greater than the daily uptake, and so adipose tissue supplies most of the HCB to the blood. Breast milk is enriched with HCB, relative to blood, and blood levels actually drop in lactating mothers (Greizerstein *et al*, 1999; Petzold *et al*, 1999). Thus, a high net absorption of HCB in infants might be expected when comparing their relatively low body burden of HCB to the high concentrations in the mother's milk. The levels of HCB in the serum of breast-fed infants are significantly higher than those in bottlefed infants at six weeks of age (Lackmann *et al*, 2004). The mobilisation of fat, including the HCB in it, during lactation explains the common finding in monitoring of human (and other mammal) adipose tissue that the level of HCB is significantly lower in females than in

males. Generally, the transfer of HCB *via* the milk is 10 to 20 more times important than the transfer across the placental membrane (Jensen and Slorach, 1991).

5.1 Background Human Exposure Levels

Owing to its persistence and lipophilicity, HCB is probably present at low levels in the fatty tissues of all members of the general population. Based on representative levels of HCB in air, water and food, the total intake of HCB by adults in the general population is estimated to be between 0.0004 and 0.003 ng/g body weight per day (ATSDR, 2002).

The intake of HCB by adults in the general population is predominantly from the diet (about 90%). In Germany, Schade and Heinzow (1998) showed that women who ate a healthy diet with low meat consumption and high fruit and vegetable intake had much lower levels of HCB in their milk compared to women who ate a lot of meat. Sjödin *et al* (2000) showed that the levels of HCB in Swedish and Latvian men were significantly correlated with the amount of fatty fish from the Baltic Sea that they consumed. A number of other studies have shown elevated HCB concentrations in people with a high consumption of fatty fish (Conde *et al*, 1993; Newsome *et al*, 1995; Albers *et al*, 1996; Kosatsky *et al*, 1999; Hanaoka *et al*, 2002), whereas other studies have found no difference (Fitzgerald *et al*, 2001).

Concentrations of HCB in human milk were three times higher in samples from northern Canada than samples from southern Canada (Newsome and Ryan, 1989). Studies from Greenland and the Canadian Arctic have shown high concentrations of HCB in the blood and fat of the Inuit, compared with Caucasians (Dewailly *et al*, 1993; 1995; 1996; 1999; Bjerregaard and Hansen, 2000). This is attributed to their subsistence hunting lifestyle, which results in high consumption of the meat and blubber of caribou, whales, polar bears and seals (Dewailly *et al*, 1993).

Mean levels in adipose tissue of the general human population in various countries range from tens to hundreds of ng/g ww (IPCS, 1997; see Annex 21). Mean levels in blood of the general human population in various countries are generally less than 1 ng/ml of whole blood (see Annex 22). HCB has also been measured in human follicular fluid (De Felip *et al*, 2004).

Owing to the presence of HCB in breast milk, mean intakes by nursing infants have been estimated to range from <0.018 to 5.1 ng/g body weight per day in various countries. In general, concentrations of HCB in breast milk in various countries or regions range widely, and appear to be related to the degree of industrialisation and/or urbanisation within the survey area (Harris *et al*, 2001; see Annex 23). Historically, areas with less industrialisation have significantly lower levels of HCB in the general population. Significantly higher HCB concentrations have been reported for women living in industrial areas (Quinsey *et al*, 1995), urban dwelling mothers (Horn *et al*, 1994), and mothers living in larger towns (Breivik and Bjerk, 1978).

Higher levels of HCB have also been observed in placental samples from a region of Slovakia associated with the organic chemical industry, than in other areas associated with the metallurgical industry, agriculture and mining (Reichrtova *et al*, 2001), and in blood samples from newborns in metropolitan areas of Germany than in rural areas (Lackmann *et al*, 2001). In China, higher levels of HCB in human milk were found in the North-East of China, near a currently operational HCB factory, than in the South of the country (Kunisue *et al*, 2004). Higher serum HCB concentrations were found in southern Sweden than in northern Sweden (Glynn *et al*, 2003). This may be because southern Sweden is more industrialised and has more agriculture.

In contrast, higher HCB levels were found in human milk in the North of Russia (within the Arctic circle) than in towns further south (Polder *et al*, 2003). In the Arctic, 2-6 times higher concentrations of HCB were found in human serum in Greenland than in other Arctic countries (Hansen, 1998). Higher levels of HCB have been observed in human milk samples from the more industrialised regions of Czechoslovakia (Schoula *et al*, 1996), Poland (Czaja *et al*, 1997b), and Jordan (Nasir *et al*, 1998) than other regions, and in urban regions of Mexico (Waliszewski *et al*, 1996) and Canada (Frank *et al*, 1988) in comparison with suburban regions. A study in 1992 found that HCB levels in the breast milk of women

living in the industrialized Kola Peninsula of Russia were twice as high as those in Norway and the Netherlands (Polder *et al*, 1998).

5.2 Elevated (Occupational) Human Exposure

Poisoning incidents in Europe and the US involving HCB have illustrated the importance of diet as an exposure pathway. The most notorious example is the HCB exposure incident in Turkey (see Section 6.3). In another example of the potential for exposure *via* the food chain, cattle from an industrial area of Louisiana were quarantined because of high levels of HCB in their milk and fat (Courtney, 1979). Currently, the use of HCB has been banned throughout the world, and dietary exposure to high levels of HCB is much less likely.

There have been a number of reported cases of high HCB levels in occupationally exposed humans, as a result of inhaling high quantities of HCB (see Annexes 21-23). Burns *et al* (1974) found elevated levels of HCB in plasma of pesticide applicators who had sprayed HCB-contaminated dimethyl-1,2,3,5,6-tetrachloroterephthalate (DCPA) onto vegetables. Levels of HCB ranged from less than 1 to 310 ng/g and averaged 40 ng/g. These workers showed no signs of *porphyria* (a disorder involving skin lesions, caused by an abnormal metabolism of the haem biosynthesis pathway, see Section 6.3) or altered serum enzyme levels.

Burns and Miller (1975) found elevated levels of HCB in plasma of residents living or working in an area of Louisiana where transportation and disposal of chemical waste containing HCB took place. Air samples near a landfill site contained 16 μ g/m³ HCB (US EPA, 1975). Average plasma HCB levels in the general population were 2.4 ng/g, compared with 0.5 ng/g in controls. Blood samples from farm workers in the same area ranged from 14-223 ng/g (Burns and Miller, 1975). However, there was no evidence of cutaneous porphyria.

Four workers in Argentina whose occupation required the handling of HCB showed the prominent signs of *porphyria cutanea tarda*, and the urine of one worker contained increased amounts of both uroporphyrins and coproporphyrins (Mazzei and Mazzei, 1972). This worker had 0.38 ppm HCB in the blood. A year after leaving the job and receiving treatment, the skin lesions subsided, and the blood level declined to 0.268 ppm. Marked changes in kidney function including microproteinuria were observed in Czechoslovakian workers with high HCB levels following occupational inhalation exposure to HCB, originally at 2.1-10.8 mg/m³ and then at 0.012-0.022 mg/m³, from 1983 to 1990 (Richter *et al*, 1994).

Elevated HCB blood levels were determined over a four-year period in men employed in the manufacture of chlorinated solvents (Currier *et al*, 1980). Airborne HCB concentrations ranged from <1-13 ppb. Blood levels ranged from 5-1121 ng/g (mean 311 ng/g) in 1974, 30-990 ng/g (mean 312 ng/g) in 1975, 3-600 ng/g (mean 160 ng/g) in 1976, and 22-467 ng/g (mean 170 ng/g) in 1977. HCB blood levels were strongly correlated with the number of years worked in the chlorinated solvent plant. In another study of factory workers from an organochlorine manufacturing plant with HCB air concentrations of 0.035 ug/m³, serum levels of up to 1616 ng/ml were observed, without any evidence of porphyria (Herrero *et al*, 1999).

Selden *et al* (1997) studied HCB levels in the blood of aluminium foundry workers who used hexachloroethane as a degassing agent for aluminium. Airborne HCB levels in the plant ranged from 0.066-11 ng/m³. A significant increase of mean HCB concentration was found among the exposed subjects compared with the controls (63 *vs* 35 ng/g lipid). However, no significant difference in kidney, pancreas or liver function was found between the two groups, so although levels were high, there was no evidence of subclinical organ toxicity.

Santos *et al* (2003) studied blood HCB levels in people living on an open-air dump in Piloes, in the municipality of Cubatao, Sao Paolo, Brazil. The average blood level of HCB in Piloes was 4.66 μ g/l, which was 155 times higher than the average for the control population living in the same municipality (0.03 μ g/l). A significant association was found between dwelling near the dump and the presence of HCB in the blood. Volatilisation of HCB from the contaminated sediments of the Aral Sea in Uzbekistan has been shown to cause elevated HCB levels in maternal blood, umbilical blood and milk samples of local inhabitants (Ataniyazova *et al*, 2001).

Elevated HCB levels have repeatedly been detected among the inhabitants of Flix, Spain, a small village located near a chlorinated solvent manufacturing plant. Grimalt *et al* (1994) found the mean HCB level in serum obtained from village inhabitants was 26 ng/ml, whereas the mean level from a reference population in Barcelona was 4.8 ng/ml. This study produced evidence for elevated cancer incidence in the exposed population (see Section 1.3.3.8). Sala *et al* (1999a) studied the same population in 1994, and found average HCB levels of 36.7 ng/ml. Higher HCB levels were found in workers from the factory (54.6 ng/ml) than non-workers (9-14.9 ng/ml, Sala *et al*, 1999b). Levels in retired workers declined over time.

Another study of the same population showed HCB levels in serum ranged from 1.1-953 ng/ml, with averages of 72 ng/ml in males and 19 ng/ml in females (To-Figueras, 1997), with factory workers averaging 93.4 ng/ml, whilst the Barcelona control population averaged 4.1 ng/ml (range 0.7-9.7 ng/ml, To-Figueras *et al*, 1995). These high concentrations were associated with significantly altered levels of total thyroxine (T4) and γ-glutamyltransferase (GGT) in the blood, indicating that thyroid hormone status was being disrupted (Sala *et al*, 2001b). A later study of the same exposed population yielded HCB serum concentrations ranging from 2.4-1485 ng/ml, the highest HCB blood levels ever reported (To-Figueras *et al*, 2000).

6 Toxicity

Exposure to HCB through ingestion of food contaminated with low levels of the compound is probably the greatest source of exposure for the general population (see Section 5.1). The presence of HCB in tissues has been shown to have a number of adverse affects on animals and humans. HCB toxicity has been reviewed by Courtney (1979) and more recently by the Agency for Toxic Substances and Disease Registry (ATSDR, 2002). A summary of their findings, including recent developments, follows.

6.1 Acute Toxicity

HCB exhibits low acute toxicity in studies involving either oral or inhalation exposure of experimental animals. Oral LD_{50} values range from 1700 mg/kg in cats to between 3500 and 10000 mg/kg in rats, with values for mice, rabbits and guinea-pigs falling between these values (IARC, 1979). LC_{50} values for inhalation exposure range from 1600 mg/m³ for cats to 4000 mg/m³ for mice. Acute lethal and near lethal doses cause convulsions, tremors, weakness, ataxia and paralysis.

6.2 Subchronic Toxicity

Short-term repeated dosing experiments in animals have shown that HCB has hepatotoxic and neurological effects, such as altered body weight, cutaneous lesions, hepatomegaly, liver damage, tremors, and alterations in porphyrin or haeme metabolism (Courtney, 1979; Strik, 1986). It induces dioxin-like activity by hepatic microsomal enzymes such as isoforms of cytochrome P-450 (CYP1A1, CYP1A2) and glutathione-S-transferases (den Tonkelaar and van Esch, 1974), as well as phenobarbitol-like activity like induction of hepatic cytochrome P-450 (CYP2B).

HCB has also been shown to disrupt glucose metabolism in rats, by reducing levels of gluconeogenesis enzymes in blood plasma (Mazzetti *et al*, 2004). The induction of splenomegaly, and skin and lung lesions in rats were found to not be caused by metabolites of HCB from the P450 glutathione conjugation pathway, and must therefore be caused by HCB itself or as-yet-unidentified non-P450-generated metabolites (Michielsen *et al*, 2000).

A recent study of gene expression levels in rats after subchronic exposure to HCB using DNA microarrays confirmed known effects of HCB such as stimulatory effects on the immune system and induction of enzymes involved in drug metabolism, porphyria and the reproductive system (Ezendam *et al*, 2004). Increased transcription levels of markers for granulocytes and macrophytes were observed, and new findings included the up-regulation of genes encoding pro-inflammatory cytokines, antioxidants, acute phase proteins, mast cell markers, complement, chemokines, and cell adhesion markers. In general, the gene expression data provided evidence that HCB induces a systemic inflammatory response, accompanied by oxidative stress and an acute phase response (Ezendam *et al*, 2004).

6.3 HCB-Induced Porphyria

Porphyria is the most consistently identified effect following exposure of humans or animals to HCB. It was discovered that HCB induces porphyria in humans during an outbreak of *porphyria cutanea tarda* (PCT) in Turkey between 1955 and 1959 when several populations consumed bread made from HCB-contaminated flour. In this incident about 500 people were fatally poisoned, and about 4000 became sick. The ingested dose of HCB was estimated to be 0.7-2.9 mg/kg/day (Cam and Nigogosyan, 1963). Milk from exposed individuals contained 20-30 μ g/g ww HCB with a maximum concentration of 700 μ g/g ww (Peters *et al*, 1966). More than 95% of babies under two years old who had consumed highly contaminated maternal milk died within one year, compared to the mortality rate of about 14% in children who were not breast-fed (Peters, 1976).

Symptoms of the illness were neuritis, photosensitivity, fragile and scarred skin and increased excretion of porphyrins (Peters *et al*, 1982). The underlying cause of the illness was disruption of the balance between production and utilisation of various haemoproteins though an inhibition of porphyrin metabolism, specifically uroporphyrinogen decarboxylase.

The mean HCB milk concentration collected in the same area 20-25 years later was 0.23 μ g/g ww, with a maximum concentration of 2.8 μ g/g ww (Cripps *et al*, 1984). Alterations in porphyrin metabolism continued to be observed in a portion of the previously affected patients. It has been suggested that porphyria is induced by the production of a metabolite of HCB by CYP1A2 enzymes (den Besten *et al*, 1993; Sinclair *et al*, 2000).

6.4 Non-Hepatic Effects

Additional non-hepatic effects have been observed in animal studies involving repeated subchronic exposure to HCB, such as changes in calcium homeostasis and bone morphometry (Andrews *et al*, 1990). Indeed, Cripps *et al* (1984) observed a high incidence (65%) of osteoporosis in the follow-up study conducted 20-30 years after the inadvertent poisoning incident in Turkey, which supports these findings.

6.5 Genetic Toxicity

Studies investigating the genotoxicity of HCB have indicated that it exhibits weak or no genotoxic activity (IARC, 1979). HCB did not cause significant mutagenesis in a number of bacterial and animal studies (e.g. Haworth *et al*, 1983; Gorski *et al*, 1986), but it did have a teratogenic effect on developing mice and rats, causing enlarged kidneys, hydronephrosis, hepatomegaly, and immune system deficiency (Ecobichon, 1996).

Dubois *et al* (1997) found that HCB-DNA adducts formed in rodent, bird and human hepatocytes exposed to HCB. Canonero *et al* (1997) found that HCB was mutagenic in human cells, producing a weak but significant increase in the frequency of micronuclei (but not DNA breaks) in human hepatocytes at levels that had no effects on rat and monkey hepatocytes. Salmon *et al* (2002) exposed human embryonic cells to the average newborn cord blood concentrations of Alaskan Arctic natives, and observed cell membrane damage, a short-term decrease in cell number, increased DNA strand breaks, and a long-term decrease in colony survival. This demonstrated that relevant environmental concentrations of HCB have genotoxic effects on cultured embryonic cells.

6.5.1 Developmental and Reproductive Toxicology

Studies of reproductive toxicity have indicated that the ovary and testis are target sites for HCB toxicity. Female animals dosed with a high dose of HCB develop altered ovarian steroid levels, as well as alterations in the pituitary hormones, FSH and prolactin (Alvarez *et al*, 2000). In addition to altering function, HCB induced structural changes have been observed in the ovary (Alvarez *et al*, 2000). Male reproduction is also altered by repeated exposure to HCB, with histological changes in the testes and reduced serum testosterone levels reported (Elissalde and Clarke, 1979).

HCB has been shown to cause significant toxicity in the offspring of exposed animals (Arnold *et al*, 1985). Developmental effects, such as altered neurobehavioral development, have been observed in exposed rats (Lilienthal *et al*, 1996). A significantly elevated incidence of stillbirths was observed in humans following the Turkish contaminated-bread incident (Peters *et al*, 1966), but no effect was observed at typical 'background' exposure levels (Leoni *et al*, 1986).

Schade and Heinzow (1998) found that high concentrations of HCB in human milk were correlated with a lower birth weight of the nursed child, and Ribas-Fito *et al* (2002) found high HCB umbilical cord concentrations were correlated with increased incidence of premature birth and low birth weight. Hardell *et al* (2003) found that levels of HCB were elevated in mothers of men with testicular cancer, and speculated that high levels experienced by the men in their mother's womb may be responsible.

6.5.2 Immunotoxicity

A number of studies in experimental animals have shown that HCB affects the immune system. Generally, HCB exhibits immunosuppressive effects in mice and

immunostimulatory effects in rats (Michielsen *et al*, 1999a; Vos, 1986). Alterations in the immune system in mice include a reduction in resistance to challenge by tumour cells, a depression of cytotoxic macrophage activity of the spleen, and an increased susceptibility to infection (Loose *et al*, 1981).

In the rat, immunostimulatory effects include elevated serum levels of IgM, peripheral neutrophilic, basophilic and mononuclear leukocytes, and increased spleen, and lymph node weights (Vos, 1986). Inflammation of the skin and alterations to the lungs has also been observed in exposed rats (Michielsen *et al*, 1999b). HCB-induced alterations to the immune system have also been reported in other animals such as rhesus monkeys and dogs.

In humans, evidence for immunotoxic effects of HCB comes from a study of workers in Brazil exposed to HCB while working in a chemical plant producing carbon tetrachloride and perchloroethylene (Queiroz *et al*, 1997, 1998). The study participants in the exposed group showed impaired functions of neutrophilic granulocytes compared to a control group. Increased serum IgM and IgG levels were also observed in these workers, although IgA levels were normal (Queiroz *et al*, 1998).

The levels of HCB in Canadian Inuit infants correlated with increased risk of otitis media in their first year of life, but not with other serum immune parameters (immunoglobulins, cytokines, lymphocyte activation markers, Dewailly *et al*, 2000). The mechanism of action of HCB has been shown to be different to the typical mechanism of binding to macromolecules, with subsequent T- and B-cell activation. Instead, some other complex T-cell mediating activity occurs (Michielsen *et al*, 1999a).

6.6 Neurotoxicity

HCB is reported to cause neurological effects in adult animals both in the presence and absence of evidence of histopathological alterations of neurological structures. At low doses, HCB produces little central nervous system toxicity, but at high doses central nervous system disorders can be the major symptom in the clinical profile. Observed effects include electrophysiological changes, tremors, seizures, muscular weakness, lethargy and unsteady gait, with the extent of effect or severity both dose- and time-dependent. HCB has also been reported to cause neurological effects in humans, with exposed individuals from Turkey reporting muscle weakness, paraesthesia, neuritis and myotonia (Cripps *et al*, 1984).

6.7 Chronic Toxicity

A variety of non-neoplastic effects have been observed in experimental animals resulting from chronic exposure to HCB. The effects observed at the lowest dose levels are primarily hepatic in nature, although effects on the kidney, spleen, and thyroid have also been observed (IPCS, 1997). Hepatic effects include centrilobular basophilic chromatogenesis of the liver, nephrosis and peliosis of the liver, and increases in hepatic lymphocytosis and fibrosis (Arnold *et al*, 1985). Effects associated with sub-chronic short-term exposure, such as porphyria and induction of mixed-function oxidase activity, have also been observed (Grant *et al*, 1974). There is evidence for a link between high serum HCB concentrations and elevated risk of diabetes amongst Swedish women (Glynn *et al*, 2003).

6.8 Carcinogenicity

Studies have been conducted to evaluate the carcinogenicity of HCB in animals, and these have shown significant increases in tumours in various tissues in mice, rats and hamsters. In hamsters, there is a significant dose-related increase in hepatomas, liver hemangioendotheliomas and thyroid alveolar adenomas on a diet of HCB-treated food (Cabral *et al*, 1977). Mice and rats also show a significant increase in the number of liver cell tumours (Cabral *et al*, 1979; Smith and Cabral, 1980), with rats also developing an increased number of kidney tumours (Arnold *et al*, 1985). As many of the organs affected are endocrine organs, it is possible that these tumours are caused by chronic endocrine disruption with compensatory cell proliferation.

Grimalt *et al* (1994) found a significant increase in the number of thyroid neoplasms and soft-tissue sarcoma in men working in an organochlorine compound manufacturing plant in Flix, Spain. Significantly higher levels of HCB were found in Germany, Canada and Sweden in women with breast cancer compared with patients without breast cancer (Güttes *et al*, 1998; Dewailly *et al*, 1994; Liljegren *et al*, 1998), but a number of other studies found no link (e.g. Peters *et al*, 1982; Cripps *et al*, 1984; Mendonca *et al*, 1999; Scheele *et al*, 1996; Zheng *et al*, 1999; Lopez-Carillo *et al*, 2002).

6.9 HCB Dioxin-like Activity

HCB is a compound that binds to the aryl hydrocarbon (Ah) receptor, results in 'dioxin-like effects' (induction of CYP1A1/2, hepatic porphyria and degenerative effects, changes in thyroid hormone levels and metabolism, and reproductive, developmental and immunological effects), and bioaccumulates. These are the three factors for evaluating dioxin-like chemicals using the toxic equivalency factor (TEF) concept, and thus van Birgelen (1998) proposed that HCB should also be evaluated in this way.

HCB binds to the Ah receptor in rats *in vitro* about 10000 times less than TCDD (Hahn *et al*, 1989), and is about 10000 times less potent than TCDD based on *in vitro* cytochrome P4501A induction (Linko *et al*, 1986) and porphyrin accumulation. As a result, van Birgelen proposed a dioxin-like TEF value of 0.0001 for HCB (van Birgelen, 1998). This could add 10-60% to the total TEQ in human milk in most countries, and up to 600% in a few countries such as Spain and the Czech Republic (van Birgelen, 1998).

However, although there is an overlap in the types of effects produced by HCB and TCDD, the evidence that the HCB toxicity is mediated *via* the Ah receptor is limited to *in vitro* studies and therefore inconclusive. Pohl *et al* (2001) agreed with the TEF value recommended for HCB, but pointed out that the occurrence of HCB with TCDD together at hazardous waste sites is very rare, and therefore toxicity of these two chemicals is best considered separately.

6.10 Health Guidelines

Based on studies of toxicity of HCB in animals, health guidelines have been developed which recommend the maximum daily human exposure to HCB that is likely to be without appreciable risk of adverse non-cancer health effects over a specified duration of exposure, and levels at which chronic exposure will cause toxic effects to specific organs (ATSDR, 1996; 2002). These 'minimum risk levels' (MRLs) and 'target-organ toxicity dose values' (TTDs) are listed below:

| Acute (1-14 days) oral MRL (based on hepatic effects) | = 8 µg/kg/day |
|------------------------------------------------------------------|------------------|
| Intermediate (15-364 d) oral MRL (based on reproductive effects) | = 0.1 µg/kg/day |
| Chronic (> 365 days) oral MRL (based on developmental effects) | = 0.05 µg/kg/day |
| TTD _{endocrine} | = 1 µg/kg.day |
| TTD _{immuno} | = 0.4 µg/kg/day |
| TTD _{neuro} | = 0.8 µg/kg/day |

Values are calculated using reported animal 'lowest observed adverse effect level' (LOAEL) values and multiplying them by an uncertainty factor ranging from 100-1000 to take into account: a) extrapolating from animals to humans, b) protection of sensitive individuals, and c) using an LOAEL instead of a NOAEL (no observed adverse effect level).

The average daily intake of HCB in adults is typically below the chronic MRL level in most normal populations (see Table 3 and Section 4.8 on Foodstuffs). Average daily intakes for breast-fed infants have historically been much higher, with Jensen and Slorach (1991) reporting values of 0.3-6.5 for the 1970s and 1980s (see Table 3). For a breast-fed infant consuming 130 g milk/kg body weight/day, with a milk fat content of 3.5%, the milk HCB content needs to be below 11 μ g/kg milk fat for a daily intake of less than 0.05 μ g/kg/day.

Levels of HCB in human milk are falling, but still exceed 11 μ g/kg milk (see Section 5.1), and therefore breast fed infants may exceed the chronic MRL level.

The US EPA has classified HCB as a *probable* human carcinogen, based on sufficient evidence of cancer in studies on animals, but insufficient evidence of cancer in exposed humans. IRIS (2001) presents an oral slope factor of 1.6 per (mg/kg)/day and an inhalation unit risk of 4.6 x 10^{-4} per (μ g/m³) for HCB based on hepatocellular carcinoma in orally exposed female rats.

7 Observations on the Environmental Fate of HCB

7.1 Geographical Trends in Observed Environmental HCB Concentrations

The large number of articles reporting HCB concentrations makes it possible to develop a picture of the spatial distribution of HCB in the environment. These geographical trends may provide an insight into the transport processes that redistribute POPs such as HCB.

HCB is widely distributed in the environment. The atmospheric concentrations are now fairly uniform, varying by less than an order of magnitude at background sites. This is evidence for its extreme atmospheric persistence and mixing through long-range atmospheric transport. However, the highest HCB air concentrations are still found in historical source regions, indicating that there are some ongoing primary or secondary emissions.

HCB comprises a smaller portion of the total organochlorines (OC) load in animals living in waters close to where OCs are used and released (for example, around the Baltic Sea), but in waters remote from the release site (for example, the open Atlantic Ocean), HCB constitutes a larger proportion of the total OC load (Muir *et al*, 2000; Sørmo *et al*, 2003b). HCB is also one of the dominant OC contaminants in Arctic air and water, comprising more than 20% of the total OC, but the relative fraction declines to less than 5% in polar bears, as other chemicals have higher bioaccumulation factors (Norstrom and Muir, 1994). HCB is generally the predominant POP in Antarctic animals (Goerke *et al*, 2004), and HCB concentrations in dolphins are lower in sub-tropical and tropical areas than in higher latitudes (Prudente *et al*, 1997). Indeed there is much evidence that HCB is subject to global re-distribution in the environment, and to cold condensation (Muir *et al*, 1995a; Blais *et al*, 2003).

The HCB levels reported in biota and humans give important information about the global distribution of HCB. Poor interhemispheric mixing, combined with a much lower HCB usage in the Southern Hemisphere means that levels of HCB are lower in the Southern Hemisphere than the Northern Hemisphere (Looser et al, 2000; Aguilar et al, 2002), and levels in the Antarctic are lower than in the Arctic (Corsolini et al, 2001). Within the Northern hemisphere there is considerable variability in HCB levels. Levels are higher in the European Arctic than the Canadian Arctic (Borgå et al, 2001), reflecting the fact that Europe was historically the largest user of HCB. Within Europe, levels are higher in the Baltic Sea than the North Sea and North Atlantic Ocean (Falandysz et al, 1994; Bruhn et al, 1999). HCB levels appear to be elevated in China, which is a acting as a source region of HCB for surrounding countries (Lebedev et al, 1998), in particular the Industrialised North East of the country, where HCB is still manufactured (Xu et al, 2004; Kunisue et al, 2004). Levels of HCB in Mexico are also elevated, reflecting the fact that HCB was used in agriculture there until fairly recently (Páez-Osuna et al, 2002). On the local level, highest concentrations are found near industrial areas (Quinsey et al, 1995; Polder et al, 1998) and large towns (Horn et al, 1994), and levels in the marine environment decrease with distance away from harbours or estuaries (Becker et al, 2001; Voorspoels et al, 2004).

The 'global distillation' phenomena (Mackay and Wania, 1995; Wania and Mackay, 1995) and long-range transport have been given as a reason for the prevalence of HCB in polar regions (Meijer *et al*, 2003a). The distillation and condensation of HCB on top of cold mountains also occurs (Carrera *et al*, 2002; Ribes *et al*, 2002; Davidson *et al*, 2003; 2004). However, global re-distribution is also a mechanism by which HCB 'finds' new soils of high OM content and global background soils show HCB is strongly correlated with SOM content. It is hypothesised that, over time, HCB will approach a 'global equilibrium', driven by repeated air-surface exchange, to 'find' environmental compartments such as high OM content soils and sediments, and colder regions, where it partitions or 'condenses'.

An important question is to what extent this has already happened, or may be continuing to happen now. This will depend on the timing and magnitude of the primary emissions 'pulse' to the atmosphere, the extent of ongoing (more diffusive) primary emissions, and the

potential for soils where HCB has been used in the past to supply the atmosphere. These issues will be explored in the following sections.

7.2 Global Environmental Budget

Significant quantities of HCB are present in the atmosphere, the surface oceans and the terrestrial environment. The volume of the accessible terrestrial environment of soils and vegetation is relatively small (effective depth 5-30 cm) compared to that of the atmosphere (approximately 8000m deep) and the oceans (effective depth of mixed layer 100m). However, the hydrophobic nature of HCB results in its preferential partitioning into soil and plant surfaces from water or air. Using some of the data compiled here, the current global mass balance of HCB in air, soil, water, sediment and plankton is estimated in the subsequent sections.

7.2.1 Air

Annex 25 shows HCB background air concentrations from recent studies. These values have been used to calculate average HCB air concentrations of 55 pg/m³ and 18 pg/m³ for the Northern and Southern Hemispheres, respectively. Assuming an atmospheric height of 8000m, and surface areas of $2.55 \times 10^8 \text{ km}^2$ for both the Northern and Southern Hemispheres, the mass of HCB in the air at any given time is estimated to be 112 t and 37 t for the two hemispheres, giving a total of 149 t.

7.2.2 Background Soil

Meijer *et al* (2003d) studied HCB concentrations in background surface (0-5 cm) soils collected in 1998 from 191 locations around the world. The global mean background soil HCB concentration was 0.68 ng/g dw (range 0.010-4.8 ng/g dw). The global burden of HCB in background soils was calculated to be 1020 t, of which 490 t was in the band 60-90°N, 410 t was in the band 30-60°N, and only 120 t was in the band 90°S-30°N (Meijer *et al*, 2003d). It is important to note that this calculation only includes the top 5 cm of soil. This may underestimate the mass of HCB in background soils.

7.2.3 Contaminated/Treated Soil

It has been suggested that the greatest atmospheric sources of HCB could be soils that were planted with treated seed. HCB was first introduced in 1945 as a fungicide for the seeds of onions, sorghum, and crops such as wheat, barley, oats and rye (see Section 2.2). HCB was applied as a dust that contained 10-40% active ingredient (FAO/WHO, 1970), and reported application rates range from 0.2 oz of HCB per bushel of seed (US EPA, 1991) to 1-3 ozs of 30% HCB dust per bushel (equivalent to 330-990 ppm on the seed, FAO/WHO, 1970). Importantly, the HCB was applied to the seed and was then planted into the soil, which makes it much less likely to evaporate than HCB that is sprayed on as a pesticide. However, there is limited information available about the amount of HCB that was used for this purpose.

To determine the amount of HCB currently present in directly contaminated (treated) soil, it is necessary to recreate the HCB-treated seed application history to work out the amount originally applied, and then use reported soil degradation rates to estimate the amount remaining now. The application history has been estimated assuming that HCB was used from 1945 until the date that it was banned in individual countries (see Table 3), in conjunction with the area of land that wheat (the main crop that HCB was used for treating) is grown on in each country (using FAO statistics for 2003). The assumptions were made that all seed was treated with HCB during this period, and that the area of land that wheat was grown on was the same as in 2003 in all years from 1948 until today. Countries for which we had no knowledge of the date when HCB was banned were excluded from the calculation. Figure 1 shows the history of seed treatment calculated in this fashion.

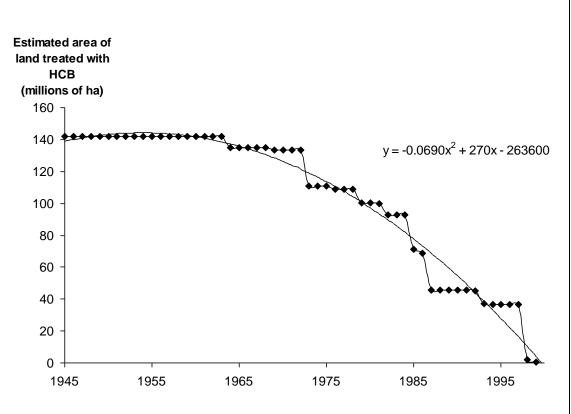


Figure 1: Estimated HCB wheat seed treatment history recreated using dates of approved use and FAO wheat cultivation land areas

This application history (scaled to a percentage of the maximum applied land area) has been used in conjunction with the global area of land with wheat grown on it (from FAO statistics for 1960-2000, with the years 1945-1959 assumed to be the same as 1960), a wheat seed application rate of two bushels per hectare, and a HCB application rate of 0.2 ounces per bushel (1 ounce = 28.38 g) to estimate the amount of HCB applied between 1945 and 2000.

The HCB present in soil has been subject to reduction each year using degradation halflives of 2.7 years, 5.7 years (range from Beck and Hansen, 1974) and 11.7 years (Meijer *et al*, 2001) in order to find the cumulative amount of HCB in the soil. The temporal trend of estimated HCB concentrations in contaminated soil under these three degradation scenarios is shown in Figure 2.

The amount of HCB present in contaminated soil in the year 2000 would be 1170 t, 5410 t and 17000 t, respectively, for the scenarios with half-lives of 2.7 years, 5.7 years and 11.7 years. Clearly, the actual degradation rate for HCB in soil would have a large effect on the amount of HCB remaining in contaminated soil. The figures produced in this manner are probably overestimates because the more recent seed application rate for HCB is probably much less than the estimate used. However, the amount of HCB estimated to be applied to the soil annually in the mid 1970s matches the figures of 1000-2000 tonnes/year reported by Courtney (1979), and the total amount of HCB applied is very similar to the global estimate of 100000 t (ATSDR, 1996).

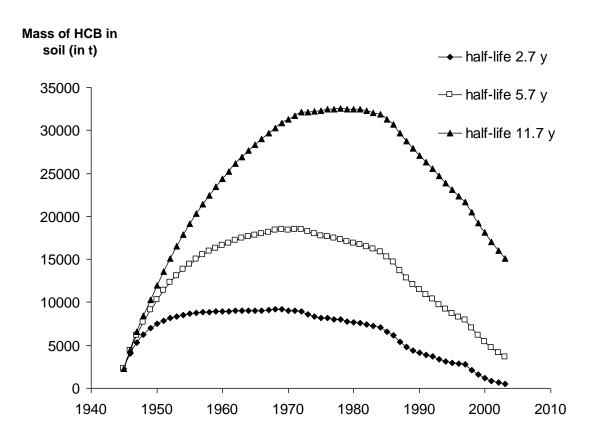


Figure 2: Estimated mass of HCB contained in treated agricultural soils after three degradation scenarios

7.2.4 Vegetation

Plants have a reasonably low bioconcentration factor (BCF) for HCB in comparison with other POPs, with reported values for BCFm (mass/mass, leaf/air BCF in ng/g dry leaf/ng/g of air) ranging from 1300-1900 (Bacci *et al*, 1990; Calamari *et al*, 1991) and values for log BCF (volume/volume, leaf/air BCF in ng/l wet leaf/ ng/l of air) ranging from 5.62-6.92 (Morosini *et al*, 1993; Horstmann and McLachlan, 1998). It has been suggested that the mass of a chemical in vegetation (in kg) can be approximated by the mass of lipid in the plant (in kg) * K_{OA} (the octanol/air partition coefficient) * concentration of the chemical in air (in kg/kg, Cousins and Mackay, 2001).

The mass of plant lipid can be estimated from the land area covered by vegetation (see Annex 26), the approximate phytomass in wet weight of foliage = area * 1 kg/m² (Cousins and Mackay, 2001), and plant lipid content is 1.2% on ww basis (Severinson *et al*, 1998, see Annex 26). Therefore the total mass of HCB in vegetation (in kg) is equal to the mass of plant lipid (1.559 x 10^{12} kg, from Annex 26) * K_{OA} (log K_{OA} at 15 °C is 7.34; Harner and Mackay, 1995) * C_{air} in kg/kg (40 pg/m³ global average, density of air is 1.225 kg/m³) = 1.11 x 10^{6} kg = 1114 t.

7.2.5 Surface Seawater

Levels of HCB in seawater are generally low, ranging from 27 pg/l in the Eastern Mediterranean, to 2 pg/l in the southern Atlantic Ocean (see Annex 27). However, the volume of the oceans is very large, and therefore oceans may be important sinks for HCB. Assuming that the air and the surface waters are at equilibrium, the concentration of HCB in the surface waters (C_W) can be estimated from air concentrations (C_A) using the dimensionless Henry's law constant (K_{AW}) from the equation:

$$C_{\rm W} = \frac{C_{\rm A}}{K_{\rm AW}}$$

The sea surface water HCB concentration has been estimated using the temperature corrected K_{AW} values of Ten Hulscher *et al* (1992) and the estimates of Northern and Southern Hemisphere air concentrations made previously (see Annex 28). The average temperature of the ocean surface waters is about 17°C. The average temperature of the rest of the ocean water, which makes up the majority, is between 0-3°C (CRC Handbook, 1980).

The HCB concentrations calculated assuming equilibrium partitioning are in good agreement with the measured values (see Annex 27). The average HCB water concentrations of 12 pg/l and 2.3 pg/l for the Northern and Southern Hemispheres were therefore used to estimate the mass of HCB in the surface oceans.

Booij and van Drooge (2001) found no difference in HCB concentration between the seasurface micro-layer (top 5mm or so) and the water column (3m depth) at a coastal location in the western Wadden Sea, and suggested that HCB in the ocean surface is well mixed. The ocean 'well mixed layer' continues to a depth of 100m on average (CRC Handbook, 1980). Using this value, total surface areas of $2.55 \times 10^8 \text{ km}^2$ for both the Northern and Southern Hemispheres, and values of 61% and 81% for the percentage of each hemisphere covered by oceans, the mass of HCB in the surface ocean is calculated to be 187 t and 47.5 t for the Northern and Southern hemispheres, respectively, giving a total of 234 t.

7.2.6 Deep Seawater

There are very few reports about the concentration of HCB in water below the surface mixed layer. Levels of HCB in seawater 1986-87 near the Canadian Archipelago were significantly lower (approximately 9 pg/l) 175m below the surface than between 0-60m (approximately 19 pg/l), possibly due to river input and exchange of the surface water with the North Atlantic and Bering Seas (Hargrave *et al*, 1988). For this reason, we have assumed that the deep water HCB concentration is half the mixed layer concentration, or 6 pg/l in the Northern Hemisphere and 1.1 pg/l in the Southern Hemisphere.

Using an average ocean depth of 3794m (CRC Handbook, 1980) minus the surface mixed depth of 100m, surface areas of 2.55×10^8 km² for both the Northern and Southern Hemispheres, and values of 61% and 81% for the percentage of hemisphere covered by oceans, the mass of HCB in the deep ocean is calculated to be 3450 t and 839 t for the Northern and Southern Hemispheres, respectively, giving a total of 4289 t. This is a very uncertain estimate, due to the slow mixing time for the deep oceans, and is probably an overestimate.

7.2.7 Plankton

Dachs *et al* (2002) have produced a method for estimating the mass of POPs in plankton using water concentration, chlorophyll a concentration and a plankton bioaccumulation factor BCF_m. The chlorophyll a concentration is used as an approximation for phytoplankton biomass according to the equation: phytoplankton biomass (in mg/l ww) = 0.15 * (chlorophyll a conc. in µg/l)^{1.2} (Kuusisto *et al*, 1998).

The average chlorophyll concentration is 8.8 mg/m³ in the Northern Hemisphere and 8 mg/m³ in the Southern Hemisphere (Dachs *et al*, 2002). Therefore the plankton biomass is 2.04 mg/l ww in the Northern Hemisphere and 1.82 mg/l ww in the Southern Hemisphere. The total plankton biomass (in g) can be calculated from (plankton biomass content in g/m²) * (mixed depth in m) * (surface area of ocean in m²) which gives 3.17×10^{10} t in the Northern Hemisphere and 3.76×10^{10} t in the Southern Hemisphere. The plankton HCB bioaccumulation factor BCF_m can be estimated with the equation:

 $Log BCF_m = 1.085 * Log K_{OW} - 3.770$

(Del Vento and Dachs, 2002)

which, using a Log K_{OW} of 5.5 for HCB, gives a BCF_m of 158 m³/kg. This compares reasonably well with a laboratory-determined BCF_m in algae of 740 m³/kg (Isensee *et al*, 1976). The plankton HCB concentration (C_P) in ng/kg can be calculated from:

$$C_{P} = BCF_{M} * C_{W}$$

(Del Vento and Dachs, 2002)

where C_W is the HCB water concentration in ng/m³. This equation gives values for the plankton HCB concentration of 1900 ng/kg in the Northern Hemisphere and 363 ng/kg in the Southern Hemisphere. Thus, the total mass of HCB in plankton (calculated from plankton biomass * HCB concentration) is 60.1 t in the Northern Hemisphere and 13.7 t in the Southern Hemisphere, giving a total of 73.8 t globally.

7.2.8 Coastal Shelf Sediments

A complex inventory calculation for PCBs in coastal shelf sediments was recently performed by Jönsson *et al*, using a large number (2880) of sediment concentrations, and information on the surface area of the world's sediment basins (2003). This exercise was performed as part of the GLOBALSOC project that also produced the global soil inventory (Meijer *et al*, 2003d). A similar undertaking is not possible for HCB, however, because of the limited amount of HCB sediment data in the literature.

We have made a rough estimate by comparing the soil inventories for HCB and PCB-28, and then using the sediment inventory for PCB-28 to approximate for HCB. For PCB-28 the global soil inventory was 190 t (Meijer *et al*, 2003d), and the global coastal sediment inventory was 463 t, comprising local 2.0 t, regional 58 t and remote 403 t (Jönsson *et al*, 2003). Using the HCB global soil inventory of 190 t (Meijer *et al*, 2003d), and assuming a similar HCB:PCB-28 ratio for sediments, gives a global coastal sediment inventory of approximately 2500 t, comprising local 10.7 t, regional 311 t and remote 2163 t.

Using the areas of the world's sediment basins and a rearrangement of equation 1 from Jönsson *et al* (2003), the sediment HCB concentrations that this represents can be calculated. The results give an average HCB sediment concentration of 1.5 ng/g on a dry weight basis, comprising local 20.5 ng/g, regional 23.4 ng/g, and remote 1.3 ng/g. Looking at reported values in Annex 29, these concentrations are perhaps an order of magnitude too big, and therefore this inventory is likely to be a considerable overestimate.

7.2.9 Deep Ocean Sediment

The amount of HCB that is in deep ocean sediment can be estimated using the equations of Dachs *et al* (2002), which calculate the sinking rate of organic matter from the mixed surface layer into the deep ocean layer. The sinking organic matter flux, F_{OM} (in ng m⁻²d⁻¹) is estimated from:

 $F_{OM} = 1.8^{*} F_{OC}$

Dachs et al (2002)

with the flux of organic carbon, F_{OC} (in ng m⁻²d⁻¹) estimated from chlorophyll concentration (in mg m⁻³) according to:

$$Log F_{OC} = 2.09 + 0.81 Log(Chl)$$

Dachs et al (2002)

Using chlorophyll concentrations of 8.8 mg m⁻³ for the Northern Hemisphere and 8 mg m⁻³ for the Southern Hemisphere (from Dachs *et al*, 2002) gives F_{OC} values of 720 ng m⁻²d⁻¹ for the Northern Hemisphere and 660 ng m⁻²d⁻¹ for SH. The F_{OM} is therefore calculated to be 1290 ng m⁻²d⁻¹ for the Northern Hemisphere and 1190 ng m⁻²d⁻¹ for the Southern Hemisphere. The flux of HCB out of the mixed surface layer into the deep ocean layer, F_{SINK} (in ng m⁻²d⁻¹), is calculated from:

$$F_{SINK} = F_{OM} * C_{P}$$

Dachs et al (2002)

where CP is the particle concentration (in kg/kg). Using the plankton HCB concentration of 1900 ng kg⁻¹ in the Northern Hemisphere and 363 ng kg⁻¹ in the Southern Hemisphere calculated earlier, F_{SINK} is calculated to be 2.4 pg m⁻²d⁻¹ in the Northern Hemisphere and 0.43 pg m⁻²d⁻¹ in the Southern Hemisphere. The mass of HCB globally sinking out of the surface ocean layer into the deep sea, M_{SINK} (in ng/year) is calculated from:

```
M_{SINK} = F_{SINK} * Surface area of ocean (in m<sup>2</sup>) * 365
```

```
Dachs et al (2002)
```

Therefore, using total surface areas of $2.55 \times 10^8 \text{ km}^2$ for both Hemispheres, and values of 61% and 81% for the percentage of hemisphere covered by oceans, M_{SINK} is 138.9 kg y⁻¹ in the Northern Hemisphere and 32.7 kg y⁻¹ in the Southern Hemisphere. Assuming that all of this reaches the deep sea sediment layer, and that sediment accumulated HCB at the

same rate between 1945 and 2000, the amount of HCB in deep sediment is 7.64 t in the Northern Hemisphere and 1.8 t in the Southern Hemisphere, or a total of 9.4 t. This may be a considerable underestimate, since the plankton concentrations will probably have been higher than the values used for most of the 55-year period.

On the other hand, assuming that all the HCB on particles leaving the mixed layer reaches the deep-sea sediment is likely to be incorrect. When vertical fluxes of particle-bound HCB in the Mediterranean Sea were analysed in 1981 by Fowler *et al* (1986), the vertical flux of HCB to a depth of 100m averaged 59 pg cm⁻²year⁻¹, whereas the flux to sediments at 250m averaged 7.3 pg cm⁻²yr⁻¹ (Fowler *et al*, 1986). This indicates that as much as 87% of the particle-associated HCB is consumed, re-dissolved or degraded before burial into sediments.

7.2.10 Dominant Environmental Sinks for HCB

The HCB inventory estimates for the various environmental compartments are summarised in Annex 30, which includes three values for contaminated soil based on the three different estimated half-lives used for the HCB. The total mass of HCB currently in the environment ranges from 10000-26000 t, depending on the estimate for contaminated soil. Interestingly, vegetation contains roughly the same amount of HCB as the top 5cm of background soil, which is in line with the similarities between Maximum Reservoir Capacity (MRC) of soil and vegetation noted by Dalla Valle *et al* (2004), although their calculation only included the top few millimetres of soil.

7.2.11 Multimedia model predictions of HCB distribution

The environmental fate of HCB was investigated by MacLeod and Mackay (1999) using a simple equilibrium criterion model (EQC) with a land area of 90% and a water area of 10%. When HCB is emitted to air, as most current emissions are, at steady state they estimated 27% is in air, 1% in water, 62% in soil and 10% in sediment. When HCB is emitted to soil, which historical agricultural emissions mostly were, at steady state 0.02% is in air, 0.006% in water, 99.9% in soil and 0.09% in sediment. Finally, when HCB is emitted to water, at steady state 1% is in air, 6% in water, 2% in soil and 91% in sediment. The estimates made above will reflect an unknown proportion of emissions to air, water and soil, over an area with much greater water coverage so these numbers are difficult to compare with each other. The EMEP-MSCE hemispheric POP model (with roughly 60% water and 40% land coverage), ran using the 1990 European emissions of Pacyna *et al.* (1999), predicts that after a year 25% of emitted HCB is in air, 44% in seawater, 20% in soil, 4% in vegetation and 7% in forest litter (Malenichev *et al.*, 2002).

When the Pacyna historical emissions are used in a European model (with roughly 47% water and 53% land coverage) and ran to a steady state, 89 % of total HCB content in the environment ends up in seawater, 8 % in soil and 2.3 % in air (Shatalov *et al.*, 2001). These predictions should be more realistic since they contain long-term emissions and larger water coverage. In comparison, the results from our calculation, taking the middle contaminated soil estimate (half-life of 5.7 years), predict that soil contains 44%, seawater 31%, sediment 17% and air 1% of the HCB currently in the environment. The results of this last model are clearly very different from the estimates obtained in the mass balance calculation, however the comparison between a European model and a global inventory is meaningless. Unfortunately, because of the way the mass balances in treated soil, vegetation and sediment have been calculated, it is not possible to alter the scale of our estimates down from a global to a European level, so a more appropriate comparison cannot be made.

7.3 Dominant loss processes for HCB in the environment

A summary of the range of different environmental degradation rates for different media from Section 3 is shown in Annex 31. It is difficult to know which values to assign to a medium as an 'average' degradation rate out of the reported rates.

For air, the measured hydroxyl-reaction degradation rate of Brubaker and Hites (1998) has been selected over estimated values for this property (i.e. those reported in Howard *et al.*, 1991; Kwok and Atkinson, 1995). For soils, a wide range of half-lives has been reported, dependent on whether conditions are aerobic or anaerobic, and so a value at the high end of the aerobic range and low end of the anaerobic range has been chosen. For the moment the assumption is made that all of this loss is actual transformation to another chemical. For sediments there is a very big difference between values reported, with half-lives ranging from days to years, and so an intermediate value of 1.7 years has been selected. This is considerably lower than the 6.3 year half-life estimated by Mackay *et a*l (1992).

For surface water, a half-life of 4.2 years was chosen, which is central in the range reported by Howard *et al* (1991). It is possible that this half-life will lead to an overestimation of the degradation of HCB in water, since degradation is not considered to be important for the removal of HCB from water (Mill and Haag, 1986). For deep ocean water, an arbitrary value of twice the surface water half-life has been used, but this would be an over-estimate if photolysis were the only breakdown process in the water column. No degradation rates are available for HCB in vegetation. All loss processes will obviously be highly variable across the globe, depending on temperature and other environmental features.

As mentioned above, it is important to remember that the reported half-lives may not necessarily reflect actual degradation rates. This is because other processes such as volatilisation and desorption have not been excluded or, in the case of sediments, experiments may have been carried out with artificially high HCB sediment concentrations or using pre-adapted HCB degrading cultures.

These degradation rates have been combined with the estimated HCB inventory from the global mass balance section (using the contaminated soil value estimated using a half-life of 5.7 years) to estimate the amount of HCB that is being removed from the environment currently (see Annex 31). In the Annex, the 'average' mass of HCB degraded is based on the 'average' loss half-life, and the range is calculated using the same inventory but the full range of reported degradation rates.

The greatest losses occur from sediment and soil, with losses in water of less importance and losses in air insignificant. The total amount of HCB that will be lost in the year that the HCB inventory represents is estimated to be 2260 t (range 760-5300 t). This is considerably larger than Bailey's global emission estimate of 23 tonnes/year (Bailey, 2001) and suggests that levels in the environment will continue to fall. However, we should point out that this calculation contains a number of assumptions and uncertainties. For example, the amount estimated in this document to be lost from soil by 'degradation' will however include a significant proportion that is actually volatilised, since these two phenomena are not distinguished in experiments that measure loss rates of HCB from soil. Whereas biodegradation completely removes HCB from the environment, volatilisation leads to continued existence of HCB in a different environmental compartment. This volatilisation from soil may have an important effect on levels and trends in these other compartments.

Using the environmental fate predictions for the environmental distribution of HCB a year after emission calculated by Malenichev (2002), it is possible to estimate the amount of HCB added to the different environmental compartments annually. Using this method, of the 23 t emitted, 25% (6 t) will remain in air, 20% (5 t) will deposit to soil and 44% (10 t) will deposit to water. Thus the amount of the annual emission that is added to air is less than the 60 t estimated to be degraded, and therefore re-emission of HCB from soil is needed to maintain contemporary air concentrations. The 10 t added to water is also less than the 39 t estimated to be degraded in surface water, and if this degradation rate is to be believed, levels here will also continue to decline. Importantly, the 10 t that is estimated to be added to soil is greatly exceeded by the amount 'degraded' (~800 t), suggesting that a significant decrease in soil concentrations should be observed.

7.4 Temporal Trends In Observed Environmental HCB Concentrations

Levels of HCB in the environment have declined significantly since emissions of HCB were reduced. The following section reviews the rates of decline that have been found in various media from many locations over the past 30 years.

7.4.1 Air

Peak concentrations at Spitsbergen in the Arctic were measured in the 1980s, when sampling first began (Pacyna and Oehme, 1988), and reported levels in 2001 are 75% lower (EMEP, 2003). In the Great Lakes, peak concentrations occurred in the late 1970s and early 1980s, with a significant decline observed by the Integrated Atmospheric

Deposition (IADN) Program between 1990 and 1995 (Cortes *et al*, 1998). The atmospheric half-lives for HCB calculated from Great Lakes air concentration data from the early 1990s ranged from 3.3 years at Sleeping Bear Dunes to 12 years at Eagle Harbour (Cortes *et al*, 1998).

Cortes *et al* (1998) estimated disappearance times for HCB in the Great Lakes using these atmospheric half-lives and the assumption of first order decay. Cortes and Hites (2000) improved the method of calculating these half-lives, and produced revised (longer) atmospheric half-life values ranging from 7.7 years at Sleeping Bear Dunes to 14 years at Eagle Harbour. More recently, Buehler *et al* (2004) reported on the IADN data up to the year 2001. They found that over this longer time period half-lives, calculated using a multiple linear regression model, were much longer ranging from 15 years at Sleeping Bear Dunes to 29 years at Eagle Harbour (Buehler *et al.*, 2004). The Great Lakes region of North America was acting as a source of HCB to the atmosphere prior to 1998, but since then the net flux is believed to be from the atmosphere to this area (IADN, 1998). This trend suggests that following the reduction in HCB usage, air-water equilibrium is being approached for HCB in this region.

7.4.2 Rain

The Great Lakes rainfall concentration data show a significant trend of decreasing levels of HCB. HCB concentrations decreased in the Great Lakes region by 97% between 1978 and 1983 (Eisenreich *et al*, 1981; Strachan, 1985). Between 1988 and 1994, individual Lakes had differing trends, with rainfall levels in Lakes Superior and Erie decreasing by 31% and 63% respectively, whereas rainfall levels in Lake Ontario approximately doubled (Chan *et al*, 1994; Hoff *et al*, 1996).

7.4.3 Snow

Temporal trends for HCB have been studied using dated ice cores collected from the Lys glacier in the Swiss/Italian Alps in 1996 (Villa *et al*, 2003a). Concentrations were below the detection limit between the 1960s to late 1970s, after which concentrations increased, peaking in the mid-1980s, and then decreasing until the early 1990s. These cores probably reflected European rather than global trends. Donald *et al* (1999) looked at levels of HCB in a Greenland glacier as a means for determining historical snow deposition.

Concentrations of HCB in precipitation increased from 1959 to 1995 at a relatively constant rate, about 0.34 pg/l/year. The maximum concentration of 0.05 ng/l was recorded in snow from 1994. The mean concentration for the 1990s was 0.011 ng/l, suggesting that annual deposition was about 3.3 ng/m², a rate about 100 times lower than accumulation rates in the 1980s in peat bogs of eastern North America where the maxima occurred in 1970 (Rapaport and Eisenreich, 1988).

It is important to note that there are uncertainties over the reliability of snow/ice cores as a record of POPs deposition. However, trends for HCB in fresh snow from the Arctic also show increasing concentrations in recent times. Levels in the Agassiz Icecap, Ellesmere Island, Northern Canada increased by a factor of 10 between 1985-86 and 1989-90 (Barrie *et al*, 1997), and levels increased in other Arctic locations by factors of 3-8 between 1986-87 and 1994 (Gregor and Gummer, 1989; Barrie *et al*, 1997).

7.4.4 Water

Temporal trends for HCB in rivers show declines in a number of locations. However, levels of HCB in historically contaminated rivers remain high, despite the cessation of major emissions, which indicates that remobilisation of residual HCB from contaminated sediments is occurring. Concentrations of HCB in the Rhine River were historically very high, but fell by 90% between 1970 and 1984 from 140 ng/l to <10 ng/l (Greve, 1986), and by 99% between 1972 and 1990 from 100 ng/l to 1 ng/l (Beurskens *et al*, 1993). Levels of HCB in the Niagara River fell by over 50% between 1992 and 1998 (Williams *et al*, 2000) and levels of HCB in the nearby Great Lakes fell by 25-83% between 1980 and 1992 (Stevens and Nielson, 1989; Oliver and Nicol, 1982; Hoff *et al*, 1996). There are no data showing temporal trends for HCB in seawater.

7.4.5 Sediment

Fox *et al* (2001) looked at dated sediment cores from the Mersey estuary in the UK. HCB showed three peaks: a small peak beginning around 1900 corresponding with the

beginning of chlorination of benzene on Merseyside, a sharp peak beginning around 1940 corresponding with the peak of HCB pesticide production on Merseyside, and a lower broad peak in the 1960s probably as a result of HCB by-product manufacture.

Levels of HCB in sediment have decreased since 1970 by more than 95% from the last peak to the present day (Fox *et al*, 2001). Temporal trends for HCB have also been studied in dated sediment cores from the central Venice lagoon (Marcomini *et al*, 1999). In one core, levels were declining with time, but in two others, cores showed a continued increase over time.

In the Great Lakes, levels of HCB in Lake Erie sediments decreased significantly over the period 1971-1997 from an average of 5.7 ng/g dry weight to 1.6 ng/g dry weight (Marvin *et al*, 2004b). Peak levels of HCB in sediment cores from Canadian mid latitude lakes consistently occurred in layers from the 1970s in all lakes studied (Muir *et al*, 1995a).

In contrast, peak levels in sediments from Lake Ontario date from the 1960s (Durham and Oliver, 1983; Eisenreich *et al*, 1989; Oliver *et al*, 1989), which corresponds with the period of peak chlorobenzene production in the US. Sedimentary core studies in the St. Lawrence River have shown a decline in HCB contamination (by a factor of 5-10) since its production was discontinued in the 1970s (Carignan *et al*, 1994).

In sediment cores from the Gulf of Alaska, HCB levels rose in the 1960s, reaching a peak in the 1970s, before beginning a gradual decline in the 1980s (Iwata *et al*, 1994a). HCB first appears in sediment cores from Greenland lakes in layers from the 1960s (Malmquist *et al*, 2003). Peak levels varied from the 1970s to 2000s in the different lakes, and are therefore later than peak levels reported in North America.

This is evidence for delayed deposition of HCB away from source areas. In Lake Manzala in Egypt, levels of HCB in sediment cores increased rapidly from the early 1960s to a maximum in the 1980s, whereas in Nile River sediments HCB concentrations continue to increase steadily to the present day (Yamashita *et al*, 1997).

7.4.6 Soil

Information on temporal trends for HCB in soils is scarce. From studies of dated peat cores from eastern North America, HCB levels showed a slow increase from 1915 to 1945, followed by a more pronounced increase to a peak in 1967. The concentrations then dropped off sharply by 50% by the mid-1970s, with levels then remaining fairly stable for the next decade (Rappaport and Eisenreich, 1988). These changes mirrored US chlorobenzene production levels.

In archived UK background soils, the peak concentration was measured over a long period from the late 1960s and early 1970s to the early 1980s (Meijer *et al*, 2001). Levels of HCB in these soils decreased by between 65% and 75% from the late 1980s to the early 1990s.

7.4.7 Vegetation

There are no reported incidences of vegetation being used to determine temporal trends for HCB in the environment.

7.4.8 Biota

7.4.8.i Shellfish

High levels of HCB were measured by Connor *et al* (2001) in mussels in the Mersey Estuary in the UK in 1994. This area is close to a number of industrial sources of HCB, in particular the UK chlor-alkali industry. However, levels fell by 70% between 1994 and 1998, probably as a result of legislation to reduce the discharges of HCB into the environment. Levels of HCB in Boston Harbour also decreased between 1992 and 2001 (Lefkovitz *et al*, 2002). Levels of HCB in mussels from the coast of Spain showed an order of magnitude decrease over the period 1980-92 (Sole *et al*, 1994). Similarly, Villeneuve *et al* (1999) reported that levels of HCB in mussels from the North-Western Mediterranean had fallen by more than 90% between 1973 and 1989.

7.4.8.ii Fish

Monitoring of fish in Lake Storvindeln and Abiskojaure in Northern Sweden has shown that declines in levels of HCB in pike and roach have occurred in these Arctic locations (Bignert *et al*, 1998; 2004). Significant decreases have also been observed in cod and herring from the West Coast of Sweden (Bignert *et al*, 2004). However, HCB levels in three species of Antarctic fish did not change significantly between 1987 and 1996, although slight declines were noted (Weber and Goerke, 2003).

Long term monitoring of HCB in fish has been carried out in the Baltic since the 1970s (Bignert *et al*, 1998; Falandysz, 1984; Falandysz *et al*, 1997). Kannan *et al* (1992a) looked at levels of HCB in cod liver oil from the southern part of the Baltic over the period 1971-1989. A slow, consistently downward trend was observed during the study period. The maximum concentration of 460 ng/g was recorded in 1973 and 1974, and this value was approximately three times higher than the value in 1989.

The slow rate of reduction indicates the high environmental stability of HCB and suggests ongoing emissions. Decreases were also observed throughout the early 1990s, but concentrations levelled off in the late 1990s (Bignert, 2002a). Some areas appear to have reached a steady state of HCB contamination, indicating a continuous input of this compound (Falandysz, 2000, Falandysz *et al*, 1994; Falandysz *et al*, 2000b; Sinkkonen and Paasivirta, 2000).

In contrast, de Boer (1989) found HCB concentrations to be stable in the North Sea over the period 1977-1987, and Haarich *et al* (2002) reported that between 1987 and 1999, levels actually increased in some areas of the North Sea, whereas other areas showed no change or recorded decreases. Increases tended to occur near estuaries of contaminated rivers such as the River Elbe (Marth *et al*, 2000), which suggests that historical contamination is being re-mobilised from river sediments and moving downstream into the North Sea.

7.4.8.iii Birds

Levels of HCB in herring gull eggs in the Great Lakes fell dramatically between 1974 and 2001, by between 90% and 98% (Weseloh *et al*, 2002). Decreases of 71%, 89% and 98%, respectively, were also observed in the St Lawrence, Niagara and Detroit Rivers (Weseloh *et al*, 2002). Levels of HCB in the Canadian Arctic in birds eggs also fell between 1987 and 1998, by between 40% and 65%, depending on bird species (Braune *et al*, 2001). Levels of HCB in common murre eggs from Alaska, however, remained stable between 1973-76 and 1999-2000, in contrast to other OCs that significantly decreased (Pol *et al*, 2004).

Results from the German Environmental Specimen Bank (ESB), which included 10 years of herring gull eggs collected in the North and Baltic Seas (Marth *et al*, 2000) showed that levels decreased at Heuwise in the Baltic Sea and Mellum in the North Sea, but increased at Trischem, another site in the North Sea, near the River Elbe. In another study, temporal trends of HCB levels in common tern and oystercatcher eggs over the period 1991-2000 showed an increase in the River Elbe and one other site influence by the River Rhine, whereas other sites in the Wadden Sea either showed no trend or a slight decrease (Becker *et al*, 2001). Discharges of HCB from the River Elbe into the Wadden Sea have also shown a recent increase (Becker *et al*, 2001).

Temporal trends over the longer period 1981-2000 show significant decreases at all Wadden Sea sites, with the predominant changes occurring in the late 1980s and early 1990s (Becker *et al*, 2001). Similarly, levels of HCB in guillemot eggs in the Baltic Sea fell at a rate of 9% per year between 1979 and 2000 (Bignert, 2002a). In the Barents Sea, levels of HCB in herring gull eggs fell by 60% between 1979 and 1983, but remained relatively constant between 1983 and 1993 (Barrett *et al*, 1996).

Significant declines were found, however, over the period 1983-93 in levels of HCB in six of the seabird species breeding in northern Norway (Savinova *et al*, 1995). HCB levels in black guillemots in Iceland decreased slowly between 1976 and 1996, with a $t_{1/2}$ of 16.1 years (Ólafsdóttir *et al*, 2005). It was hypothesised that in this area far away from sources, the observed levels reflected proximity to an equilibrium between the long-range transport and the natural breakdown rate of the chemicals.

7.4.8.iv Marine Mammals

Temporal trends for HCB contamination in marine mammals have been reported. Hobbs *et al* (2001) found that levels of HCB in blubber of fin whales fell by 60% between 1971 and 1991 of the coast of Eastern Canada. Levels of HCB in striped dolphins from the North-Western Pacific, near Japan, also decreased between 1978 and 1986 (Lognathan *et al*, 1990). Similarly, levels of HCB in harbour seals from Puget Sound, Washington, US, fell by 40% between 1984 and 1997 (Calambokidis *et al*, 1999). Although levels of HCB in ringed seals from Holman in the western Canadian Arctic remained relatively constant over the period 1972-81, HCB burdens fell by 40% to 50% between 1981 and 1991 (Addison and Smith, 1998).

These temporal trends are consistent with changes in the production and use pattern of HCB. However, there are many studies that show levels of HCB remaining unchanged in marine mammals. Levels of HCB in beluga whales from Hudson Bay remained unchanged between 1966 and 1986 (Muir *et al*, 1990a), and showed no trend in female belugas from the St. Lawrence Gulf from 1986 to 1994 (Muir *et al*, 1996b). Levels of HCB in harbour and grey seals in St. Lawrence Gulf also remained constant between 1989 and 1996 (Bernt *et al*, 1999), and levels in grey seal near Sable Island, North-Western Atlantic, did not change between 1984-94 (Addison and Stobo, 2001). Similarly, Muir *et al* (2000) found no significant change in HCB concentration in Greenland Walrus between 1978 and 1988, and levels of HCB were stable in minke whale from Antarctica between 1984-93 (Aono *et al*, 1997).

7.4.8.v Reptiles

Bishop *et al* (1996) used eggs from common snapping turtles to illustrate that levels of HCB in the Great Lakes fell by 50% between 1981 and 1991.

7.4.8.vi Terrestrial Animals and Foodstuffs

In most countries, the HCB concentration in food declined from the mid-1970s to the mid-1990s (IPCS, 1997). In Germany, levels of HCB in cows' milk peaked in 1974, with levels declining rapidly by 85% by 1978 (Nijhuis and Heeschen, 1986). Levels of HCB in adipose tissue in cattle and pigs from Sweden fell by 38% and 64% between 1991 and 1997 (Glynn *et al*, 2000a). Levels of HCB in polar bears decreased between the 1980s and 1990s, but levels remained constant from 1991-94 (Bernhoft *et al*, 1997).

7.4.9 Humans

Monitoring studies have been used to investigate temporal trends in HCB concentrations in human tissues. In Germany, levels of HCB increased in milk from 1975-80 by 250%, but then decreased by 30% by 1984 (Nijhuis and Heeschen, 1986). Levels decreased further to 40% of 1984 values by 1995 (Ott *et al*, 1999). A big decline in HCB levels in adipose tissue of German people was also observed, with concentrations decreasing by 90% between 1983 and 1998 (Lackmann, 2002).

Sweden has witnessed a clear decline in the levels of HCB detected in breast milk since use of HCB as a fungicide was banned in 1980, with levels in 1997 down by 95% from 1972 (Lundén and Norén, 1998; Norén and Meironyte, 2000). Norway experienced a similar decrease, with levels of HCB in breast milk dropping by 65% between the mid-1970s and early 1990s (Johansen *et al*, 1994). Similarly, the burden of HCB in adipose tissues of the population of the Netherlands decreased by 60% between 1975 and 1986 (Greve and van Zoonan, 1990). In the Czech Republic, HCB levels in human milk decreased by 65% between 1975 and 1983 (Uhnák *et al*, 1986), and by 50% from 1994 to 2000 (Čajka and Hajšlová, 2003).

In Japan, levels of HCB in adipose tissue fell by 50% between 1976 and 1981 (Mori *et al*, 1983). HCB levels have been monitored from 1980-1998 in human breast milk obtained from Osaka Prefecture, Japan (Konishi *et al*, 2001). Concentrations showed a slight increase at the beginning of the 1980s and then decreased by 75% by 1998.

In the US, levels of HCB in human adipose increased between 1974 and 1976, but then declined steadily between 1976 and 1983 (Kutz *et al*, 1991). In Canada, levels of HCB in milk decreased by 50-75% between 1975 and 1992 (Craan and Haines, 1998). Levels of

HCB in umbilical cord blood collected from new-borns in the St. Lawrence River Region of Canada fell at a rate of 12% a year between 1993 and 2000 (Dallaire *et al*, 2002).

Results of most studies on the levels of HCB in human tissues over time clearly indicate that exposure of the general population to HCB declined from the 1970s to the mid-1990s in many locations. However, an investigation in Changsha, China, showed that HCB concentration of human breast milk had increased by 60% over 10 years (Li, 2002).

7.4.10 Summary

The consistent downward trend in the environment over the past 20 years suggests historic deposits of HCB are being depleted and HCB is being removed from the environment. Temporal trends of HCB in the environment vary, dependent on time period measured, media studied and study location, with peaks occurring in the 1960s (Durham and Oliver, 1983; Rappaport and Eisenreich, 1988; Eisenreich *et al*, 1989; Oliver *et al*, 1989; Fox *et al*; 2001), 1970s (Nijhuis and Heeschen, 1986; Kutz *et al*, 1991; Kannan *et al*, 1992; Muir *et al*, 1995a; Barrett *et al*, 1996) and 1980s (Yamashita *et al*, 1997; Konishi *et al*, 2001; Villa *et al*, 2003b). The only places that do not have a consistent downward trend are in China, where HCB is still manufactured (Li, 2002), in certain polar locations (Aono *et al*, 1997; Bernt *et al*, 1999; Malmquist *et al*, 2003), and in estuaries of historical souce regions (Marth *et al*, 2000, Becker *et al*, 2001), which are presumably affected by catchment run-off and remobilisation of contaminated sediments. Marine mammals also often show no consistent upward or downward trends.

Wania and Mackay (1995) predicted that the degradation half-life of HCB would vary in different regions, with half-lives of 0.63 years (230 days) in tropical/subtropical regions, 1.94 years (708 days) in temperate/boreal regions, and 6.28 years (2292 days) in polar regions. There is insufficient data from any single medium to test whether the slope of the decline is steeper in lower latitudes compared with higher latitudes (Wania and Mackay, 1996).

However, the fact that sediment and ice cores and precipitation in the Arctic show an increase in HCB concentration, as opposed to the general decreasing trend suggests that the poles are still acting as sinks in the global movement of HCB (Donald *et al*, 1999; Malmquist *et al*, 2003; Barrie *et al*, 1997). Air concentrations have declined, but again there is insufficient evidence to suggest that this is strongly latitudinally dependent, probably because atmospheric mixing and advection ensure reasonable homogeneity in background air concentrations.

Loss half-lives have been calculated from a number of the temporal studies, and these are shown in Annex 32. The average half-life from all the studies in this Annex is nine years. In many of these studies, the half-lives are longer than 'average' degradation half-lives. This is probably because HCB was still being emitted during these periods and therefore at this time the amount being degraded will be countered by additional emissions to the environment.

As emissions have significantly decreased since the 1970s, loss half-lives should be shorter for more recent studies because the proportion of the loss rate taken up with degrading newly emitted chemicals will be less. This phenomenon is apparent from a number of the studies reported in Annex 32, which do have shorter half-lives for periods which begin more recently. Although HCB emissions have decreased throughout the world, the rate of decrease has slowed markedly since 1990. The average half-life of the seven studies whose period only covers the 1990s is five years.

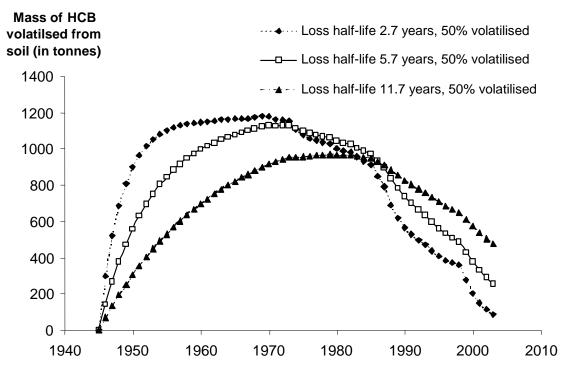
8 Re-emission of HCB from Soil

As discussed in Sections 2.8 and 7.3, some of the HCB measured in the atmosphere is thought to come from volatilisation of 'old' HCB in the soil from past contamination (Bailey, 2001). The amount estimated as being lost from soil by 'degradation' in Section 7.2.3. may include a significant proportion that is volatilised, since these two phenomena are not easily distinguished in experiments that measure loss of HCB from soil.

It is possible to estimate reconstruct the trends of HCB re-emission from treated soil, using the trends of HCB concentration in treated soil shown in Figure 2, and assuming that a proportion of the amount previously assumed to be 'degraded' is actually volatilised. We have reconstructed these trends using different scenarios. Firstly we assigned an arbitrary percentage (50%) that we assumed to be volatilised, and looked at the different 'degradation', or in this case 'loss', rates (2.7 yrs, 4.7 years and 11.7 years). Secondly we selected a single 'loss' rate (half-life 5.7 years) and 3 different values for the percentage that is re-volatilised (30%, 50% and 70%). Figures 9 and 10 show the results of these calculations.

The timing of the peak of soil HCB emission varies according to half-life from 1970 to 1980, with the peak for the longest half-life scenario latest (see Figure 3). At its peak, the amount of HCB emitted from soil was in the hundreds to thousands of tonnes per year, which would have made it a significant source of HCB to the environment. However, the amount of HCB being emitted from contemporary soil is much lower now than at the peak period irrespective of what fraction is assumed to be volatilised (see Figure 4), so the size of this secondary source of HCB to the environment has possibly declined as much as primary emissions. Indeed, only a small amount of re-emission of HCB from soil to air is required to maintain contemporary air concentrations under the current primary emission scenario.

Figure 3. Estimated historical emissions of HCB from treated soil using three degradation rates that incorporate a fraction (50%) that is volatilised rather than degraded.



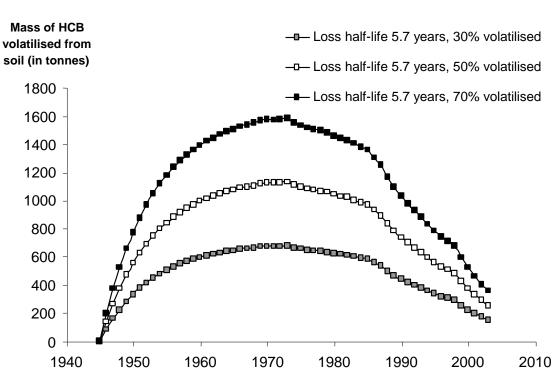


Figure 4. Estimated history of emission of HCB from treated soil using a 'degradation' half-life of 5.7 years, with a varying fraction (30%, 50% and 70%) that is volatilised rather than degraded.

9 Conclusions

There is much evidence that HCB is subject to global re-distribution in the environment, and to cold condensation (Muir *et al*, 1995a; Blais *et al*, 2003). It has been suggested that because of the general HCB decrease, and similar HCB concentrations in North Sea and Antarctic fish (Weber and Goerke, 1996), then the global distribution of HCB could be close to equilibrium (Aono *et al*, 1997).

However, the increasing levels of HCB in some Arctic media, and the wide variation of HCB concentrations of background soils and sediments, suggest that this is not the case. The combination of a mass balance calculation, existing multimedia fate models and reported degradation rates, suggests that the greatest losses of HCB in the environment occur from sediment and soil, with losses in water of less importance and losses in air insignificant. Levels of HCB in air and water will probably continue to decrease at a slow rate, whereas levels in soil will continue to decrease significantly, either by degradation or re-volatilisation.

10 References

Abassy, M.S.; Ibrahim, M.Z.; Abu El-Amayem, M.M. (1999) Occurrence of pesticides and polychlorinated biphenyls in water of the Nile river at the Estuaries of Rosetta and Damiatta Branches, North Delta, Egypt. J. Environ. Sci. Health B34, 255-267.

Abassy, M.S. (2000) Pesticides and polychlorinated biphenyls drained into North coast of the Mediterranean Sea, Egypt. Bull. Environ. Contam. Toxicol. 64, 508-517.

Abbasy, M.S.; Ibrahim, H.Z.; Abdel-Kader, H.M. (2003) Persistent organochlorine pollutants in the aquatic ecosystem of Lake Manzala, Egypt. Bull. Environ. Contam. Toxicol. 70, 1158-1164.

Abbott, D.C.; Collins, G.B.; Goulding, R.; Hoodless, R.A. (1981) Organochlorine pesticide residues in human fat in the United Kingdom 1976-7. Br. Med. J. 283, 1425-1428.

Abd-Allah, A.M.; Abbas, M.M. (1994) Residue levels of organochlorine pollutants in the Alexandria Region, Egypt. Toxicol. Environ. Chem. 41, 39-247.

Abd-Allah, A.M. (1999) Organochlorine contaminants in microlayer and subsurface water of Alexandria Coast, Egypt. J. AOAC Int. 82, 391-398.

Addison, R.F.; Smith, T.G. (1998) Trends in organochlorine residue concentrations in ringed seal (*Phoca hispida*) from Holman, Northwest Territories, 1972-91. Arctic 51, 253-261.

Addison, R.F.; Stobo, W.T. (2001) Trends in organochlorine residue concentrations and burdens in grey seals (*Halichoerus grypus*) from Sable Is., NS, Canada, between 1974 and 1994. Environ. Pollut. 112, 505-513.

Aguilar, A.; Borrell, A.; Reijnders, P.J.H. (2002) Geographical and temporal variation in levels of organochlorine contaminants in marine mammals. Mar. Environ. Res. 53, 425-452.

Ahling, B.; Bjorseth, A.; Lunde, G. (1978) Formation of chlorinated hydrocarbons during combustion of poly(vinyl chloride). Chemosphere, 10, 799-806.

Ahmad, S.; Ajmal, A.; Nomani, A.A. (1996) Organochlorines and polycyclic aromatic hydrocarbons in the sediments of Ganges River (India). Bull. Environ. Contam. Toxicol. 57, 794-802.

Alawi, M.A.; Ababneh, M. (1991) Residue analysis of chlorinated pesticides in Jordanian human adipose tissues. Anal. Lett. 24, 1897-1911.

Alawi, M.A.; Ammari, N.; Al-Shuraiki, Y. (1992) Organochlorine pesticide contaminations in human milk samples from women living in Amman, Jordan. Arch. Environ. Contam. Toxicol. 23, 235-239.

Alawi, M.A.; Tamimi, S.; Jaghabir, M. (1999) Storage of organochlorine pesticides in human adipose tissues of Jordanian males and females. Chemosphere 38, 2865-2873.

Albers, J.M.C.; Kreis, I.A.; Liem, A.K.D.; van Zoonen, P. (1996) Factors that influence the level of contamination of human milk with polychlorinated organic compounds. Arch. Environ. Contam. Toxicol. 30, 285-291.

Albert, L.; Vega, P; Portales, A. (1981) Organochlorine pesticide residues in human milk samples from Comarca Lagunera, Mexico, 1976. Pestic. Monit. J. 15, 135-138.

Allen, J.R.; Thompson, A. (1996) PCBs and organochlorine pesticides in shag (*Phalacrocorax aristotelis*) eggs from the Central Irish Sea: a preliminary study. Mar. Pollut. Bull. 32, 890-892.

Allen-Gil, S.M.; Gubala, C.P.; Wilson, R.; Landers, D.H.; Wade, T.L.; Sericano, J.L.; Curtis, L.R. (1997) Organochlorine pesticides and polychlorinated biphenyls (PCBs) in sediments and biota from four US Arctic lakes. Arch. Environ. Contam. Toxicol. 33, 378-387.

Al-Majed, N.; Mohammadi, H.; Al-Ghadban, A.N. (2000) Regional report of the state of the marine environment, ROPME. GC-10/001/1. Revised by Al-Awadi, A., Regional Organisation for the Protection of the Marine Environment (ROPME), Kuwait.

Alvarez, L.; Randi, A.; Alvarez, P.; Piroli, G.; Chamson-Reig, A.; Lux-Lantos, V.; Kleiman, D.; de Pisarev, K. (2000) Reproductive effects of hexachlorobenzene in female rats. J. Appl. Toxicol. 20, 81-87.

Alves, H.H.D.; M. Chevalier, M. (1980) L'hexachlorobenzene dans l'environnement québécois: Production, utilisation et présence. Service de la Protection de l'environnement, Environnement Canada, Montreal, Quebec, EPS-3 QR-80-1.

Ames, A.L.; van Vleet, E.S. (1996) Organochlorine residues in the Florida mantatee, *Trichechus manatus latirostris*. Mar. Pollut. Bull. 32, 374-377.

Andersen, G.; Kovacs, K.M.; Lydersen, C.; Skaare, J.U.; Gjertz, I.; Jenssen, B.M. (2001) Concentrations and patterns of organochlorine contaminants in white whales (*Delphinapterus leucas*) fro Svalbard, Norway. Sci. Total Environ. 264, 267-281.

Anderson, H.A.; Falk, C.; Hanrahan, L.; Olson, J.; Burse, V.W.; Needham, L.; Paschal, D.; Patterson, D.; Hill, R.H. (1998) Profiles of Great Lakes critical pollutants: a sentinel analysis of human blood and urine. Environ. Health Persp. 106, 279-289.

Ando, M.; Hirano, S.; Itoh Y. (1985) Transfer of hexachlorobenzene (HCB) from mother to new-born baby through placenta and milk. Arch. Toxicol. 56, 195-200.

Andrews, J.E.; Jackson, L.D.; Stead, A.G.; Donaldson, W.E. (1990) Morphometric analysis of osteosclerotic bone resulting from hexachlorobenzene exposure. J. Toxicol. Environ. Health 31, 193-201.

Aono, S.; Tanabe, S.; Fujise, Y.; Kato, H.; Tatsukawa, R. (1997) Persistent organochlorines in minke whale (*Balaenoptera acutorostrata*) and their prey species from the Atlantic and the North Pacific. Environ. Pollut. 98, 81-89.

Archibeque-Engle, S.; Tessari, J.D.; Winn, D.T.; Keefe, T.J.; Nett, T.M.; Zheng, T. (1997) Comparison of organochlorine pesticide and polychlorinated biphenyl residues in human breast adipose tissue and serum. J. Toxicol. Environ. Health 52A, 285-293.

Arey, J.; Atkinson, R.; Zielinska, B.; McElroy, P.A. (1989) Diurnal concentrations of volatile polycyclic aromatic hydrocarbons and nitroarenes during a photochemical air pollution episode in Glendora, California. Environ. Sci. Technol. 23, 321-327.

Arnold, D.L.; Moodie, C.A.; Charbonneau, S.M.; Grice, H.C.; McGuire, P.F.; Bryce, F.R.; Collins, B.T.; Zawidzka, Z.Z.; Krewski, D.R.; Nera, E.A.; Munro, I.C. (1985) Long-term toxicity of hexachlorobenzene in the rat and the effect of dietary vitamin A. Food. Chem. Toxicol. 23, 779-793.

Ataniyazova, O.A.; Baumann, R.A.; Liem, A.K.D.; Mukhopadhyay, U.A.; Vogelaar, E.F.; Boersma, E.R. (2001) Levels of certain metals, organochlorine pesticides and dioxins in cord blood, maternal blood, human milk and some commonly used nutrients in the surroundings of the Aral Sea (Karakalpakstan, Republic of Uzbekistan) Acta Paediatr. 90, 801-808.

Atlas, E.; Giam, C.S. (1981) Global transport of organic pollutants: ambient concentrations in the remote marine atmosphere. Science 211, 163-165.

Atlas, E.; Giam, C.S. (1989) Sea-air exchange of high molecular weight synthetic organic compounds: results from the SEAREX Program. In: Chemical Oceanography, Riley, J.P.; Chester, R.; Duce, R.A. (eds), Vol. 10, pp. 340-378. Academic Press, London.

ATSDR (1996) Toxicological profile for HCB. US Department of Health and Human Services, Public Health Service, Agency for Toxic Substances and Disease Registry (ATSDR), Atlanta, GA. http://www.atsdr.cdc.gov

ATSDR (1997) Toxicological profile for HCB. US Department of Health and Human Services, Public Health Service, Agency for Toxic Substances and Disease Registry (ATSDR), Atlanta, GA. http://www.atsdr.cdc.gov

ATSDR (2002) Toxicological profile for HCB. US Department of Health and Human Services, Public Health Service, Agency for Toxic Substances and Disease Registry (ATSDR), Atlanta, GA. http://www.atsdr.cdc.gov

Avrahami, M.; Steele, R.T. (1972) Hexachlorobenzene II. Residues in laying pullets fed HCB in their diet and the effects on egg production, egg hatchability and on chickens. New Zeal. J. Agr. Res. 15, 482-488.

Awofolu, R.O.; Fatoki, O.S. (2003) Persistent organochlorine pesticide residues in freshwater systems and sediments from the Eastern Cape, South Africa. Water S. A. 29, 323-330.

Axenfeld, F.; Pacyna, J.M.; Duiser, J.; Munch, J.; Veldt, C. (1992) Test emission databases for trace elements (As, Cd, Hg, Pb, Zn) and special organic compounds (lindane, HCB, PCB, PAH) for air pollution modelling in Europe. Unweltbundesamt Berlin, Report # UBA-FB 104 02 588.

Bacci, E.; Calamari, D.; Gaggi, C.; Fanelli, R.; Focardi, S.; Morosini, M. (1986) Chlorinated hydrocarbons in lichen and moss samples from the Antarctic Peninsula. Chemosphere 15, 747-754.

Bacci, E.; Gaggi, C. (1986) Chlorinated pesticides and plant foliage: translocation experiments. Bull. Environ. Contam. Toxicol. 37, 850-857.

Bacci, E.; Calamari, D.; Gaggi, C.; Biney, C.; Focardi, S.; Morosini, M. (1988) Organochlorine pesticides and PCB residues in plant foliage (*Mangifera indica*) from West Africa. Chemosphere 17, 693-702.

Bacci, E.; Calamari, D.; Gaggi, C.; Vighi, M. (1990) Bioconcentration of organic chemical vapours in plant leaves: experimental measurements and correlation. Environ. Sci. Technol. 24, 885-889.

Bahadur, N.P.; Shiu, W.Y.; Boocock, D.G.B.; Mackay, D. (1997) Temperature dependence of octanol-water partition coefficients for selected chlorobenzenes. J. Chem. Eng. Data 42, 685-688.

Bailey, R.E. (2000) Hexachlorobenzene Concentration Trends in the Great Lakes. Report prepared for the HCB/BaP Work Group of the Great Lakes Binational Toxics Strategy.

Bailey, R.E. (2001) Global hexachlorobenzene emissions. Chemosphere 43, 167-182.

Baker, J.R.; Mihelcic, J.R.; Sabljic, A. (2001) Reliable QSAR for estimating K_{oc} for persistent organic pollutants: correlation with molecular connectivity indices. Chemosphere 45, 213-221.

Ballschmitter, K.; Wittlinger, R. (1991) Interhemispheric exchange of hexachlorocyclohexanes, hexachlorobenzene, polychlorobiphenyls, and 1,1,1-trichloro-2,2-bis(*p*-chlorophenyl)ethane in the lower troposphere. Environ. Sci. Technol. 25, 1103-1111.

Bang, K.; Jenssen, B.M.; Lydersen, C.; Skaare, J.U. (2001) Organochlorine burdens in blood of ringed and bearded seals from north-western Svalbard. Chemosphere 44, 193-203.

Barakat, A.O.; Kim, M.; Qian, Y.; Wade, T.L. (2002) Organochlorine pesticides and PCB residues in sediments of Alexandria Harbour, Egypt. Mar. Pollut. Bull. 44, 1421-1434.

Barakat, A.O. (2004) Assessment of persistent toxic substances in the environment of Egypt. Environ. Int. 30, 309-322.

Barkatina, E.N.; Pertsovsky, A.L.; Murokh, V.I.; Kolomiets, N.D.; Shulyakovskaya, O.V.; Veretennikova, N.D.; Venger, O.N. (2002) Determination of organochlorine pesticides in human adipose tissue in Minsk, Republic of Belarus. Bull. Environ. Contam. Toxicol. 69, 30-34.

Barrett, R.T.; Skaare, J.U.; Norheim, G.; Vader, W.; Frøslie, A. (1985) Persistent organochlorines and mercury in eggs of Norwegian seabirds 1983. Environ. Pollut. A. 39, 79-93.

Barrett, R.T.; Skaare, J.U.; Gabrielsen, G.W. (1996) Recent change in levels of persistent organochlorines and mercury in eggs of seabirds from the Barents Sea. Environ. Pollut. 92, 13-18.

Barrie, L.A.; Gregor, D.; Hargrave, B.; Leke, R.; Muir, D.; Shearer, R.; Tracey, B.; Bidleman, T. (1992) Arctic contaminants: sources, occurrence and pathways. Sci. Total Environ. 122, 1-5.

Barrie, L.A.; Macdonald, R.; Bidleman, T.; Diamond, M.; Gregor, D.; Semkin, R.; Strachan, W.; Alaee, M.; Buckus, S.; Bewers, M.; Gobeil, C.; Halsall, C.; Hoff, J.; Li, A.; Lockhart, L.; Mackay, D.; Muir, D.; Pudykiewicz, J.; Reimer, K.; Smith, J.; Stern, G.; Schroeder, W.; Wagemann, R.; Wania, F.; Yunker, M. (1997) Sources, occurrence and pathways. In: Jensen, J.; Adare, K.; Shearer, R. (eds), Canadian Arctic Contaminants Assessment Report. Chapter 2. Ottawa, Indian and Northern Affairs, Canada. 25-182.

Bastri-Üstünbas, H.; Öztürk, M.A.; Hasanoglu, E.; Dogan, M. (1994) Organochlorine pesticide residues in human milk in Kayseri. Hum. Exp. Toxicol 13, 299-302.

Bates, M.N.; Hannah, D.J.; Buckland, S.J. Taucher, J.A.; van Maanen, T. (1994) Chlorinated organic contaminants in breast milk of New Zealand women. Environ. Health Persp. 102(Supp 1), 211-217.

Bates, M.; Thomson, B.; Garrett, N. (2001) Investigation of organochlorine contaminants in the milk of New Zealand women. Ministry of Health, Wellington.

Bates, M.N.; Buckland, S.J.; Garrett, N.; Ellis, H.; Needham, L.L.; Patterson, D.G.; Turner, W.E.; Russell, D.G. (2004) Persistent organochlorines in the serum of the non-occupationally exposed New Zealand population. Chemosphere 10, 1431-1443.

Beall, M.L. (1976) Persistence of aerially applied hexachlorobenzene on grass and soil. J. Environ. Qual. 5, 367-369.

Beck, J.; Hansen, K.E. (1974) The degradation of quintozene, pentachlorobenzene, hexachlorobenzene and pentachloroaniline in soil. Pestic. Sci. 5, 41-48.

Becker, P.R.; Mackey, E.A.; Schantz, M.M.; Greenberg, R.R.; Koster, B.J.; Wise, S.A.; Muir, D.C.G. (1995) Concentrations of chlorinated hydrocarbons, heavy metals and other elements in tissues banked by the Alaska Marine Mamal Tissue Archival Project, NISTIR 5620, National Institute of Standards and technology, Gaithersburg, Maryland.

Becker, P.R.; Mackay, E.A.; Demiralp, R.; Schantz, M.M.; Koster, B.J.; Wise, S.A. (1997) Concentrations of chlorinated hydrocarbons and trace elements in marine mammal tissues archived in the US National Biomonitoring Specimen Bank. Chemosphere 34, 2067-2098.

Becker, P.R.; Krahn, M.M.; Mackey, E.A.; Demiralp, R; Schantz, M.M.; Epstein, M.S.; Donais, M.K.; Porter, B.J.; Muir, D.C.G.; Wise, S.A. (2000a) Concentrations of polychlorinated biphenyls (PCBs), and heavy metals and other elements in tissues of belugas, *Delphinapterus leucas*, from Cook Inlet, Alaska. Mar. Fish. Rev. 62, 81-98.

Becker, P.R.; Pugh, R.S.; Schantz, M.M.; Mackey, E.A.; Demiralp, R.; Epstein, M.S.; Donais, M.K.; Porter, B.J.; Wise, S.A.; Mahoney, B.A. (2000b) Persistent chlorinated compounds and elements in tissues of Cook Inlet Beluga Whales, *Delphinapterus leucas*, banked by the Alaska Marine Mamal Tissue Archival Project, NISTIR 6702, National Institute of Standards and Technology, Charleston, South Carolina.

Becker, P.H.; Cifuentes, J.M.; Behrends, B.; Schmieder, K.R. (2001) Contaminants in birds eggs in the Wadden Sea: spatial and temporal trends 1991-2000. Wadden Sea Ecosystem Report No. 11.

Becker, K.; Kaus, S.; Krause, C.; Lepom, P.; Schulz, C.; Seiwert, M.; Seifert, B. (2002) German Environmental Survey 1998 (GerES III): environmental pollutants in blood of the German population. Int. J. Hygiene Environ. Health 205, 297-308.

Benazon, N. (1999) Hexachlorobenzene emissions/releases inventory for Ontario 1988, 1998 and 2000, Draft Report for Environment Canada, 1999.

Berdowski, J.J.M.; Bass, J.; Bloos, J.P.J.; Visschedijk, A.J.H.; Zandveld, P.Y.J. (1997) The European emission inventory of heavy metals and persistent organic pollutants, TNO report UBA-FB, UFOPLAN Ref. No. 104.02 672/03, Appledoorn, p.239.

Berg, V.; Ugland, K.I.; Hareide, N.R.; Aspholm, P.E.; Polder, A.; Skaare, J.U. (1997) Organochlorine contamination in deep-sea fish from the Davis Strait. Mar. Environ. Res. 44, 135-148.

Berg, V.; Polder, A.; Skaare, J.U. (1998) Organochlorines in deep-sea fish from the Nordfjord. Chemosphere 38, 275-282.

Bergstrøm, R.; Norheim, G. (1986) Persistent chlorinated hydrocarbons in eggs of seabirds from the coast of Telemark in South-Eastern Norway. Fauna 39, 53-57.

Bernes, C. (1998) Organiska miljögifter -Ett svenskt perspektiv på ett internationellt problem. Naturvårdsverket förlag, Värnamo.

Bernhoft, A.; Wiig, O.; Skaare, J.U. (1997) Organochlorines in polar bears (*Ursus maritimus*) at Svalbard. Environ. Pollut. 95, 159-175.

Bernstein, A.G.; Barbanti, A.; Ferrari, G.; Marcomini, A.; Guerzoni, S.; Zonta, R. (2002) UNEP-GEF-UNEP Regional Priority Setting Meeting, Barcelona 26-28 June 2002.

Bernt, K.E.; Hammill, M.O.; Lebeuf, M.; Kovacs, K.M. (1999) Levels and patterns of PCBs and OC pesticides in harbour and grey seals from the St Lawrence Estuary, Canada. Sci. Total Environ. 243/4, 243-262.

Berrow, S.D.; McHugh, B.; Glynn, D.; McGovern, E.; Parsons, K.M.; Baird, R.W.; Hooker, S.K. (2002) Organochlorine concentrations in resident bottlenose dolphins (*Tursiops truncatus*) in the Shannon estuary, Ireland. Mar. Pollut. Bull. 44, 1296-1303.

Bertram, H.P.; Kemper, F.H.; Müller, C. (1986) Hexachlorobenzene content in human whole blood and adipose tissue: experiences in environmental specimen banking. In: Morris, C.R.; Cabral, J.R.P. (eds), Hexachlorobenzene: Proceedings of an International Symposium. IARC Sci. Publ. 77. Lyon, pp. 173-182.

Bervoets, L.; Voets, J.; Chu, S.; Covaci, A.; Schepens, P.; Blust, R. (2004) Comparison of accumulation of micropollutants between indigenous and transplanted zebra mussels (Dreissena polymorpha). Environ. Toxicol. Chem. 23, 1973-1983.

Beurskens, J.E.M.; de Wolf, J.; Van den Heuvel, H. (1993) High levels of chlorinated aromatic compounds in deep Rhine sediments with special reference to microbial transformations. Land Degr. Rehab. 4, 367-371.

Bidleman, T.F.; Olney, E.E. (1975) Long range transport of toxaphene insecticide in the atmosphere of the western North Atlantic. Nature 257, 475-477.

Bidleman, T.F., Billings, W.N.; W.T. Foreman, W.Y. (1986) Vapor-particle partitioning of semivolatile organic compounds: Estimates from field collection. Environm. Sci. Technol. 20, 1038-1043.

Bidleman, T.F.; Wideqvist, U.; Jansson, B.; Soderlund, R. (1987) Organochlorine pesticides and polychlorinated biphenyls in the atmosphere of southern Sweden. Atmos. Environ. 21, 641-654.

Bidleman, T.F.; Walla, M.D.; Roura, R.; Carr, E.; Schmidt, S. (1993) Organochlorine pesticides in the atmosphere of the Southern Ocean and Antarctica, January-March 1990. Marine Pollut. Bull. 26, 258-262.

Bignert, A.; Gothberg, A.; Jensen, S.; Litzén, K.; Udsjo, T.; Olsson, M.; Reuthergardh, L. (1993) The need for adequate biological sampling in exotoxicological investigations: a retrospective study of twenty years of pollution monitoring. Sci. Total Environ. 128, 121-139.

Bignert, A.; Olsson, M.; Persson, W.; Jensen, S.; Zakrisson, S.; Litzén, K.; Eriksson, U.; Höggberg, L.; Alsberg, T. (1998) Temporal trends of organochlorines in Northern Europe, 1967-1995. Relation to global fractionation, leakage from sediments and international measures. Environ. Pollut. 99, 177-198.

Bignert, A. (2002a) Comments concerning the National Swedish Monitoring Program in marine biota. Contaminant Research Group, Swedish Museum of Natural History.

Bignert, A. (2002b) Comments concerning the National Swedish Monitoring Program in fresh water biota, 2001. Contaminant Research Group, Swedish Museum of Natural History.

Bignert, A.; Asplund, L.; Willander, A. (2004) Comments concerning the National Swedish Monitoring Program in marine biota. Rapport til Naturvårdsverket, 2004-04-30. 150 pp.

Billings, W.N.; Bidleman, T.F. (1980) Field comparison of polyurethane foam and Tenax-GC resin for high-volume air sampling of chlorinated hydrocarbons. Environ. Sci. Technol. 14, 679-683.

Billings, W.N.; Bidleman, T.F. (1983) High volume collection of chlorinated hydrocarbons in urban air using three solid absorbents. Atmos. Environ. 17, 383-391.

Bishop, C.A.; Ng, P.; Norstrom, R.J.; Brooks, R.J.; Pettit, K.E. (1996) Temporal and geographic variation of organochlorine residues in eggs of the common snapping turtle (*Chelydra serpentina serpentina*) (1981-1991) and comparison to trends in the herring gull (*Larus argentatus*) in the Great Lakes Basin in Ontario, Canada. Arch. Environ. Contam. Toxicol. 31, 512-524.

Bjerregaard, P.; Hansen, J.C. (2000) Organochlorines and heavy metals in pregnant women from the Disko Bay area in Greenland. Sci. Total Environ. 245, 195-202.

Bjerselius, R.; Aune, M.; Darnerud, P.O; Törnkvist, A.; Glynn, A.; Larsson, L. (2004). Persistent organic pollutants (POPs) in fish from the Baltic Sea, Sweden, 2000-2002. Report to the Swedish Environmental Protection Agency, 2004-01-23.

Blais, J.M.; Wilhelm, F.; Kidd, K.A.; Muir, D.C.G.; Donald, D.B.; Schindler, D.W. (2003) Concentrations of organochlorine pesticides and polychlorinated biphenyls in amphipods (*Gammarus lacustris*) along an elevation gradient in mountain lakes of Western Canada. Environ. Toxicol. Chem. 22, 2605-2613.

Boersma, D.C.; Ellenton, J.A.; Yagminas, A. (1986) Investigation of the hepatic mixed-function oxidase system in herring gull embryos in relation to environmental contaminants. Environ. Toxicol. Chem. 5, 309-318.

Bonin, J.; DesGranges, J.-L.; Bishop, C.A.; Rodrigue, J.; Gendron, A.; Elliot, J.E. (1995) Comparative study of contaminants in the mudpuppy (Amphiba) and the common snapping turtle (Reptilia), St. Lawrence, Canada. Arch. Environ. Contam. Toxicol. 28, 184-194.

Booij, K.; van Drooge, B.L. (2001) Polychlorinated biphenyls and hexachlorobenzene in atmosphere, sea-surface microlayer, and water measured with semi-permeable membrane devices (SPMDs). Chemosphere 44, 91-98.

Booij, K.; Hoedemaker, J.R.; Bakker, J.F. (2003) Dissolved PCBs, PAHs, and HCB in pore waters and overlying waters of contaminated harbour sediments. Environ. Sci. Technol. 37, 4213-4220.

Bordet, F.; Mallet, J.; Maurice, L.; Borrel, S.; Venant, A. (1993) Organochlorine pesticide and PCB congener content of French human milk. Bull. Environ. Contamin. Toxicol. 50, 425-432.

Borgå, K.; Gabrielsen, G.W.; Skaare, J.U. (2001) Biomagnification of organochlorines along a Barents Sea food chain. Environ. Poll. 113, 189-198.

Borgå, K.; Gulliksen, B.; Gabrielsen, G.W.; Skaare, J.U. (2002) Size-related bioaccumulation and between-year variation of organochlorines in ice-associated amphipods from the Arctic Ocean. Chemosphere 46, 1383-1392.

Borrell, A.; Bloch, D.; Desportes, G. (1995) Age trends and reproductive transfer of organochlorine compounds in long-finned pilot whales from the Faroe Islands. Environ. Poll. 88, 283-92.

Borrell, A.; Aguilar, A.; Cantos, G.; Lockyer, C.; Heide-Jørgensen, M.P.; Jensen, J. (2004) Organochlorine residues in harbour porpoises from Southwest Greenland. Environ Poll. 128, 381-391.

Borrell, A.; Cantos, G.; Pastor, T.; Aguilar, A. (2004) Levels of organochlorine compounds in spotted dolphins from the Coiba archipelago, Panama. Chemosphere 54, 669-677.

Bosma. T.N.P.; Middeldorp, P.J.M.; Schraa, G.; Zehnder, A.J.B. (1997) Mass transfer limitation of biotransformation: quantifying bioavailability. Environ. Sci. Technol. 31, 248-252.

Brahushi, F.; Dörfler, U.; Schroll, R.; Munch, J.C. (2004) Stimulation of reductive dechlorination of hexachlorobenzene in soil by inducing the native microbial activity. Chemosphere 55, 1477-1484.

Bramley, M.J. (1998) Dioxin and Hexachlorobenzene Releases from Magnesium Production in North America: Lessons from Noranda's Magnola Project in Asbestos, Québec, Greenpeace Canada, July 22, 1998.

Bratanova, Z.; Kovacicova, J.; Gopina, G. (1998) A review of existing data on the occurrence of pesticides in water of the river Danube and its tributaries. Fresenius Environ. Bull. 7, 495-501.

Braune, B.M. (1993) Trends and effects of contaminants in Arctic seabirds, waterfowl and other wildlife. Contaminants in waterfowl. In: Murray, J.L.; Shearer, R.G. (eds), Synopsis of Research Conducted under the 1991/92 Northern Contaminants Program, Environmental Studies No. 70. Ottawa: Indian and Northern Affairs Canada, pp. 203-221.

Braune, B.M. (1994) Trends and effects of contaminants in Arctic seabirds, waterfowl and other wildlife. II. Contaminants in Arctic seabirds. In: Murray, J.L.; Shearer, R.G. (eds), Synopsis of Research Conducted under the 1993/94 Northern Contaminants Program, Environmental Studies No. 72. Ottawa: Indian and Northern Affairs Canada, pp. 312-326.

Braune, B.M.; Muir, D.; De March, B.; Gamberg, M.; Poole, K.; Currie, R.; Dodd, M.; Duschenko, W.; Eamer, J.; Elkin, B.; Evans, M.; Grundy, S.; Hebert, C.; Johnstone, R.; Kidd, K.; Koenig, B.; Lockhart, L.; Marshall, H.; Reimer, K.; Sanderson, J.; Shutt, L. (1999) Spatial and temporal trends of contaminants in Canadian Arctic freshwater and terrestrial ecosystems: a review. Sci. Total Environ. 230, 145-207.

Braune, B.M.; Donaldson, G.M.; Hobson, K.A. (2001) Contaminant residues in seabird eggs from the Canadian Arctic. Part 1. Temporal trends 1975-1998. Environ. Pollut. 114, 39-54.

Breivik, E.M.; Bjerk, J.E. (1978) Organochlorine compounds in Norwegian human fat and milk. Acta Pharmacol. Toxicol. 43, 59-63.

Brock, J.; Melnyk, L.; Caudill, S.; Needham, L.L.; Bond, A.E. (1998) Serum levels of several organochlorine pesticides in farmers correspond with dietary exposure and local use history. Toxicol. Ind. Health 6, 1-7.

Brooks, G.; Hunt, G. (1984) Source assessment for hexachlorobenzene. Radian Corporation, Final Report. Prepared for US EPA, Research Triangle Park, NC.

Broström-Lundén, E.; Lindskog, A.; Mowrer, J. (1994) Concentrations and fluxes of organic compounds in the atmosphere of the Swedish west coast. Atmos. Environ. 28, 3605-3615.

Brubaker, W.W.; Hites, R.A. (1998) OH reaction kinetics of gas-phase α - and γ -hexachlorocyclohexane and hexachlorobenzene. Environ Sci. Technol. 32, 766-769.

Bruhn, R.; Kannan, N.; Petrick, G.; Schulz-Bull, D.E.; Duinker, J.C. (1999) Persistent chlorinated organic contaminants in harbour porpoises from the North Sea, the Baltic Sea and Arctic waters. Sci. Total Environ. 237/238, 351-361.

Brussard, J.H.; van Dokkum, W.; van der Paauw, C.G.; de Vos, R.H.; de Kort, W.L.A.M.; Löwik, M.R.H. (1996) Dietary intake of food contaminants in the Netherlands (Dutch Nutrition Surveillance System). Food. Add. Contam. 66, 137-146.

Buckland, S.; Ellis, H.; Salter, R. (1998) Organochlorines in New Zealand: ambient concentrations of selected organochlorines in soils. Organochlorines Programme, Ministry for the Environment Report, 1998.

Buckland, S.; Ellis, H.; Salter, R. (1999) Organochlorines in New Zealand: ambient concentrations of selected organochlorines in air. Organochlorines Programme, Ministry for the Environment Report, 1999.

Buckman, A.H.; Norstrom, R.J.; Hobson, K.A.; Karnovsky, N.J.K.; Duffe, J.; Fisk, A.T. (2004) Organochlorine contaminants in seven species of Arctic seabirds from northern Baffin Bay. Environ. Poll. 128, 327-338.

Buehler, S.S.; Basu, I.; Hites, R.A. (2004) Causes of variability in pesticide and PCB concentrations in air near the Great Lakes. Environ. Sci. Technol. 38, 414-422.

Burgaz, S.; Afkam, B.L.; Karakaya, A.E. (1994) Organochlorine pesticide contaminants in adipose tissue collected in Ankara (Turkey), 1991-1992. Bull. Environ. Contam. Toxicol. 53, 501-508.

Burgaz, S.; Afkam, B.L.; Karakaya, A.E. (1995) Organochlorine pesticide contaminants in human adipose tissue collected in Tebriz (Iran). Bull. Environ. Contam. Toxicol. 54, 546-553.

Burke, R.; Holden, A.J.; Shaw, I.C.; Suharyanto, F.X.; Sihombing, G. (2003) Organochlorine pesticide residues in human milk from primiparous women in Indonesia. Bull. Environ. Contam. Toxicol. 71, 148-155.

Burkhard, L.P.; Sheedy, B.R.; McCauley, D.J.; DeGraeve, G.M. (1997) Bioaccumulation factors for chlorinated benzenes, chlorinated butadienes and hexachloroethane. Environ. Toxicol. Chem. 16, 1677-1686.

Burns, J.E.; Miller, F.M.; Gomes, E.D.; Albert, R.A. (1974) Hexachlorobenzene exposure from contaminated DCPA in vegetable spraymen. Arch. Environ. Health 29, 192-194.

Burns, J.E.; Miller, F.M. (1975) Hexachlorobenzene contamination: its effects in a Louisiana population. Arch. Environ. Health 30, 44-48.

Burton, M.A.S.; Bennet, B.G. (1987) Exposure of man to environmental hexachlorobenzene (HCB) – an exposure commitment assessment. Sci. Total Environ. 66, 137-146.

Cabral, J.R.; Shubik, P.; Mollner, T.; Raitano, F. (1977) Carcinogenic activity of hexachlorobenzene in hamsters. Nature 269, 510-511.

Cabral, J.R.; Mollner, T.; Raitano, F.; Shubik, P. (1979) Carcinogenesis of hexachlorobenzene in mice. Internat. J. Cancer 23, 47-51.

Čajka, T.; Hajšlová, J. (2003) Polychlorinated biphenyls and organochlorine pesticides in human milk from the locality Prague, Czech Republic: a comparative study. Bull. Environ. Contam. Toxicol. 70, 913-919.

Calamari, D.C.; Bacci, E.; Focadi, S.; Gaggi, C.; Morosini, M.; Vighi, M. (1991) Role of plant biomass in the global environmental partitioning of chlorinated hydrocarbons. Environ. Sci. Technol. 25, 1489-1492.

Calamari, D.; Tremolada, P.; Di Guardo, A.; Vighi, M. (1994) Chlorinated hydrocarbons in pine needles in Europe: fingerprint for the past and recent use. Environ. Sci. Technol. 28, 429-434.

Calambokidis, J.; Jeffries, S.; Ross, P.S.; Ikonomou, M. (1999) Temporal trends in contaminants in Puget Sound harbour seals. US Environmental Protection Agency Report. 49 pp.

Cam, C.; Nigogosyan, G. (1963) Acquired toxic porphyria cutanea tarda due to hexachlorobenzene: report of 348 cases caused by this fungicide. JAMA 183, 88-91.

Camps, M.; Planas, J.; Gomez-Catalan, J.; Sabroso, M.; To-Figueras, J.; Corbella, J. (1989) Organochlorine residues in human adipose tissue in Spain: study of an agrarian area. Bull. Environ. Contam. Toxicol. 42, 195-201.

Canonero, R.; Campart, G.B.; Mattioli, F.; Robbiano, L.; Martelli, A. (1997) Testing of *p*-dichlorobenzene and hexachlorobenzene for their ability to induce DNA damage and micronucleus formation in primary cultures of rat and human hepatocytes. Mutagenesis 12, 35-39.

Carignan, R.; Lorrain, S.; Lum, K. (1994) A 50-yr record of pollution by nutrients, trace-metals, and organic chemicals in the St. Lawrence River. Can. J. Fish Aquat. Sci. 51, 1088-1100.

Carlberg, G.; Bøhler, J.B. (1985) Determination of persistent chlorinated hydrocarbons and inorganic elements in samples from Svalbard. Report no. 8311 01-1, Center for Industrial Research, Oslo, Norway.

Carpenter, C.; Schweer, G.; Stinnett, G.; Gabel, N. (1986) Exposure assessment for hexachlorobenzene. Prepared for EPA, Report No. EPA 560/5-86-019.

Carrera, G.; Fernández, P.; Vilanova, R.M.; Grimalt, J.O. (2000) Persistent organic pollutants in snow from European high mountain area. Atmos. Environ. 35, 245-254.

Carrera, G.; Fernández, P.; Grimalt, J.O.; Ventura, M.; Camarero, L.; Catalan, J.; Nickus, U.; Thies, H.; Psenner, R. (2002) Atmospheric deposition of organochlorine compounds to remote high mountain lakes of Europe. Environ. Sci. Technol. 36, 2581-2588.

Carvalho, F.P.; Montenegro-Guillen, S.; Villeneuve, J.-P.; Cattini, C.; Bartocci, J.; Lacayo, M.; Cruz, A. Chlorinated hydrocarbons in coastal lagoons of the Pacific Coast of Nicaragua. Arch. Environ. Contam. Toxicol. 36, 132-139.

Case, B.W. (2000) Perspectives on Magnola and HCB emissions. McGill School of the Environment, Montreal, Quebec. www.asbestos.net

Catalan, J.; Planas, J.; To-Figueras, J.; Camps, M.; Corbella, J. (1993) Organochlorine pesticide residues in the population of Catalonia (Spain). Bull. Environ. Contam. Toxicol. 51, 160-164.

Catalan, J.; Ventura, M.; Vives, I.; Grimalt, J.O. (2004) The roles of food and water in the bioaccumulation of organochlorine compounds in high mountain lake fish. Environ. Sci. Technol. 38, 4269-4275.

Cavanagh, J.E.; Burns, K.A.; Brunskill, G.J.; Coventry, R.J. (1999) Organochlorine pesticide residues in soils and sediments of the Herbert and Burdekin River regions, North Queensland – implications fro contamination of the Great Barrier Reef. Mar. Pollut. Bull. 39, 367-375.

Celeste, M.F.; Cáceres, O. (1987) Resíduos de pesticides clorados em águes do reservatório Lobo (Broa) e seus tributários. Ciência Cultura 39, 66-70.

CESTESB (1997) Avaliação preliminary de área contaminada por organoclorados (depósitos de agrotóxicos de município de Canoas (Rs) – Fepam Cooperacao Técnica Brasil-Alemanha. Outubro de 1997. Coordenação Inter-Projectos (Cip) Gtz/Fepam/Feema/Cetesb.

CETESB (2001) Companhia de Technologia e Saneamento Basico de Sao Paulo. www.cetesb.sp.gov.br

Chan, C.H.; Bruce, G.; Harrison, B. (1994) Wet deposition of organochlorine pesticides and polychlorinated biphenyls to the Great Lakes. J. Great Lakes Res. 20, 546-560.

Chang, B.-V.; Su, C.-J.; Yuan, S.-Y. (1998) Microbial hexachlorobenzene dechlorination under three reducing conditions. Chemosphere 36, 2721-2730.

Chevreuil, M.; Garmouma, M.; Teil, M.J.; Chesterikoff, A. (1996) Occurrence of organochlorine (PCBs, pesticides) and herbicides (triazines, phenylureas) in the atmosphere and in the fallout from urban and rural stations of the Paris area. Sci. Total Environ. 182, 25-37.

Chikuni, O.; Skare, J.U.; Nyazema, N.; Polder, A. (1991) Residues of organochlorine pesticides in human milk from mothers living in the greater Harare area of Zimbabwe. Central African Journal Medicine 37, 136-140.

Chiuchiolo, A.L.; Dickhut, R.M.; Cochran, M.A.; Ducklow, H.W. (2004) Persistent organic pollutants at the base of the Antarctic marine food web. Environ. Sci. Technol. 38, 3551-3557.

Choi, J.W.; Matsuda, M.; Kawano, M.; Min, B.Y.; Wakimoto, T. (1999) PCDD/Fs, non-ortho PCBs and other organochlorine compounds in eggs of black-tailed gulls from breeding grounds, Nan-Do and Hong-Do, Korea. Environ. Chem. 9, 909-920.

Choi, J.W.; Matsuda, M.; Kawano, M.; Wakimoto, T.; Iseki, N.; Masunaga, S.; Hayama, S.-I.; Watanuki, Y. (2001a) Chlorinated persistent organic pollutants in black-tailed gulls (*Larus crassirostris*) from Hokkaido, Japan. Chemosphere 44, 1375-1382.

Choi, J.W.; Matsuda, M.; Kawano, M.; Min, B.Y.; Wakimoto, T. (2001b) Accumulation profiles of persistent organochlorines in waterbirds from an estuary in Korea. Arch. Environ. Contam. Toxicol. 41, 353-363.

CITEPA (2004) Air Emissions in Mainland France - Persistent Organic Pollutants. 28th April 2004. www.citepa.org.

Cleeman, M.; Riget, F.; Paulsen, G.B.; Klungsøyr, J.; Dietz, R. (2000a) Organochlorines in Greenland marine fish, mussels and sediments. Sci. Total Environ. 245, 87-102.

Cleeman, M.; Riget, F.; Paulsen, G.B.; de Boer, J.; Dietz, R. (2000b) Organochlorines in Greenland ringed seals (*Phoca hispida*). Sci. Total Environ. 245, 103-116.

Cleeman, M.; Riget, F.; Paulsen, G.B.; Dietz, R. (2000c) Organochlorines in Greenland glaucous gulls (*Larus hyperboreus*) and Icelandic gulls (*Larus glaucoides*). Sci. Total Environ. 245, 117-130.

Cleeman, M.; Riget, F.; Paulsen, G.B.; de Boer, J.; Klungsøyr, J.; Aastrup, P. (2000d) Organochlorines in Greenland lake sediments and landlocked Arctic char (*Salvelinus alpinus*). Sci. Total Environ. 245, 173-185.

Cohen, M.; Commoner, B.; Eisl, H.; Bartlett, P. Dickar, A.; Hill, C.; Quigley, J.; Rosenthal, J. (1985) Quantitative estimation of the entry of dioxins, furans and hexachlorobenzene into the Great Lakes from airborne and waterborne sources, May, 1985. In: Deposition of Air Pollutants to the Great Waters-3rd Report to Congress, Office of Air Quality Planning and Standards, United States Environmental Protection Agency, Research Triangle Park, North Carolina.

Cok, I.; Bilgili, A.; Özdemir, M.; Özbek, H.; Bilgili, N.; Burgaz, S. (1997) Organochlorine pesticide residues in human breast milk from agricultural regions of Turkey, 1995-1996. Bull. Environ. Contam. Toxicol. 59, 577-582.

Cok, I.; Bilgili, A.; Yarsan, E.; Bagcl, C.; Burgaz, S. (1998) Organochlorine pesticide residues in human adipose tissue of residents of Manisa (Turkey), 1995-1996. Bull. Environ. Contam. Toxicol. 61, 311-316.

Cok, I.; Karakaya, A.E.; Afkham, B.L.; Burgaz, S. (1999) Organochlorine pesticide contaminants in human milk samples collected in Tebriz (Iran). Bull. Environ. Contam. Toxicol. 63, 444-450.

Conde, C.; Maluenda, C.; Arrabal, C. (1993) Hexachlorobenzene (HCB) in human milk in Spain from 1984-1991. Bull. Environ. Contam. Toxicol. 51, 827-831.

Connor, L.; Johnson, M.S.; Copplestone, D.; Leah, R.T. (2001) Recent trends in organochlorine residues in mussels (*Mytilus edulis*) from the Mersey Estuary. Mar. Environ. Res. 52, 397-411.

Cornelissen, G.; Rigterink, H.; Vrind, B.A.; ten Hulscher, D.T.E.M.; Ferdinandy, M.M.A.; van Noort, P.C.M. (1997) Two-stage desorption kinetics and *in situ* partitioning of hexachlorobenzene and dichlorobenzenes in a contaminated sediment. Chemosphere 35, 2405-2416.

Corsolini, S.; Burrini, L.; Focardi, S.; Lovari, S. (2000) How can we use the red fox as a bioindicator of organochlorines? Arch. Environ. Contam. Toxicol. 39, 547-556.

Corsolini, S.; Romeo, T.; Ademollo, N.; Greco, S.; Focardi, S. (2001) POPs in key species of marine Antarctic ecosystem. Microb. J. 73, 187-193.

Corsolini, S.; Kannan, K.; Imagawa, T.; Focardi, S.; Giesy, J.P. (2002) Polychloronaphthalenes and other dioxinlike compounds in Arctic and Antarctic marine food webs. Environ. Sci. Technol. 36, 3490-3496.

Cortes, D.R.; Basu, I.; Sweet, C.W.; Brice, K.A.; Hoff, R.M.; Hites, R.A. (1998) Temporal trends in gas-phase concentrations of chlorinated pesticides measured at the shores of the Great Lakes. Environ. Sci. Technol. 32, 1920-1927.

Cortes, D.R.; Hites, R.A. (2000) Detection of statistically significant trends in atmospheric concentrations of semivolatile compounds. Environ. Sci. Technol. 34, 2826-2829.

Cotham, W.E.; Bidleman, T.F. (1991) Estimating the atmosphere deposition of organochlorine contaminants to the Arctic. Chemosphere 22, 165-188.

Court, G.S.; Davis, L.S.; Focardi, S.; Bargargli, R.; Fossi, C.; Leonzio, C.; Marili, L. (1997) Chlorinated hydrocarbons in the tissues of south polar skuas (*Catharacta maccormicki*) and Adelie penguins (*Pygoscelis adeliea*) from Ross Sea, Antarctica. Environ. Pollut. 97, 295-301.

Courtney, K.D. (1979) Hexachlorobenzene (HCB): a review. Environ. Res. 20, 225-266.

Cousins, I.T.; Watts, C.D. (1995) Atmospheric sources of pollution: Inputs of trace organics to surface waters. National Rivers Authority R&D Report 20, NRA, Bristol.

Cousins, I.T., Mackay, D. (2001) Strategies for including vegetation compartments in multimedia models. Chemosphere 44, 643-654.

Covaci, A., Hura, C.; Schepens, P. (2001a) Selected organochlorinated pollutants in Romania. Sci. Total Environ. 280, 143-152.

Covaci, A., Hura, C.; Schepens, P. (2001b) Determination of selected persistent organochlorine pollutants in human milk using solid-phase disk extraction and narrow bore capillary GC/MS. Chromatographia 54, 247-252.

Covaci, A., Manirakiza, P.; Schepens, P. (2002) Persistent organochlorine pollutants in soils from Belgium, Italy, Greece, and Romania. Bull. Environ. Contam. Toxicol. 68, 97-103.

Craan, A.G.; Haines, D.A. (1998) Twenty-five years of surveillance for contaminants in human breast milk. Arch. Environ. Contam. Toxicol. 35, 702-710.

CRC (1980) CRC Handbook of Chemistry and Physics. Weast, R.C (Ed). New York: CRC Press, F-199.

Cripps, D.J.; Peters, H.A.; Gocmen, A.; Dogramici, I. (1984) Porphyia turica due to hexachlorobenzene: a 20 to 30-year follow-up study on 204 patients. Br. J. Dermatol. 111, 413-422.

Cruz, S.; Lino, C.; Silveira, M.I. (2003) Evaluation of organochlorine pesticide residues in human serum from an urban and two rural populations in Portugal. Sci. Total Environ. 317, 23-35.

Currier, M.F.; McClimans, C.D.; Barna-Lloyd, G. (1980) Hexachlorobenzene blood levels and the health status of men employed in the manufacture of chlorinated solvents. J. Toxicol. Environ. Health 6, 367-377.

Czaja, K.; Ludwicki, J.K.; Góralczyk, K.; Strucinski, P. (1997a) Effect of age and number of deliveries on mean concentration of organochlorine compounds in human milk in Poland. Bull. Environ. Contam. Toxicol. 59, 407-413.

Czaja, K.; Ludwicki, J.K.; Góralczyk, K.; Strucinski, P. (1997b) Organochlorine pesticides, HCB and PCBs in human milk in Poland. Bull. Environ. Contam. Toxicol. 59, 769-775.

Czaja, K.; Ludwicki, J.K.; Góralczyk, K.; Strucinski, P. (1999) Effect of changes in excretion of persistent organochlorine compounds with human breast milk on related exposure of breast-fed infants. Arch. Environ. Contam. Toxicol. 36, 498-503.

Czech Hydrometeorological Institute (2000) - Air Quality Protection Division. Air Pollution in the Czech Republic in 2000. http://www.chmi.cz/uoco/isko/groce/gr00e/aobsah.html.

Dachs, J.; Lohmann, R.; Ockenden, W.A.; Méjanelle, L.; Eisenreich, S.J.; Jones, K.C. (2002) Oceanic biogeochemical controls on global dynamics of persistent organic pollutants. Environ. Sci. Technol. 36, 4229-4237.

Dallaire, F.; Dewailly, E.; Laliberté, C.; Muckle, G.; Ayotte, P. (2002) Temporal trends of organochlorine concentrations in umbilical cord blood of newborns from the Lower North Shore of the St. Lawrence River (Québec, Canada). Environ. Health Persp. 110, 835-838.

Dalla Valle, M.; Dachs, J.; Sweetman, A.J.; Jones, K.C. (2004) The maximum reservoir capacity of vegetation for persistent organic pollutants: implications for global cycling. Global Biogeochem Cycles 18, GB4032, doi:10.1029/2004GB002334.

Dann, T.; Krieger, K. (2000) Monitoring of persistent toxic substances in Ontario –Great Lakes Basin (1994-1999). Environmental Technology Centre, Analysis and Air Quality Division, Environment Canada, Report No. AAQD 2000-1.

Dannenberger, D. (1996) Chlorinated microcontaminants in surface sediments of the Baltic Sea – investigations in the Belt Sea, the Arkona Sea and the Pomeranian Bight. Mar. Pollut. Bull. 32, 772-781.

Davidson, D.A.; Wilkinson, A.C.; Blais, J.M.; Kimpe, L.E.; McDonald, K.M.; Schindler, D.W. (2003) Orographic cold-trapping of persistent organic pollutants by vegetation in mountains of Western Canada. Environ. Sci. Technol. 37, 209-215.

Davidson, D.A.; Wilkinson, J.M.; Kimpe, L.E.; Blais, A.C. (2004) Persistent organic pollutants in air and vegetation from the Canadian Rocky Mountains. Environ. Toxicol. Chem. 23, 540-549.

Davies, D.; Mes, J. (1988) Comparison of the residue levels of some organochlorine compounds in breast milk of the general and indigenous Canadian populations. Bull. Environ. Contam. Toxicol. 40, 647-654.

Davis, B.D.; Morgan, R.C. (1986) Hexachlorobenzene in hazardous waste sites. In: Morris, C.R.; Cabral, J.R.P. (eds), Hexachlorobenzene: Proceedings of an International Symposium. IARC Sci. Publ. 77. Lyon, pp. 23-30.

Debets, F.M.H.; Strik. J.J.T.W.A. (1979) An approach to elucidate the mechanism of hexachlorobenzene-induced hepatic porphyria, as a model for the hepatotoxicity of polyhalogenated aromatic compounds (PHAs). In: Strik. J.J.T.W.A.; Koemans, J.H. (eds). Chemical porphyria in man, pp. 181-208. Elsevier/North Holland Biomedical Press, Amsterdam.

de Boer, J. (1989) Organochlorine compounds and bromodiphenylethers in livers of Atlantic cod (Gadusmorhua) from the North Sea, 1977-1987. Chemosphere 18, 2131-2140.

de Brito, A. P.X.; Ueno, D.; Takahashi, S.; Tanabe, S. (2002a) Organochlorine and butyltin residues in walleye pollock (*Theraga chalcogramma*) from Bering Sea, Gulf of Alaska and Japan Sea. Chemosphere 46, 401-411.

de Brito, A.P.X.; Bruning, I.M.R.D.A.; Moreira, I. (2002b) Chlorinated pesticides in mussels from Guanabara Bay, Rio de Janeiro, Brazil. Mar. Pollut. Bull. 44, 71-81.

de Brito, A.P.X.; Takahashi, S.; Ueno, D.; Iwata, H.; Tanabe, S.; Kubodera, T. (2002c) Organochlorine and butyltin residues in deep-sea organisms collected from the western North Pacific, off Tohoku, Japan. Mar. Pollut. Bull. 45, 348-361.

de Cruz, I.; Mougin, C.; Grolleau, G. (1997) Chlorinated hydrocarbons in eggs of grey heron (*Ardea cinerea L.*) in France (Lac de Grandlieu). Chemosphere 35, 1003-1009.

De Felip, E.; di Domenico, A.; Miniero, R.; Silvestroni, L. (2004) Polychlorobiphenyls and other organochlorine compounds in human follicular fluid. Chemosphere 54, 1445-1449.

DEFRA. (2004) e-Digest of Environmental Statistics, Department for Environment, Food and Rural Affairs. Published March 2004. http://www.defra.gov.uk/environment/statistics/index.htm.

de Kock, A.C.; Best, P.B.; Cockcroft, V.; Bosma, C. (1994) Persitent organochlorine residues in small cetaceans from the east and west coasts of Southern Africa. Sci. Total Environ. 154, 153-162.

Del Grande, M.; Rezende, M.O.O.; Rocha, O. (2003) Distribution or organochlorine compounds in water and sediments from Piracicaba River Basin, SP Brazil. Quim. Nova 26, 678-686.

Dellinger, B.; Taylor, P.H.; Tirey, D.A. (1991) Minimization and control of hazardous combustion by-products. Cincinnati, Ohio, US Environmental Protection Agency, Risk Reduction Laboratory (EPA 600/S2-90/039).

Del Vento, S.; Dachs, J. (2002) Prediction of uptake dynamics of persistent organic pollutants by bacteria and phytoplankton. Environ. Toxicol. Chem. 21, 2099-2107.

de March, B.G.E.; de Wit, C.A.; Muir, D.C.G. (1998) Persistent organic pollutants, Ch 6. In: Wilson, S.J.; Murray, J.L.; Huntigton, H.P. (eds). AMAP assessment report: Arctic Pollution Issues. Arctic Monitoring and Assessment Programme (AMAP). Oslo, Norway. 183-372.

de Mora, S.; Sheikholeslami, M.R. (2002) Final Report: Interpretation of Caspian Sea Sediment Data. ASTP: Contaminant Screening Programme.

den Besten, C.; Bennik, M.H.J.; Bruggeman, I.; Schielen, P.; Kuper, F.; Brouwer, A.; Koeman, J.H.; Vos, J.G.; Van Bladeren, P.J. (1993) The role of oxidative metabolism in hexachlorobenzene-induced porphyria and thyroid hormone homeostasis: a comparison with pentachlorobenzene in a 13-week feeding study. Toxicol. Appl. Pharmacol. 119, 181-194.

den Tonkelaar, E.; van Esch, G. (1974) No-effect levels of organochlorine pesticides based on induction of microsomal liver enzymes in short-term toxicity experiments. Toxicol. 2, 71-380.

Deutch, B.; Hansen, J.C. (2000) High human plasma levels of organochlorine compounds in Greenland, Regional differences and lifestyle effects. Dan. Med. Bull. 47, 132-137.

Deutscher, R.L.; Cathro, K.J. (2001) Organochlorine formation in magnesium electrowinning cells. Chemosphere 43, 147-155.

Dewailly, E.; Ayotte, P.; Bruneau, S.; Laliberté, C.; Muir, D.C.G.; Norstrom, R.J. (1993) Inuit exposure to organochlorines through the aquatic food chain in Arctic Quebec. Environ. Health Persp. 101, 618-620.

Dewailly, E.; Dodin, S.; Verrault, R.; Ayotte, P.; Sauve, L.; Brisson, J. (1994) High organochlorine burden in women with estrogen receptor-positive breast cancer. J. Natl. Cancer Inst. 86, 232-234.

Dewailly, E.; Hansen, J.C.; Pedersen, H.S.; Mulvad, G.; Ayotte, P.; Weber, J.P.; Lebel, G. (1995) Concentrations of PCBs in various tissues from autopsies in Greenland. Organohalogen Compds. 26, 175-177.

Dewailly, E.; Ayotte, P.; Laliberté, C.; Weber, J.-P.; Gingras, S.; Nantel, A. (1996) Polychlorinated biphenyl (PCB) and dichlorodiphenyl (DDE) concentrations in the breast milk of women in Quebec. Am. J. Public Health 86, 1241-1246.

Dewailly, E.; Mulvard, G.; Pedersen, H.S.; Ayotte, P.; Demers, A.; Weber, J.-P.; Hansen, J.C. (1999) Concentration of organochlorines in human brain, liver, and adipose tissue autopsy samples from Greenland. Environ. Health Persp. 107, 823-828.

Dewailly, E.; Ayotte, P.; Bruneau, S.; Gingras, S.; Belles-Isles, M.; Roy, R. (2000) Susceptibility to infections and immune status in Inuit infants exposed to organochlorines. Environ. Health Persp. 108, 205-211.

do Nascimentoa, N.R.; Nicolab, S.M.C.; Rezendec, M.O.O.; Oliveiraa, T.A.; Öberg, G. (2004) Pollution by hexachlorobenzene and pentachlorophenol in the coastal plain of São Paulo state, Brazil. Geoderma 121, 221–232.

Dogheim, S.M.; el-Shafeey, M.; Afifi, A.M.; Abdel-Aleem, F.E.; (1991) Levels of pesticide residues in Egyptian human milk samples and infant dietary intake. J. Assoc. Off. Anal. Chem. 74, 89-91.

Donald, D.B.; Syrgiannis, J.; Crosley, R.W.; Holdsworth, G.; Muir, D.C.G.; Rosenberg, B.; Sole, A.; Schindler, D.W. (1999) Delayed deposition of organochlorines at a temperate glacier. Environ. Sci. Technol. 33, 1794-1798.

Donnewald, H.; Astolfi, E.; Belifera, J.C.; Fernandez, J.C.G. (1979) Contaminacion del medio en el sector Antarctico Argentino. 1, Plagiucidas organo-clorados en grasa del pinguinos papua. Contibuciones del Instituto Antarctico Argentino, 239, 111-119.

Dore, C.J.; Goodwin, J.W.L.; Watterson, J.D.; Murrells, T.P.; Passant, N.R.; Hobson, M.M.; Haigh, K.E.; Baggott, S.L.; Pye, S.T.; Coleman, P.J.; King, K.R. (2003) UK Emissions of Air Pollutants 1970 to 2001. AEA Technology Report. National Environmental Technology Centre.

Dubois, M.; Grosse, Y.; Thome, J.P.; Kremers, P.; Pfohl-Leszkowicz, A. (1997) Metabolic activation and DNA adducts detection as biomarkers of chlorinated pesticide exposures. Water Air Soil Poll. 2, 17-24.

Duinker, J.C.; Hillebrand, M.T.J. (1979) Behaviour of PCB, pentachlorobenzene, hexachlorobenzene, α -HCH, γ -HCH, β -HCH, dieldrin, endrin and *p*,*p*'-DDD in the Rhine-Meuse Estuary and the adjacent coastal area. Neth. J. Sea Res. 13, 256-281.

Durham, R.W.; Oliver, B.G. (1983) History of Lake Ontario contamination from the Niagara River by sediment radiodating and chlorinated hydrocarbon analysis. J. Great Lakes Res. 9, 160-168.

Ecker, S.; Horak, O. (1994) Pathways of HCB-contamination oil pumpkin seeds. Chemosphere 29, 2135-2145.

Ecobichon, D.J. (1996) Toxic effects of pesticides. In: Klaassen, C.D. (ed), Casarett and Doull's Toxicology: the Basic Science of Poisons, 5th Edition. McGraw-Hill, New York, pp.677.

Eggens, M.L.; Bakker, J.F. (2001) Toxicity of dredged material polluted with hexachlorobenzene (HCB) – is there a risk for organisms living in the Ems-Dollard Estuary? Wadden Sea Newsletter 2001 No. 2.

Eisenreich, S.J.; Looney, B.B.; Thornton, J.D. (1981) Airborne organic contaminants in the Great Lakes ecosystem. Environ. Sci. Technol. 15, 30-38.

Eisenreich, S.J.; Capel, P.D.; Robbins, J.A.; Bourboniere, R. (1989) Accumulation and diagenesis of chlorinated hydrocarbons in lacustrine sediments. Environ. Sci. Technol. 23. 1116-1126.

Eisenreich, S.J.; Strachan, W.M.J. (1992) Estimating atmospheric deposition of toxic substances to the Great Lakes - An update: Proceedings of a workshop, Burlington, 31 January-2 February 1992. Burlington, Ontario, Canada Centre for Inland Waters.

Ellenton, J.A.; McPherson, M.F. (1983) Mutagenicity studies on herring gulls from different locations on the Great Lakes. I. Sister chromatid exchange rates in herring-gull embryos. J. Toxicol. Environ. Health 12, 317-324.

Ellenton, J.A.; McPherson, M.F.; Maus, K.L. (1983) Mutagenicity studies on herring gulls from different locations on the Great Lakes. II. Mutagenic evaluation of extracts of herring gull eggs in a battery of *in vitro* mammalian and microbial tests. J. Toxicol. Environ. Health 12, 325-336.

El-Gendy, K.S.; Abdalla, A.A.; Aly, H.A.; Tantawy; El-Sebae, A.H. (1991) Residue levels of chlorinated hydrocarbon compounds in water and sediment samples from Nile Branches in the Delta, Egypt. J. Environ. Sci. Health B26, 15-36.

Elissalde, M.H.; Clark, D.E. (1979) Testosterone metabolism by hexachlorobenzene-induced hepatic microsomal enzymes. Am. J. Vet. Res. 40, 1762-1766.

Elkin, B.T.; Bethke, R.W. (1995) Environmental contaminants in caribou in the Northwest Territories, Canada. Sci. Total Environ. 160, 307-321.

Elliot, J.E.; Wilson, L.K.; Langelier, K.W.; Norstrom, R.J. (1996) Bald eagle mortality and chlorinated hydrocarbon contaminants in livers from British Columbia, Canada, 1989-1994. Environ. Pollut. 94, 9-18.

Elliot, J.E.; Machmer, M.M.; Wilson, L.K.; Henry, C.J. (2000) Contaminants in ospreys from the Pacific Northwest: II. Organochlorine pesticides, polychlorinated biphenyls, and mercury, 1991-1997. Arch. Environ. Contam. Toxicol. 38, 93-106.

El Nabawi, A.; Heinzow, B.; Kruse, H.; Nabawi, A.E. (1987) Residue levels of organochlorine chemicals and polychlorinated biphenyls in fish from the Alexandria region, Egypt. Arch. Environ. Contam. Toxicol. 16, 689-696.

El Nemr, A.; Abd-Allah, A.M.A. (2004) Organochlorine contamination in some marketable fish in Egypt. Chemosphere 54, 1404-1406.

EMEP. Co-operative Program for Monitoring and Evaluation of the Long-Range Transmission of Air Pollutants in Europe. Berg, T.; Hjellbrekke, A.-G.; Skjelmoen, J.-E. Norwegian Institute for Air Research. Annual Reports 1996, 2000-2003. http://www.nilu.no/projects/ccc/reports/

Engst, R.; Macholz, R.M.; Kujawa, M. (1977) The metabolism of lindane in a culture of mould and the degradation scheme of lindane. Chemosphere 6, 401-418.

Erdoğrul, O.; Covaci, A.; Kurtul, N.; Schepens, P. (2004) Levels of organohalogenated persistent pollutants in human milk from Kahramanmaraş region, Turkey. Environ. Int. 30, 659-666.

Eriksson, G.; Jensen, S.; Kylin, H.; Strachan, W. (1989) The pine needles as a monitor of atmospheric pollution. Nature 341, 42-44.

Ernst, W. (1986) Hexachlorobenzene in the marine environment: distribution, fate and ecotoxicological aspects. In: Morris, C.R.; Cabral, J.R.P. (eds), Hexachlorobenzene: Proceedings of an International Symposium. IARC Sci. Publ. 77. Lyon, pp. 211-222.

Espeland, O.; Kleivane, L.; Haugen, S.; Skaare, J.U. (1997) Organochlorines in mother and pup pairs in two Arctic seal species: harp seal (*Phoca groenlandica*) and hooded seal (*Cystophora cristata*). Mar. Environ. Res. 44, 315-330.

Evenset, A.; Christensen, G.N.; Skotvold, T.; Fjeld, E.; Schlabach, M.; Wartena, E.; Gregor, D. (2004) A comparison of organic contaminants in two high Arctic lake ecosystems, Bjørnøya (Bear Island), Norway. Sci. Total Environ. 318, 125-141.

Ezendam, J.; Staedtler, F.; Pennings, J.; Vandebriel, R.J.; Pieters, R.; Harleman, J.H.; Vos, J.G. (2004) Toxicogenomics of subchronic hexachlorobenzene exposure in brown Norway rats. Environ. Health Persp. 112, 782-791.

Falandysz, J. (1984) Organochlorine pesticides and PCB in herring from the Southern Baltic, 1981. Z. Lebesm. Unter. Forsch. 179, 20-23.

Falandysz, J.; Kannan, K. (1992) Organochlorine pesticide and polychlorinated biphenyl residues in slaughtered and game animal fats from the northern part of Poland. Lebensm. Unters. Forsch. 195, 17-21.

Falandysz, J.; Kannan, K.; Tanabe, S.; Tatsukawa, R. (1994) Organochlorine pesticides and polychlorinated biphenyls in cod-liver oils: North Atlantic, Norwegian Sea, North Sea and Baltic Sea. Ambio 23, 288-293.

Falandysz, J.; Danisiewicz, D.D.; Strandberg, L.; Strandberg, B.; Berqvist, P.-A.; Rappe, C. (1997) Pentachlorobenzene, HCB and DDT in a pelagic food chain in the Baltic Sea. Organohalogen Compds. 32, 370-373.

Falandysz, J.; Brudnowska, B.; Iwata, H.; Tanabe, S. (1998) Seasonal concentrations of PCBs and organochlorine pesticides (OCS) in the ambient air in the city of Gdansk, Poland. Organohalogen Compds. 39, 219-222.

Falandysz, J. (2000). Residues of hexachlorobenzene in Baltic fish and estimation of daily intake of this compound and pentachlorobenzene with fish and fishery products in Poland. Polish J. Environ. Stud. 9, 377-383.

Falandysz, J.; Strandberg, L.; Strandberg, B.; Bergqvist, P-A.; Rappe C. (2000a). Pentachlorobenzene and hexachlorobenzene in fish in the Gulf of Gdańsk. Polish J. Environ. Stud. 9, 129-132.

Falandysz, J.; Trzosińska, A.; Szefer, P.; Warzocha, J.; Draganik, B. (2000b) The Baltic Sea: especially southern and eastern regions. In: Sheppard, C.R.C. (ed), W Seas at the Millenium: an Environmental Evaluation. Vol. I Regional Chapters: Europe, The Americas and West Africa. Elsevier Science Ltd, pp. 99-120.

Falandysz, J.; Brudnowska, B.; Kawano, M.; Wakimoto, T. (2001) Polychlorinated biphenyls and organochlorine pesticides in soils from the southern part of Poland. Arch. Environ. Contam. Toxicol. 40, 173-178.

Falcó, G.; Bocio, A.; Llobet, J.M.; Domingo, J.L.; Casas, C.; Teixidó, A. (2003) Dietary Intake of hexachlorobenzene in Catalonia, Spain. Sci. Total Environ. 322, 63-70.

FAO/WHO (1970) Hexachlorobenzene Evaluation session of the Codex Committee on Pesticide Residues (JMPR).

FAO/WHO (1975) Quintozene Evaluation. Eighth session of the Codex Committee on Pesticide Residues (JMPR).

FAO/WHO (1995) Quintozene Evaluation. Review Meeting of the Codex Committee on Pesticide Residues (JMPR).

FAO (2001) Inventory of obsolete, unwanted and/or banned pesticide stocks in Africa and the Near East, Food and Agriculture Organization of the United Nations, Rome, Italy.

Fathepure, B.Z.; Tiedje, J.M.; Boyd, S.A. (1988) Reductive dechlorination of hexachlorobenzene to tri- and dichlorobenzenes in anaerobic sewage sludge. Appl. Environ. Microbiol. 52, 677-680.

Fernández, P.; Grimalt, J.O. (2003) On the global distribution of persistent organic pollutants. Chimia 57, 514-521.

Ferrer, A.; Bona, M.A.; Castellano, M.; To-Figueras, J.; Brunet, M. (1992) Organochlorine residues in human adipose tissue of the population of Zaragoza (Spain). Bull. Environ. Contam. Toxicol. 48, 561-566.

Fillmann, G.; Readman, J.W.; Tolosa, I.; Bartocci, J.; Villeneuve, J.-P.; Cattini, C.; Mee, L.D. (2002) Persistent organochlorine residues in sediments from the Black Sea. Mar. Pollut. Bull. 44, 122-133.

Fingler, S.; Drevenkar, K.; Tkalcevic, B.; Smit, Z. (1992) Levels of polychlorinated biphenyls, organochlorine pesticides and chlorophenols in the Kupa River water and in drinking waters from different areas in Croatia. Bull. Environ. Contam. Toxicol. 49, 805-812.

Fisk, A.Y.; Hobson, K.A.; Norstrom, R.J. (2001) Influence of chemical and biological factors on trophic transfer of persistent organic pollutants in the Northwater Polynya marine food web. Environ. Sci. Technol. 35, 732-738.

Fitzgerald, E.F.; Hwang, S.-A.; Deres, D.A.; Bush, B.; Cook, K.; Worswick, P. (2001) The association between local fish consumption and DDE, mirex, and HCB concentrations in the breast milk of Mohawk women at Akwesasne. J. Exp. Anal. Environ. Epidemiol. 11, 381-388.

Fowler, S.W.; Villeneuve, J.-P.; Burns, K.A. (1986) Vertical flux of hexachlorobenzene in coastal waters of the north-west Mediterranean Sea. In: Morris, C.R.; Cabral, J.R.P. (eds), Hexachlorobenzene: Proceedings of an International Symposium. IARC Sci. Publ. 77. Lyon, pp. 53-59.

Fox, W.M.; Connor, L.; Copplestone, D.; Johnson, M.S.; Leah, R.T. (2001) The organochlorine contamination history of the Mersey estuary, UK, revealed by analysis of sediment cores from salt marshes. Mar. Environ. Res. 51, 213-227.

Frank, R.; Rasper, J.; Smout, M.S.; Braune, H.E. (1988) Organochlorine residues in adipose tissues, blood and milk from Ontario residents, 1976-1985. Can. J. Public Health 79, 150-158.

Franke, B.; Giegrich, J.; Müller, F. (1996) Persistent organic pollutants in Germany: release inventory and abatement options. Progress Report, German Federal Environmental Agency, Contract F + E 10402365.

Franson, J.C.; Hollmén, T.E.; Flint, P.L.; Grand, J.B.; Lanctot, R.B. (2004) Contaminants in molting long-tailed ducks and nesting common eiders in the Beaufort Sea. Mar. Pollut. Bull. 48, 504-513.

Frölich Von, K.; Steinbach, F.; Klima, F.; Tataruch, F.; Streich, J.; Wisser, J.; Achazi, R. (2001) Charakterisierung des gesundheisstatus von rehen (*Capreolus capreolus*) in gebieten mit hoher schadstoffbelastung (cadmium, blei und PCB) in vergleich zu gering belasteten gebieten – I. Mitteilung: immunologische befunde. Z. Jagdwiss. 47, 125-144.

Fromberg, A.; Cleeman, M.; Carlsen, L. (1999) Review on persistent organic pollutants in the environment of Greenland and Faroe Islands. Chemosphere 38, 3075-3093.

Führer, U.; Deiβler, A.; Schreitmüller, J.; Ballschmiter, K. (1997) Analysis of halogenated methoxybenzenes and hexachlorobenzene (HCB) in the piocogram m-3 range in marine air. Chromatog. 45, 414-427.

Fürst, P.; Fürst, C.; Wilmers, K. (1994) Human milk as a bioindicator for body burden of PCDDs, PCDFs, organochlorine pesticides, and PCBs. Environ. Health Persp. 102 (suppl 1), 187-194.

Gabrielsen, G.W.; Skaare, J.U.; Polder, A.; Bakken, V. (1995) Chlorinated hydrocarbons in glaucous gulls (*Larus hyperboreus*) in the southern part of Svalbard. Sci. Total Environ. 160/161, 337-346.

Gaggi, C.; Bacci, E.; Calamari, D.; Fanelli, R. (1985) Chlorinated hydrocarbons in plant foliage: an indication of the tropospheric contamination level. Chemosphere 14, 1673-1686.

Galarini, R.; Haouet, M.N.; Elia, A.C. (2002) Heavy metals, HCB and p,p'-DDE in *Ictalurus melas* Raf. From Trasimeno and Corbara Lakes, Italy. Bull. Environ. Contam. Toxicol. 68, 230-236.

Galassi, S.; Guzzela, L.; Battegazzore, M.; Carrieri, A. (1994) Biomagnification of PCBs, pp'-DDE, and HCB in the River Po ecosystem (northern Italy). Ecotoxicol. Environ. Safe. 29, 174-186.

Galassi, S.; Valsecchi, S.; Tartari, G.A. (1997) The distribution of PCBs and chlorinated pesticides in two connected Himalayan lakes. Water Air Soil Pollut. 99, 717-725.

Gauthier, J.M.; Metcalfe, C.D.; Sears, R. (1997) Chlorinated organic contaminants in blubber biopsies from Northwestern Atlantic balaenopterid whales summering in the Gulf of St Lawrence. Mar. Environ. Res. 44, 201-223.

GESAMP (1985) Interchange of pollutants between the atmosphere and the ocean. IMO/FAO/UNESCO/WMO/WHO/IAEA/UN/UNEP. GESAMP Reports and Studies No. 23, 55p.

GHD-CH2M Hill (1992) North Head and Malabar sewage treatment plants-monitoring of incinerator emissions and ambient conditions. Final report, Sydney, Australia.

Gilbertson, M.; Fox, G.A. (1977) Pollutant-associated embryonic mortality of Great Lakes herring gulls. Environ. Pollut. 12, 211-216.

Gilbertson, M. (1979) Hexachlorobenzene (HCB) in Canada. Ottawa, Ontario, Environment Canada, Environmental Protection Service (Unpublished report).

Gilman, A.; Dewailly, E.; Feeley, M.; Jerome, V.; Kuhnlein, H.; Kwavnick, B.; Neve, S.; Tracy, B.; Usher, P.; van Oostdam, J.; Walker, J.; Wheatley, B. (1997) Human Health. In: Jensen, J.; Adare, K.; Shearer, R. (eds), Canadian Arctic Contaminants Assessment Report. Chapter 2. Ottawa, Indian and Northern Affairs, Canada. 295-378.

Gladen, B.C.; Monaghan, S.C.; Lukyanova, E.M.; Hulchiy, O.P.; Shkyryak-Nyzhnyk, Z.A.; Sericano, J.L.; Little, R.E. (1999) Organochlorines in breast milk from two cities in Ukraine. Environ. Health Persp. 107, 459-462.

Gluszynski, P. (2002) Persistent organic pollutants in Poland: study on human breast milk. Waste Prevention Association, Krakow, Poland. http://www.mindfully.org.Health/2002/Breast-Milk-PolandApr02.htm

Glynn, A.W.; Wernroth, L.; Atuma, S.; Linder, C.-E.; Aune, M.; Nilsson, I.; Darnerud, P.O. (2000a) PCB and chlorinated pesticide concentrations in swine and bovine adipose tissue in Sweden 1991-1997: spatial and temporal trends. Sci. Total Environ. 246, 195-206.

Glynn, A.W.; Wolk, A.; Aune, M.; Atuma, S.; Zettermark, S.; Mæhle-Scmid, M.; Darnerud, P.O.; Becker, W.; Vessby, B.; Adami, H.-O. (2000b) Serum concentrations of organochlorines in men: a search for markers of exposure. Sci. Total Environ. 263, 197-208.

Glynn, A.W.; Granath, F.; Aune, M.; Atuma, S.; Darnerud, P.O.; Bjerselius, R.; Vainio, H.; Weiderpass, E. (2003) Organochlorines in Swedish women: determinants of serum concentrations. Environ. Health Persp. 111, 349-355.

Goergii, S.; Bachour, G.; Elmfada, I.; Brunn, H. (1995) PCB congeners in human milk in Germany from 1984/5 and 1990/91. Bull. Environ. Contam. Toxicol. 54, 541-545.

Goerke, H.; Weber, K. (1998) The bioaccumulation pattern of organochlorine residues in *Lanice conchilega* (Polychaeta) and its geographic variation between the English Channel and the German Bight. Chemosphere 37, 1283-1298.

Goerke, H.; Weber, K.; Bornemann, H.; Ramdohr, S.; Plötz, J. (2004) Increasing levels and biomagnification of persistent organic pollutants (POPs) in Antarctic biota. Mar. Pollut. Bull. 48, 295-302

Goldstein, J.A.; Friesen, M.; Scotti, T.M.; Hickman, P.; Hass, J.R.; Bergman, H. (1978) Assessment of the contribution of chlorinated dibenzo-*p*-dioxins and dibenzofurans to hexachlorobenzene-induced toxicity, porpyria, changes in mixed function oxygenases, and histopathological changes. Toxicol. Appl. Pharmacol. 46, 633-649.

Gomez-Catalan, J.; To-Figueras, J.; Planas, J.; Rodamilans, M.; Corbella, J. (1995a) Pentachlorophenol and hexachlorobenzene in serum and urine of the population of Barcelona. Hum. Toxicol. 6, 397-400.

Gomez-Catalan, J.; Lezaun, M.; To-Figueras, J.; Corbella, J. (1995b) Organochlorine residues in the adipose tissue of the population of Navarra (Spain). Bull. Environ. Contam. Toxicol. 54, 534-540.

Gopalaswamy, U.V.; Aiyar, A.S. (1984) Biotransformation of lindane in the rat. Bull. Environ. Contam. Toxicol. 32:148-156.

Gorski, T.; Gorska, E.; Gorecka, D.; Sikora, M. (1986) Hexachlorobenzene is non-genotoxic in short-term tests. In: Morris, C.R.; Cabral, J.R.P. (eds), Hexachlorobenzene: Proceedings of an International Symposium. IARC Sci. Publ. 77. Lyon, pp. 399-401.

Gouin, T.; Mackay, D.; Jones, K.C.; Harner, T.; Meijer, S.N. (2004) Evidence for the 'grasshopper' effect and fractionation during long-range transport of organic contaminants. Environ. Poll. 128, 139-148.

Government of Canada (1993) Hexachlorobenzene (priority substance list assessment report). Canadian Environmental Protection Act.

Granby, K.; Kinze, C.C. (1991) Organochlorines in Danish and West Greenland harbour porpoise. Mar. Pollut. Bull. 22, 458-462.

Granby, K.; Spliid, N.H. (1995) Hydrocarbons and organochlorines in common mussels from the Kattegat and the Belts and their relation to condition indices. Mar. Pollut. Bull. 30, 74-82.

Grant, D.L.; Iverson, F.; Hatina, G.V.; Villeneuver, D.C. (1974) Effects of hexachlorobenzene on liver and porphyrin levels and microsomal enzymes in the rat. Environ. Physiol. Biochem. 4, 159-165.

Grasman, K.A.; Fox, G.A.; Scanlon, P.F.; Ludwig, J.P. (1996) Organochlorine-associated immunosuppression in prefledgling Caspian terns and herring gulls from the Great Lakes: An ecoepidemiological study. Environ. Health Perspect. 104(Suppl 4), 829-842.

Green, N.E.; Knutzen, J. (2003) Organohalogens and metals in marine fish and mussels and some relationships to biological variables at reference locations in Norway. Mar. Pollut. Bull. 46, 362-377.

Greizerstein, H.B.; Stinson, C.; Mendola, P.; Buck, G.M.; Kostyniak, P.J.; Vena, J.E. (1999) Comparison of PCB congeners and pesticide levels between serum and milk from lactating women. Environ. Res. 80, 280-286.

Gregor, D.J. (1989) Deposition and recent trends of atmospherically transported trace organic compounds in Canadian Arctic snow. PhD Thesis. University of Geneva, Lancaster.

Gregor, D.J.; Gummer, W.D. (1989) Evidence of atmospheric transport and deposition of organochlorine pesticides and polychlorinated biphenyls in Canadian Arctic snow. Environ. Sci. Technol. 22, 561-565.

Greve, P.A. (1986) Environmental and human exposure to hexachlorobenzene in the Netherlands. In: Morris, C.R.; Cabral, J.R.P. (eds), Hexachlorobenzene: Proceedings of an International Symposium. IARC Sci. Publ. 77. Lyon, pp. 87-97.

Greve, P.A.; van Zoonan, P. (1990) Organochlorine pesticides and PCBs in tissues from Dutch citizens (1968-1986). Int. J. Environ. Anal. Chem. 38, 265-277.

Griffin, R.A.; Chou, S.F.J. (1981) Movement of PCBs and other persitent organic compounds through soil. Water Sci. Technol. 13, 1153-1163.

Grimalt, J.O.; Sunyer, J; Moreno, V.; Amaral, O.C.; Sala, M.; Rosell, A.; Anto, J.M.; Albaiges, J. (1994) Risk excess of soft-tissue sarcoma and thyroid cancer in a community exposed to airborne organochlorinated compound mixtures with a high hexachlorobenzene content. Internat. J. Canc. 56, 200-203.

Grimalt, J.O.; van Drooge, B.L.; Ribes, A.; Vilanova, R.M.; Fernandez, P.; Appleby, P. (2004) Persistent organochlorine compounds in soils and sediments of high altitude mountain lakes. Chemosphere 10, 1549-1561.

Gullett, B.K.; Touati, A.; Hays, M.D. (2003) PCDD/F, PCB, HxCBz, and PM emission factors for fireplace and woodstove combustion in the San Fracisco Bay Region. Environ. Sci. Technol. 37, 1758-1765.

Guruge, K.S.; Tanabe, S.; Fukuda, M.; Yamagishi, S.; Tatsukawa, R. (1997) Accumulation pattern of persistent organochlorine residues in common cormorants (*Phalacrocorax carbo*) from Japan. Mar. Pollut. Bull. 34, 186-193.

Guruge, K.S.; Tanabe, S. (2001) Contamination by persistent organochlorines and butyltin compounds in the west coast of Sri Lanka. Mar. Pollut. Bull. 42, 179-186.

Guruge, K.S.; Watanabe, M.; Tanaka, H.; Tanabe, S. (2001) Accumulation status of persistent organochlorines in albatrosses from the North Pacific and the Southern Ocean. Environ. Poll. 114, 389-398.

Güttes, S.; Failing, K.; Neumann, K.; Kleinstein, J.; Georgii, S.; Brunn, H. (1998) Chlororganic pesticides and polychlorinated biphenyls in breast tissue of women with benign and malignant breast disease. Arch. Environ. Contam. Toxicol. 35, 140-147.

Guzzella, L. (1997) PCBs and organochlorine pesticides in lake Orta (Northern Italy) sediments. Water Air Soil Pollut. 99, 245-254.

Haarich, M.; Lang, T.; Bade, T.; Wosniok, W.; Dethlefsen, V. (2002) Temporal trends of persistent organochlorine compounds in North Sea Dab (*Limanda limanda*) in the period 1987-1998. EFFSTAT-Absclussbericht, 2-15.

Hahn, M.E.; Goldstein, J.A.; Linko, P.; Gasiewicz, T.A. (1989) Interaction of hexachlorobenzene with the receptor for 2,3,7,8-tetrachlorodibenzo-*p*-dioxin *in vitro* and *in vivo*. Evidence that hexachlorobenzene is a weak Ah receptor agonist. Arch. Biochem. Biophys. 270, 344-355.

Halsall, C.J.; Bailey, R.; Stern, G.A.; Barrie, L.A.; Fellin, P.; Muir, D.C.G.; Rosenberg, B.; Rovinsky, F.Y.; Kononov, E.Y.; Pastukhov, B. (1998) Multi-year observations of organohalogen pesticides in the Arctic atmosphere. Environ. Pollut. 102, 51-62.

Hanoaka, T.; Takahashi, Y.; Kobayashi, M.; Sasaki, S.; Usuda, M.; Okubo, S.; Hayashi, M.; Tsugane, S. (2002) Residuals of beta-hexachlorocyclohexane, dichlorodiphenyltrichloroethane, and hexachlorobenzene in serum, and relations with consumption of dietary components in rural residents in Japan. Sci. Total Environ. 286, 119-127.

Hansen, J.C. (1998) Pollution and Human Health. In AMAP Assessment report: Arctic pollution issues. Oslo, Norway. pp. 775-837.

Hansen, L.J.; Schwacke, L.H.; Mitchum, G.B.; Hohn, A.A.; Wells, R.S.; Zolman, E.S.; Fair, P.A. (2003) Geographic variation in polychlorinated biphenyl and organochlorine pesticide concentrations in the blubber of bottlenosed dolphins from the US Atlantic coast. Sci. Total Environ. 319, 147-172.

Hardell, L.; van Bavel, B.; Lindström, G.; Carlberg, M.; Dreidfaldt, C.; Wijkström, H.; Starkhammar, H.; Eriksson, M.; Hallquist, A.; Kolmert, T. (2003) Increased concentrations of polychlorinated biphenyls, hexachlorobenzene, and chlordanes in mothers of men with testicular cancer. Environ. Health Persp. 111, 930-934.

Hargrave, B.T.; Vass, W.P.; Erickson, P.E.; Fowler, B.R. (1988) Atmospheric transport of organochlorines to the Arctic Ocean. Tellus, 40B, 480-493.

Hargrave, B.T.; Vass, W.P.; Erickson, P.E.; Fowler, B.R. (1989) Distribution of chlorinated hydrocarbon pesticides and PCBs in the Arctic Ocean. Canad. Tech. Rep. Fish. Aquatic. Sci. 1644, ix + 224.

Hargrave, B.T.; Harding, G.C.; Vass, W.P.; Erickson, P.E.; Fowler, B.R.; Scott, V. (1992) Organochlorine pesticides and polychlorinated biphenyls in the Arctic Ocean. Arch. Environ. Contam. Toxicol. 22, 41-54.

Hargrave, B.T.; Barrie, L.A.; Bidleman, T.F.; Welch, H.E. (1997) Seasonality in exchange of organochlorines between Arctic air and seawater. Environ. Sci. Technol. 31, 3258-3266.

Harner, T.; Mackay, D. (1995) Measurement of octanol-air partition coefficients for chlorobenzenes, HCB and DDT. Environ. Sci. Technol. 29, 1599-1606.

Harris, C.A.; O'Hagen, S.; Merso, G.H.J. (1999) Organochlorine pesticide residues in human milk in the United Kingdom, 1997-8. Hum. Exp. Toxicol. 18, 602-606.

Harris, C.A.; Woolridge, M.W.; Hay, A.W.M. (2001) Factors affecting the transfer of organochlorine pesticide residues to breast milk. Chemosphere 43, 243-256.

Harrison, N.; Gangaiya, P.; Morrison, R.J. (1996) Organochlorines in the coastal marine environment of Vanuatu and Tonga. Marine Pollut. Bull. 35, 575-579.

Haworth, S.; Lawlor, T.; Mortelmans, K.; Speck, W.; Zeiger, E. (1983) Salmonella mutagenicity test results for 250 chemicals. Environ. Mutagen. 5 Suppl. 1, 1-142.

Hayton, A. (2001) Sport Fish Contaminants Monitoring Program, Ontario Ministry of the Environment, Personal communication. Cited in Bailey (2000).

Heemken, O.P.; Statchel, B.; Theobald, N.; Wenclawiak, B.W. (2000) Temporal variability of organic micropollutants in suspended particulate matter of the River Elbe at Hamburg and the River Mulde at Dessau, Germany. Arch Environ. Contam. Toxicol. 38, 11-31.

Hellou, J.; Payne, J.F. (1993) Polychlorinated dibenzo-*p*-dioxins and dibenzofurans in cod (*Gadus morhua*) from the Northwest Atlantic. Mar. Environ. Res. 36, 117-128.

Hellou, J.; Warren, W.G.; Mercer, G. (1995) Organochlorines in pleuronectidae: comparison between three tissues of three species inhabiting the Northwest Atlantic. Arch. Environ. Contam. Toxicol. 29, 302-308.

Hellou, J.; Parsons, D.; Mercer, G. (1997) Organochlorine contaminants in the Northern shrimp, *Pandualus borealis*, collected from the Northwest Atlantic. Mar. Environ. Res. 44, 99-113.

Hellström, A.; Kylin, H.; Strachan, W.M.J.; Jensen, S. (2004) Distribution of some organochlorine compounds in pine needles from Central and Northern Europe. Environ. Poll. 128, 29-48.

Helsinki Commission, Baltic Marine Environment Protection Commission (2002) Environment of the Baltic Sea area 1994-1998. Baltic Sea Environmental Proceedings No. 82B.

Hendriks, A.J.; Ma, C.-W.; Brouns, J.J.; de Ruiter-Dijkman, E.M.; Gast, R. (1995) Modelling and monitoring organochlorine and heavy metal accumulation in soils, earthworms, and shrews in Rhine-Delta floodplains. 29, 115-127.

Henriksen, E.O.; Gabrielsen, G.W.; Skaare, J.U. (1998) Validation of the use of blood samples to assess tissue concentrations of organochlorines in glaucous gulls, *Larus hyperboreus*. Chemosphere 37, 2627-2643.

Henriksen, E.O.; Gabrielsen, G.W.; Trudeau, S.; Wolkers, J.; Sagerup, K.; Skaare, J.U. (2000) Organochlorines and possible biochemical effects in glaucous gulls (*Larus hyperboreus*) from Bjørnøya, the Barents Sea. Arch. Environ. Contam. Toxicol. 38, 234-243.

Herbert, B.M.J.; Halsall, C.J.; Fitzpatrick, L.; Jones, K.C.; Thomas, G.O.; Kallenborn, R. (2003) Investigating the short-term fluctuations of PCBs and OC pesticides in surface snow in the Norwegian Arctic. Submitted to Environ. Sci. Technol.

Hernández, L.M.; Fernández, M.A.; Hoyas, E.; Gonález, M.J.; Garcia, J.F. (1993) Organochlorine insecticides and polychlorinated biphenyl residues in human breast milk in Madrid (Spain). Bull. Environ. Contam. Toxicol. 50, 308-315.

Herrero, C.; Ozalla, D.; Sala, M.; Otero, R.; Santiago-Silva, M.; Lecha, M.; To-Figueras, J.; Deulofeu, R.; Mascarao, J.M.; Grimalt, J.; Sunyer, J. (1999) Urinary porphyrin excretion in a human population highly exposed to hexachlorobenzene. Arch. Dermatol. 135, 400-404.

Herrmann, R. (1987) Temporal variations of some trace organics (HCB, HCH, PCB and PAH) in rainfall, runoff and in lake sediments in remote sites of New Zealand. Catena 14, 233-248.

Herrmann, R.; Baumgartner, I. (1987) Regional variation of selected polyaromatic and chlorinated hydrocarbons over the South Island of New Zealand, as indicated by their content in *Pinus radiata* needles. Environ. Pollut. 46, 63-72.

Hilbert, G.; Cederberg, T.; Büchert, A.; Andersen, L.S. (1996) Time trend studies of chlorinated pesticides, PCBs and dioxins in Danish human milk. Organohalogen Compds. 30, 123-126.

Hillebrand, M.Th.J.; Everaarts, J.M.; Razak, H.; Moelyo, D.M.; Stolwijk, L.; Boon, J.P. (1989) Input of selected chlorinated hydrocarbons into the coastal area of East Java and adjacent waters: distribution patterns in the dissolved and suspended phase. Neth. J. Sea Res. 23, 369-377.

Hippelein, M.; Kaupp, H.; Dorr, G.; McLachlan, M.S. (1993) Testing of a sampling system and analytical method for determination of semivolatile organic compounds in ambient air. Chemosphere 26, 2255-2263.

Hippelein, M.; McLachlan, M.S. (1998) Soil/air partitioning of semivolatile organic compounds. 1. Method development and influence of physical-chemical properties. Environ. Sci. Technol. 32, 310-316.

Hobbs, K.E.; Muir, D.C.G.; Mitchell, E. (2001) Temporal and biogeographic comparisons of PCBs and persistent organochlorine pollutants in the blubber of fin whales from eastern Canada in 1971-1991. Environ. Poll. 114, 243-254.

Hobbs, K.E.; Lebeuf, M.; Hammil, M.O. (2002) PCBs and OCPs in male harbour, grey, harp and hooded seals from the Estuary and Gulf of St Lawrence, Canada. Sci. Total Environ. 296, 1-18.

Hoekstra, P.F.; Muir, D.C.G.; Soloman, K.R.; O'Hara, T. (1999) Distribution of persistent organochlorines (OC) in migrating bowhead whales (*Balaena mysticus*) from Barrow, Alaska. Presentation at the 20th Annual SETAC meeting, Philadelphia PA. Nov 1999.

Hoekstra, P.F.; O'Hara, T.M.; Pallant, S.J.; Soloman, K.R.; Muir, D.C.G. (2002) Bioaccumulation of organochlorine contaminants in bowhead whales (*Balaena mysticetus*) from Barrow, Alaska. Arch. Environ. Contam. Toxicol. 42, 497-507.

Hoekstra, P.F.; Braune, B.M.; Wong, C.S.; Williamson, M.; Elkin, B.; Muir, D.C.G. (2003) Profile of persistent chlorinated contaminants, including selected chiral compounds, in wolverine (*Gulo gulo*) livers from the Canadian Arctic. Chemosphere 53, 551-560.

Hofelt, C.S.; Shea, D. (1997) Accumulation of organochlorine pesticides and PCBs by semipermeable membrane devices and *Mytilus edulis* in New Bedford Harbour. Environ. Sci. Technol. 31, 154-159.

Hoff, R.M.; Muir, D.C.G.; Grift, N.P. (1992) Annual cycle of polychlorinated biphenyls and organohalogen pesticides in the air in Southern Ontario. 1. Air concentration data. Environ. Sci. Technol. 26, 266-275.

Hoff, R.M.; Strachan, W.M.J.; Sweet, C.W.; Chan, C.H.; Shackleton, M.; Bidleman, T.F.; Brice, K.A.; Burniston, D.A.; Cussion, S.; Gatz, D.F.; Harlin, K.; Schroeder, W.H. (1994) Atmospheric deposition of toxic chemicals to the Great Lakes: a review of data through 1994. Atmospheric Environment Service, Downsview, Ontario, Canada.

Hoff, R.M.; Strachan, M.J.; Sweet, C.W.; Chan, C.H.; Shackleton, M.; Bidleman, T.F.; Brice, K.A.; Burniston, D.A.; Cussion, S.; Gatz, D.F.; Harlin, K.; Schroeder, W.H. (1996) Atmospheric deposition of toxic chemicals to the Great Lakes: a review of data through 1994. Atmos. Environ. 30, 3505-3527.

Holoubek, I.; Triska, J.; Cudlin, P.; Caslavsky, J.; Karl-Werner, S.; Kettrup, A.; Kohoutek, J.; Cupr, P.; Schneiderova, E. (1998) Project TOCOEN (Toxic Organic Compounds in the Environment), Part XXXI. The occurrence of POPs in high mountain ecosystems of the Czech Republic. Toxicol. Environ. Chem. 66, 17-25.

Holoubek, I.; Kořínek, P.; Šeda, Z.; Schneiderová, E.; Holoubková, I.; Pacl, A.; Tříska, J.; Cudlín, P.; Čáslavský, J. (2000a) The use of mosses and pine needles to detect persistent organic pollutants at local and regional scales. Environ. Pollut. 109, 283-292.

Holoubek, I.; Ansorgová, A.; Kohoutek, J.; Holoubková, I.; Shatalov, V.; Dutchak, S. (2000b) Persistent Organic Pollutants. In: Persistent, Bioaccumulative and Toxic Chemicals in Central and Eastern European Countries - State-of-the-art Report. Chapter 7. pp. 109-153. www.chmi.cz/uoco/struct/odd/ook/doc/kosetice_7-4.pdf.

Hong, C.-S.; Calambokidis, J.; Bush, B.; Steiger, G.H.; Shaw, S. (1996) Polychlorinated biphenyls and organochlorine pesticides in harbour seal pups from the inland waters of Washington state. Environ. Sci. Technol. 30, 837-844.

Hong, S.K.; Yim, U.H.; Shim, W.J.; Oh, J.R.; Lee, I.S. (2003) Horizontal and vertical distribution of PCBs and chlorinated pesticides in sediments from Masan Bay, Korea. Mar. Pollut. Bull. 46, 244-253.

Hooper, K.; Petreas, M.X.; She, J.; Visita, P.; Winkler, J.; McKinney, M.; Mok, M.; Sy, F.; Garcha, J.; Gill, M.; Stephens, R.D.; Semenova, G.; Chuvakova, T.; Paltusheva, T. (1997) Analysis of breast milk to assess exposure to chlorinated contaminants in Kazakstan. I: PCBs and organochlorine pesticides in Southern Kazakstan. Environ. Health Persp. 105, 1250-1254.

Hop, H.; Borga, K.; Gabrielsen, G.W.; Kleivane, L.; Skaare, J.U. (2002) Food web magnification of persistent organic pollutants in poikilotherms and homeotherms from the Barents Sea. Environ. Sci. Technol. 36, 2589-2597.

Horn, M.; Heinzow, B.; Dolk, G. (1994) Contamination of human milk with DDT, HCH, HCB and PCB on the territory of the former GDR. Investigation and residue interpretation. Zbl. Hyg. 196, 95-103.

Horstmann, M.; McLachlan, M.S. (1998) Atmospheric deposition of semivolatile organic compounds to two forest canopies. Atmos. Environ. 32, 1799-1809.

Hoshi, H.; Minamoto, N.; Iwata, H.; Shiraki, K.; Tatsukawa, R.; Tanabe, S.; Fujita, S.; Hirai, K.; Kinjo, T. (1998) Organochlorine pesticides and polychlorinated biphenyl congeners in wild terrestrial mammasl and birds from Chubu region, Japan: interspecies comparison of the residue levels and compositions. Chemosphere 36, 3211-3221.

Howard, P.H. (1991) Hexachlorobenzene. In: Handbook of environmental fate and exposure for organic chemicals. Vol. I. Large Production and Priority Pollutants. Lewis Publishers Inc., Chelsea, Michigan, pp. 351-359.

Howe, T.S.; Billings, S.; Stolzber, R.J. (2004) Sources of polycyclic aromatic hydrocarbons and hexachlorobenzene in spruce needles of Eastern Alaska. Environ. Sci. Technol. 38, 3294-3298.

Huestis, S.Y.; Servos, M.R.; Whittle, D.M.; Dixon, D.G. (1996) Temporal and age related trends in the levels of polychlorinated biphenyl congeners and organochlorine contaminants in Lake Ontario trout (*Salvelinus namaycush*). J. Great Lakes Res. 22, 310-330.

IADN (1998) Technical Summary of Progress under the Integrated Atmospheric Deposition Program 1990-1996. Environment Canada and the United States Environmental Protection Agency, pp 107.

IARC (1979) Hexachlorobenzene. In: IARC Monographs on the Evaluation of Carcinogenic Risk of Chemicals to Humans. Vol 20: Some Halogenated Hydrocarbons. Lyon, International Agency for Research on Cancer. 155-178.

Ip, H.M.H.; Phillips, D.J.H. (1989) Organochlorine chemicals in human breast milk in Hong Kong. Arch. Environ. Contam. Toxicol. 18, 490-494.

IPCS (1997) Hexachlorobenzene. Environmental Health Criteria 195. World Health Organisation, Geneva.

IRIS (2001) Integrated Risk Information System.

IRPTC (1985) Treatment and disposal methods for waste chemicals. International Registry of Potentially Toxic Chemicals, United Nations Environment Program, 102. Geneva, Switzerland.

Isensee, A.R.; Holden, E.R.; Woolson, E.A.; Jones, G.E. (1976) Soil persistence and aquatic bioaccumulation potential of hexachlorobenzene (HCB). J. Agr. Food Chem. 24, 1210-1214.

Iwata, H.; Tanabe, S.; Sakai, N.; Tatsukawa, R. (1993) Distribution of persistent organochlorines in the oceanic air and surface seawater and the role of ocean on their global transport and fate. Environ. Sci. Technol. 27, 1080-1098.

Iwata, H.; Tanabe, S.; Aramoto, M.; Sakai, N.; Tatsukawa, R. (1994a) Persistent organochlorine residues in sediments from the Chukchi Sea, Bering Sea and Gulf of Alaska. Mar. Pollut. Bull. 28, 746-753.

Iwata, H.; Tanabe, S.; Sakai, N.; Nishimura, A.; Tatsukawa, R. (1994b) Geographical distribution of persistent organochlorines in air, water and sediments from Asia and Oceania, and their implications for global redistribution from lower latitudes. Environ. Poll. 85, 15-33.

Iwata, H.; Tanabe, S.; Ueda, K.; Tatsukawa, R. (1995) Persistent organochlorine residues in air, water, sediments and soils from the Lake Baikal Region, Russia. Environ. Sci. Technol. 29, 792-801.

Iwata, H.; Watanabe, M.; Kim, E.-Y.; Gotoh, R.; Yasunaga, G.; Tanabe, S.; Masuda, Y.; Fujita, S. (2000) Contamination by chlorinated hydrocarbons and lead in Steller's sea eagles and white-tailed sea-eagles from Hokkaido, Japan. In: Ueta, M.; McGrady, M.J. (eds) First Symposium on Steller's and White-tailed sea eagles in East Asia. Wild Bird Society of Japan. Tokyo, Japan. pp. 91-106.

Jackson, W.A.; Pardue, J.H. (1998) Assessment of metal inhibition of reductive dechlorination of hexachlorobenzene at a superfund site. Environmental Toxicol. Chem. 17, 1441-1446.

Jacoff, F.S.; Scarberry, R.; Rosa, D. (1986) Source assessment of hexachlorobenzene from the organic chemical manufacturing industry. In: Morris, C.R.; Cabral, J.R.P. Hexachlorobenzene: Proceedings of an International Symposium. Lyon, IARC Sci. Publ. 77: 31-37.

Jan, J.; Vrecl, M.; Pogačnik, A.; Bavdek, S.V. (1999) Tissue distribution of planar and non-planar chlorobiphenyls, 4,4'-DDE and hexachlorobenzene in sheep and lambs. Chemosphere 38, 2607-2612.

Japenga, J.; Zschuppe, K.H.; de Groot, A.J.; Salomons, W. (1990) Heavy metals and organic micropollutants in floodplains of the river Rhine, 1958-1981. Netherlands Agricul. Sci. 38, 381-397.

Jarman, W.M.; Norstrom, R.J.; Muir, D.C.G.; Rosenberg, B.; Simon, M.; Baird, R.W. (1996a) Level of organochlorine compounds, including PCDDs and PCDFs, in the blubber of cetaceans from the West Coast of North America. Mar. Pollut. Bull. 32, 426-436.

Jarman, W.M.; Burns, S.A.; Bacon, C.E.; Rechtin, J.; DeBendetti, S.; Linthicum, J.L.; Walton, B.J. (1996b) High levels of HCB and DDE associated with reproductive failure in prairie falcons (*Falco mexicanus*) from California. Bull. Environ. Contam. Toxicol. 57, 8-15.

Jaward, F.M.; Barber, J.L.; Booij, K.; Dachs, J.; Lohmann, R.; Jones, K.C. (2004a) Evidence for dynamic air-water coupling and cycling of persistent organic pollutants over the open Atlantic Ocean. Environ. Sci. Technol. 2004, 38, 2617-2625.

Jaward, F.M.; Farrar, N.J.; Harner, T.; Sweetman, A.J.; Jones, K.C. (2004b) Passive air sampling of PCBs, PBDEs, and organochlorine pesticides across Europe. Environ Sci. Technol. 38, 34-41.

Jemaa, Z.; Sabbah, S.; Driss, M.R.; Bouguerra, M.L. (1986) Hexachlorobenzene in Tunisian mothers' milk, cord blood and foodstuffs In: Morris, C.R.; Cabral, J.R.P. (eds), Hexachlorobenzene: Proceedings of an International Symposium. IARC Sci. Publ. 77. Lyon, pp. 139-142.

Jensen, A.A.; Slorach, S.A. (1991) Chemical contaminants in human milk. Boca Raton, Florida. CRC Press.

Jensen, S.; Eriksson, G.; Kylin, K.; Strachan, W.M.J. (1992) Atmospheric pollution by persistent organic compounds: monitoring with pine needles. Chemosphere 24, 229-245.

Jiang, X.; Martens, D.; Schramm, K.-W.; Kettrup, A.; Xu, S.F.; Wang, L.S. (2000) Polychlorinated organic compounds (PCOCs) in waters, suspended solids and sediments of the Yangtse River. Chemosphere 41, 901-905.

Johansen, S.R.; Becher, G.; Polder, A.; Skaare, J.U. (1994) Congener-specific determination of polychlorinated biphenyls and organochlorine pesticides in human milk from Norwegian mothers living in Oslo. J. Toxicol. Environ. Health 42, 157-171.

Johnstone, R.M.; Court, G.S.; Fesser, A.C.; Bradley, D.M.; Oliphant, L.W.; MacNeil, J.D. (1996) Long-term trends and sources of organochlorine contamination in Canadian tundra peregrine falcons, *Falco peregrinus tundrius*. Environ. Pollut. 93, 109-120.

Jönsson, A.; Gustafsson, Ö.; Axelman, J.; Sundberg, H. (2003) Global accounting of PCBs in the continental shelf sediments. Environ. Sci. Technol. 37, 245-255.

Jørgensen, E.; Velvin, R.; Killie, B. (2000) Contaminants in marine sediments and organisms in the harbour areas of Harstad, Tromsø, Hammerfest and Honningsvåg 1997-98. Monitoring report no. 786/00, TA no. 1697/2000. Akvaplan-niva report 412.99.988.

Kaba, T.; Komatsu, T.; Yamada, A.; (1993) PCBs discharged from municipal solid waste incinerators. Annual Report of Kyoto Prefectural Institute of Public Health, 38, 96-99.

Kajiwara, N.; Kannan, K.; Muraoka, M.; Watanabe, M.; Takahashi, S.; Gulland, F.; Olsen, H.; Blankenship, A.L.; Jones, P.D.; Tanabe, S.; Giesy, J.P. (2001) Organochlorine pesticides, polychlorinated biphenyls, and butyltin compounds in blubber and livers of stranded California sea lions, elephant seals, and harbour seals from Coastal California, USA. Arch. Environ. Contam. Toxicol. 41, 90-99.

Kajiwara, N.; Watanabe, M.; Tanabe, S.; Nakamatsu, K.; Amano, M.; Miyazaki, N. (2002) Specific accumulation and temporal trends of organochlorine contaminants in Dall's porpoises (*Phocoenoides dalli*) from Japanese coastal waters. Mar. Pollut. Bull. 44, 1089-1099.

Kajiwara, N.; Ueno, D.; Takahashi, A.; Baba, N.; Tanabe, S. (2004) Polybrominated diphenyl ethers and organochlorines in archived northern fur seal samples from the Pacific coast of Japan, 1972-1998. Environ. Sci. Technol. 38, 3804-3809.

Kalantzi, O.I.; Alcock, R.E.; Johnston, P.A.; Santillo, D.; Stringer, R.L.; Thomas, G.O.; Jones, K.C. (2001) The global distribution of PCBs and organochlorine pesticides in butter. Environ. Sci. Technol. 35, 1013-1018.

Kalantzi, O.I.; Hewitt, R.; Ford, K.J.; Alcock, R.E.; Thomas, G.O.; Morris, J.A.; Hewer, A.; Phillips, D.; Jones, K.C.; Martin, F.L. (2004) Inter-individual differences in the ability of human milk-fat extracts to enhance the genotoxic potential of the procarcinogen benzo[a]pyrene in MCF-7 breast cells. Environ. Sci. Technol. 38, 3614-3622.

Kallenborn, R.; Planting, S.; Haugen, J.-E.; Nybø, S. (1998) Congener-, isomer- and enantiomer-specific distribution of organochlorines in dippers (*Cinclus cinclus* L.) from Southern Norway. Chemosphere 37, 2489-2499.

Kan, A.T.; Fu, G.; Hunter, M.; Chen, W.; Ward, C.H.; Tomson, M.B. (1998) Irreversible sorption of neutral hydrocarbons to sediments: experimental observations and model predictions. Environ. Sci. Technol. 32, 892-902.

Kan, A.T.; Chen, W.; Towson, M.B. (2001) Resistant desorption kinetics of chlorinated organic compounds from contaminated soil and sediment. In: Lipnick, R.L.; Hermens, J.L.M.; Jones, K.C.; Muir, D.C.G. (eds), Persistent, Bioaccumulative, and Toxic Chemicals I. Fate and Exposure. American Chemical Society, Washington, DC, pp. 112-122.

Kan-atireklap, S.; Tanabe, S.; Sanguansin, J.; Tabucanon, M.S.; Hungspreugs, M. (1997) Contamination by butyltin compounds and organochlorine residues in green mussel (*Perna virdis L.*) from Thailand coastal waters. Environ. Pollut. 97, 79-89.

Kan-atireklap, S.; Yen, N.T.H.; Tanabe, S.; Subramanian, A.N. (1998) Butyltin compounds and organochlorine residues in green mussel (*Perna virdis L.*) from India. Toxciol. Environ. Chem. 67, 409-424.

Kang, Y.; Matsuda, M.; Kwano, M.; Wakimoto, T.; Min, B. (1997) Organochlorine pesticides, polychlorinated biphenyls, polychlorinated dibenzo-*p*-dioxins and dibenzofurans in human adipose tissue from western Kyungnam, Korea. Chemosphere 35, 2107-2117.

Kannan, K.; Falandysz, J.; Yamashita, N.; Tanabe, S.; Tatasukawa, R. (1992a) Temporal trends of organochlorine concentrations in cod-liver oil from the southern Baltic proper, 1971-1989. Mar. Pollut. Bull. 24, 358-363.

Kannan, K.; Tanabe, S.; Quynh, H.T.; Hue, N.D.; Tatsukawa, R. (1992b) Residue pattern and dietary intake of persistent organochlorine compounds in foodstuffs from Vietnam. Arch. Environ. Contam. Toxicol. 22, 367-374.

Kannan, K.; Falandysz, J.; Tanabe, S.; Tatsukawa, R. (1993) Persistent organochlorines in harbour porpoises from Puck Bay, Poland. Mar. Pollut. Bull. 26, 162-165.

Kannan, K.; Tanabe, S.; Williams, R.J.; Tatsukawa, R. (1994a) Persistent organochlorine residues in human foodstuffs from Australia, Papua New Guinea and the Solomon Islands: contamination levels and human dietary exposure. Sci. Total Environ. 153, 29-49.

Kannan, K.; Wolff, M.S.; Hiatt, R.A.; Vogelman, J.; Orentreich, N. (1994b) Breast cancer and serum organochlorine residues in fish in tropical Asia and Oceania. Environ. Sci. Technol. 29, 2673-2683.

Kannan, K.; Yasunaga, Y.; Iwata, H.; Ichihashi, H.; Tanabe, S.; Tatsukawa, R. (1995a) Concentrations of heavy metals, organochlorines, and organotins in horseshoe crab, *Tachypleus tridentatus*, from Japanese coastal waters. Arch. Environ. Contam. Toxicol. 28, 40-47.

Kannan, K.; Tanabe, S.; Tatsukawa, R. (1995b) Geographical distribution and accumulation features of organochlorine residues in fish in tropical Asia and Oceania. Environ. Sci. Technol. 29, 2673-2683.

Karl, H.; Lehmann, I. (1993) Organochlorine residues in the edible part of eels of different origins. Zeit. Lebens. Unter. Forsch. 197, 385-388.

Karlsson, H.; Muir, D.C.G.; Teixiera, C.F.; Burniston, D.A.; Strachan, W.M.J.; Hecky, R.E.; Mwita, J.; Bootsma, H.; Grift, A.; Grift, N.P.; Kidd, K.A.; Rosenberg, B. (2000) Persistent chlorinated pesticides in air, water and precipitation from Lake Malawi area, Southern Africa. Environ. Sci. Technol. 34, 4490-4495.

Kashimoto, T.; Takayam, K.; Mimura, M.; Miyata, H.; Murakami, Y.; Matsumoto, H. (1989) PCDDs, PCDFs, PCBs, coplanar PCBs and organochlorinated pesticides in human adipose tissue in Japan. Chemosphere 19, 921-926.

Kaupp, H.; Umlauf, G. (1992) Atmospheric gas-particle partitioning of organic compounds: comparison of sampling methods. Atmos. Environ. 26A, 2259-2267.

Kaupp, H.; Dorr, G.; Hippelhein, M.; McLachlan, M.S.; Hutzinger, O. (1996) Baseline contamination assessment for a new resource facility in Germany. Part IV: Atmosphere concentrations of polychlorinated biphenyls and hexachlorobenzene. Chemosphere 32, 2029-2042.

Kawano, M.; Tanaka, Y.; Falandysz, J.; Tatsukawa, R. (1997) Extractable organohalogens and known organochlorine xenobiotics in Harbour porpoise *Phocoena phocoena* from the southern part of the Baltic Sea. Bromatologia I Chemia Toksykoloiczna 1, 87-94.

Kearney, J.P.; Cole, D.C.; Ferron, L.A.; Weber, J.P. (1999) Blood PCB, *p*,*p*'-DDE, and mirex levels in Great Lakes fish and waterfowl consumers in two Ontario communities. Environ. Res. 80, S139-S149.

Kemper, C.; Gibbs, P.; Obendorf, D.; Marvanek, S.; Lenghaus, C. (1994) A review of heavy metal and organochlorine levels in marine mammals in Australia. Sci. Total Environ. 154, 129-139.

Khim, J.S.; Kannan, K.; Villeneuve, D.L.; Koh, C.-H.; Giesy, J.P. (1999a) Characterisation and distribution of trace organic contaminants in sediment from Masan Bay, Korea. 1. Instrumental Analysis. Environ. Sci. Technol. 33, 4199-4205.

Khim, J.S.; Villeneuve, D.L.; Kannan, K.; Lee, K.T.; Snyder, S.A.; Koh, C.-H.; Giesy, J.P. (1999b) Alkylphenols, polycyclic aromatic hydrocarbons, and organochlorines in sediment from Lake Shihwa, Korea: instrumental and bioanalytical characterisation. Environ. Toxicol. Chem. 18, 2424-2432.

Khim, J.S.; Villeneuve, D.L.; Kannan, K.; Hu, W.Y.; Giesy, J.P.; Kang, S.-G.; Koh, C.-H. (2000) Instrumental and bioanalytical measures of persistent organochlorines in blue mussel (*Mytilus edulis*) from Korean coastal waters. Arch. Environ. Contam. Toxicol. 39, 360-368.

Killin, R.K.; Simonich, S.L.; Jaffe, D.A.; DeForest, C.L.; Wilson, G.R. (2004) Transpacific and regional atmospheric transport of anthropogenic semivolatile organic compounds to Cheeka Peak Observatory during the spring of 2002. J. Geophys. Res. 109, D23S15.

Kilzer, L.; Scheunert, I.; Geyer, H.; Klein, W.; Korte, F. (1979) Laboratory screening of the volatilization rates of organic chemicals from water and soil. Chemosphere 10. 751-761.

Kim, G.B.; Maruya, K.A.; Lee, R.F.; Lee, J.-H.; Koh, C.-H.; Tanabe, S. (1999) Distribution and sources of polycyclic aromatic hydrocarbons in sediments from Kyeonggi Bay, Korea. Mar. Pollut. Bull. 38, 7-15.

Kim, S.-K.; Oh, J.R.; Shim, W.J.; Lee, D.H.; Yim, U.H.; Hong, S.H.; Shin, Y.B.; Lee, D.S. (2002) Geographical distribution and accumulation features of organochlorine residues in bivalves from coastal areas of South Korea. Mar. Pollut. Bull. 45, 268-279.

King, L.; Sherbin, G. (1986) Point sources of toxic organics to the upper St. Clair River. Water Pollut. Res. J. Can. 21, 433-446.

Kleivane, L.; Skare, J.U.; Bjorge, A.; Ruiter, E.; Reijnder, P.J.H. (1995) Organochlorine pesticide residue and PCBs in harbour porpoise (*Phocoena phocoena*) incidentally caught in Scandinavian waters. Environ. Pollut. 89, 137-146.

Kleivane, L.O.; Espeland, K.A.; Fagerheim, K.; Hylland, K.; Polder, A.; Skaare, J.U. (1996) Organochlorine pesticides and PCBs in east ice harp seal (*Phoca groenlandica*) population. Mar. Environ. Res. 43, 117-130.

Kleivane, L.; Espeland, O.; Fagerheim, K.A.; Hylland, K.; Polder, A.; Skaare, J.U. (1997) Organochlorine pesticides and PCBs in the East Ice harp seal (*Phoca groenlandica*) population. Mar. Environ. Res. 43, 117-130.

Kleivane, L.; Severinsen, T.; Skaare, J.U. (2000) Biological transport and mammal-to-mammal transfer of organochlorines in Arctic fauna. Mar. Environ. Res. 49, 343-357.

Klopov, V.P.; Shepovalnikov, V.N. (2000) The levels of exposure to key POPs among adult and children populations in Yamal Peninsula, Arctic Russia (Abstract). In: Proceedings of the Workshop on persistent organic pollutants (POPs) in the Arctic: human health and environmental concers. AMAP report 2000:1.

Klungsøyr, J. (2000) Persistent organochlorines (OCs) in the pelagic foodweb in the Barents Sea. Institute of Marine Research, Norway. Report to the Transport and Effect Program, Norwegian Polar Institute.

Knap, A.H.; Binkley, K.S.; Artz, R.S. (1991) Chlorinated organic-compounds in the Troposphere over the Western North-Atlantic ocean measured by aircraft. Atmos. Environ. 25A, 1507-1516.

Kocan, A.; Drobna, B.; Petrik, J.; Chovancova, J.; Patterson, D.G.; Needham, L.L. (1995) Levels of PCBs and selected organochlorine pesticides in humans from selected areas of the Slovak Republic. Part III. Milk. Organohalogen Compds. 26, 187-192.

Kocan, A.; Petrik, J.; Chovancova, J.; Jursa, S.; Drobna, B. (1999) Environmental contamination following PCB manufacture in Eastern Slovakia. Organohalogen Compds. 43, 105-109.

Kohli, J.; Weisberger, I.; Klein, W.; Korte, F. (1976) Contributions to ecological chemistry. CVII. Fate of lindane-¹⁴C in lettuce, endives, and soil under outdoor conditions. J. Environ. Sci. Health B11, 23-32.

Koistinen, J.; Koivusaari, J.; Nuuja, I.; Paasivirta, J. (1995) PCDEs, PCBs, PCDDs and PCDFs in black guillemots and white-tailed sea eagles from the Baltic Sea. Chemosphere 30, 1671-1684.

Koistinen, J.; Koivusaari, J.; Nuuja, I.; Vuorinen, P.J.; Paasivirta, J.; Giesy, J.P. (1997) 2,3,7,8-tetrachlordibenzo-*p*-dioxin equivalents in extracts of Baltic white-tailed sea eagles. Environ. Toxicol. Chem. 16, 1533-1544.

Konishi, Y.; Kuwabara, K.; Hori, S. (2001) Continuous surveillance of organochlorine compounds in human breast milk from 1972 to 1998 in Osaka, Japan. Arch. Environ. Contam. Toxicol. 40, 571-578.

Kosatsky, T.; Przybysz, R.; Shatenstein, B.; Weber, J.-P.; Armstrong, B. (1999) Fish consumption and contaminant exposure among Montreal-area sportfishers: pilot study. Environ. Res. 80, S150-S158.

Koss, G.; Reuter, A.; Koransky, W. (1986) Excretion of metabolites of hexachlorobenzene in the rat and in man. In: Morris, C.R.; Cabral, J.R.P. (eds), Hexachlorobenzene: Proceedings of an International Symposium. IARC Sci. Publ. 77. Lyon, pp. 261-266.

Kostamo, A.; Vilijanen, M.; Pellinen, J.; Kukkonen, J. (2000) EOX and organochlorine compounds in fish and ringed seal samples from Lake Ladoga, Russia. Chemosphere 41, 1733-1740.

Kozie, K.D.; Anderson, R.K. (1991) Productivity, diet and environmental contaminants in bald eagles nesting near the Wisconsin shoreline of Lake Superior. Arch. Environ. Contam. Toxicol. 20, 41-48.

Krahn, M.M.; Becker, P.R.; Tilbury, K.L.; Stein, J.E. (1997) Organochlorine contaminants in four seal species: integrating biomonitoring and specimen banking. Chemosphere 34, 2109-2121.

Krahn, M.M.; Burrows, D.G.; Stein, J.E.; Becker, P.R.; Schantz, M.; Muir, D.; O'Hara, T.; Rowles, T. (1999) White whales (*Delphinapterus leucas*) from three Alaska stocks – concentrations and patterns of persistent organochlorine contaminants in blubber. J. Cetacean Res. Manage. 1, 239-249.

Krahn, M.M.; Burrows, D.G.; Stein, J.E.; Becker, P.R.; Schantz, M.; Muir, D.; O'Hara, T.; Rowles, T. (2000) Concentrations and patterns of persistent organochlorine contaminants in blubber of beluga whales (*Delphinapterus leucas*) from three Alaska stocks (abstract). In: Proceedings of the Workshop on persistent organic pollutants (POPs) in the Arctic: human health and environmental concers. AMAP report 2000:1.

Krahn, M.M.; Ylitalo, G.M.; Burrows, D.G.; Calambbokidis, J.; Moore, S.E.; Gosho, M.; Gearin, P.; Plesha, P.D.; Brownell, R.L.; Blokhin, S.A.; Tilbury, K.L.; Rowles, T.; Stein, J.E. (2001) Organochlorine contaminant concentrations and lipid profiles in eastern North Pacific grey whales (*Eschrichtius robustus*). J. Cetacean Res. Manage. 3, 19-29.

Krauthacker, B. (1993) Organochlorine pesticides and polychlorinated biphenyls (PCBs) in human serum collected from the general population from Zagreb (1985-1990). Bull. Environ. Contam. Toxicol. 50, 8-11.

Krauthacker, S.H.; Reiner, E.; Votava-Raić, A.; Tješić-Drinković, D.; Batinić, D. (1998) Organochlorine pesticides and PCBs in human milk collected from mothers nursing hospitalized children. Chemosphere 37, 27-32.

Krauthacker, S.H.; Romanic, S.H.; Reiner, E. (2001) Polychlorinated biphenyls and organochlorine pesticides in vegetation samples collected in Croatia. Bull. Environ. Contam. Toxicol. 66, 334-341.

Kucklick, J.R.; Bidleman, T.F.; McConnell, L.L.; Walla, M.D.; Ivanov, G.P. (1994) Organochlorines in the water and biota of Lake Baikal, Siberia. Environ. Sci. Technol. 28, 31-37.

Kucklick, J.R.; Baker, J.E. (1998) Organochlorines in Lake Superior's food web. Environ. Sci. Technol. 32, 1192-1198.

Kucklick, J.R.; Struntz, W.D.J.; Becker, P.R.; York, G.W.; O'Hara, T.M.; Bohonowych, J.E. (2002) Persistent organochlorine pollutants in ringed seals and polar bears collected from northern Alaska. Sci. Total Environ. 287, 45-59.

Kuehl, D.W.; Leonard, E.N.; Welch, K.J.; Veith, G.D. (1980) Identification of hazardous organic chemicals in fish from the Ashtabula River, Ohio, and Wabash River, Indiana. J. Assoc. Anal. Chem. 63, 1238-1244.

Kuehl, D.W.; Butterworth, B. (1994) A national study of chemical residues in fish. III. Study results. Chemosphere 29, 523-535.

Kuehl, D.W.; Haebler, R. (1995) Organochlorine, organobromine, metal, and selenium residues in bottlenosed dolphins (*Tursiops truncatus*) collected during an unusual mortality event in the Gulf of Mexico, 1990. Arch. Environ. Contam. Toxicol. 28, 494-499.

Kuiken, T.; Hofle, U.; Bennett, P.M.; Allchin, C.R.; Kirkwood, J.K.; Baker, J.R.; Appleby, E.C.; Lockyer, C.H.; Walton, M.L.; Sheldrick, M.C. (1993) Adrenocortical hyperplasia, disease and chlorinated hydrocarbons in the harbour porpoises (*Phocoena phocoena*). Mar. Pollut. Bull. 26, 440-446.

Kuiken, T.; Bennet, P.M.; Allchin, C.R.; Kirkwood, J.K.; Baker, J.R.; Lockyear, C.H.; Walton, M.J.; Sheldrick, M.C. (1994) PCBs, cause of death and body condition in harbour porpoises (*Phocoena phocoena*) from British waters. Aquat. Toxicol. 28, 13-28.

Kumar, Y. (2001) Pesticides in ambient air in Alberta. Report prepared for the Air Research Users Group, Alberta Environment, Edmonton, Alberta.

Kunisue, T.; Watanabe, M.; Someya, M.; Monirith, I.; Minh, T.B.; Subramanian, A.; Tana, T.S.; Viet, P.H.; Prudente, M.; Tanabe, S. (2002) PCDDs, PCDFs, PCBa and organochlorine insecticides in human breast milk collected from Asian developing countries: risk assessment for infancts. Organohalogen Compds. 58, 285-287.

Kunisue, T.; Someya, M.; Kayama, F.; Jin, Y.; Tanabe, S. (2004) Persistent organochlorines in human breast milk collected from primiparae in Dalian and Shenyang, China. Environ. Pollut. 48, 1076-1083.

Kurt, P.B.; Ozkoc, H.B. (2004) A survey to determine levels of chlorinated pesticides and PCBs in mussels and seawater from the Mid-Black Sea coast of Turkey. Mar. Pollut. Bull. 48, 1076-1083.

Kutz, F.W.; Wood, P.H.; Bottimore, D.P. (1991) Organochlorine pesticides and polychlorinated biphenyls in human adipose tissue. Rev. Environ. Contam. Toxicol. 120, 1-82.

Kuusisto, M.: Koponen, J.; Sarkkula, J. (1998) Modelled phytoplankton dynamics in the Gulf of Finland. Environ. Modell. & Software 13, 461–470.

Kwok, E.S.C.; Atkinson, R. (1995) Estimation of hydroxyl radical reaction rate constants for gas-phase organic compounds using a structure-reactivity relationship: an update. Atmos. Environ. 29, 1685-1695.

Kylin, H.; Hellström, A.; Nordstand, E.; Zaid, A. (2003) Organochlorine pollutants in Scots pine needles – biological and site related variation within a forest stand. Chemosphere 51, 669-675.

Lackmann, G.-M.; Göen, T.; Töllner, U.; Schaller, K.-H.; Angerer, J. (1996) PCBs and HCB in serum of full-term German neonates. Lancet 348, 1035.

Lackmann, G.M.; Angerer, J.; Töllner, U. (2000) Parental smoking and neonatal serum levels of polychlorinated biphenyls and hexachlorobenzene. Ped. Res. 47, 598-601.

Lackmann, G.M.; Angerer, J.; Salzberger, U.; Schaller, K.H.; Tollner, U.; Lenard, H.G. (2001) Comparative study on the prenatal burden with organochlorine compounds in a rural vs. metropolitan area in Germany. Monatsschrifft Kinderheilkunde 149, 283-287.

Lackmann, G.M. (2002) Polychlorinated biphenyls and hexachlorobenzene in full-term neonates: reference values updated. Biol. Neo. 81, 82-85.

Lackmann, G.-M.; Schaller, K.-H.; Angerer, J. (2004) Organochlorine compounds in breast-fed infants: preliminary results at six weeks of age. Sci. Total Environ. 329, 289-293.

Lake, C.A.; Lake, J.L.; Haebler, R.; McKinney, R.; Bootham, W.S.; Sadove, S.S. (1995) Contaminant levels in harbour seals from the northeastern United States. Arch. Environ. Contam. Toxicol. 29, 128-134.

Lane, D.A.; Johnson, N.D.; Hanley, M.; Schroeder, W.H.; Ord, D.T. (1992a) Gas- and particle-phase concentrations of alpha-hexachlorocyclohexane, gamma-hexachlorocyclohexane, and hexachlorobenzene in Ontario air. Environ. Sci. Technol. 26, 126-133.

Lane, D.A.; Schroeder, W.H.; Johnson, N.D. (1992b) On the spatial and temporal variations in the atmospheric concentrations of hexachlorobenzene and hexachlorocyclohexane isomers at several locations in the province of Ontario, Canada. Atmos. Environ. Part A 26, 31-42.

Langlois, C.; Langis, R. (1995) Presence of airborne contaminants in the wildlife of Northern Quebec. Sci. Total Environ. 160/161, 391-402.

Larsen, B.R.; Turrio-Baldassarri, L.; Nilsson, T.; Lacovella, N.; di Domenico, A.; Montagna, M.; Facchetti, S. (1994) Toxic PCB congeners and organochlorine pesticides in Italian human milk. Ecotoxicol. Environ. Saf. 28, 1-13.

Laseter, J.L.; Bartell, C.K.; Laska, A.L; Holmquist, D.G.; Condie, D.B..; Brown, J.W.; Evans, R.L. (1976) An ecological study of hexachlorobenzene (HCB). Gov. Rep. Announce. Index 76, 66.

Law, R.J.; Allchin, C.R.; Harwood, J. (1989) Concentrations of organochlorine compounds in the blubber of seals from eastern and northeastern England. Mar. Pollut. Bull. 20, 110-115.

Law, R.J. (1994) Collaborative UK Marine Mammal project: summary of data produced 1988-1992. Fisheries Research Technical Report 97, MAFF Directorate of Fisheries Research. Lowestoft.

Law, R.J.; Stringer, R.L.; Allchin, C.R.; Jones, B.R. (1996) Metals and organochlorines in sperm whale (*Physter macrocephalus*) stranded around the North Sea during the 1994/95 winter. Mar. Pollut. Bull. 32, 72-77.

Law, R.J.; Bennett, M.E.; Blake, S.J.; Allchin, C.R.; Jones, B.R.; Spurrier, C.J.H. (2001) Metals and organochlorines in pelagic cetaceans stranded on the coasts of England and Wales. Mar. Pollut. Bull. 42, 522-526.

Lebedev, A.T.; Poliakova, O.V.; Karakhanova, N.K.; Petrosyan, V.S.; Renzoni, A. (1998) The contamination of birds with organic pollutants in the Lake Baikal region. Sci. Total Environ. 212, 153-162.

Lee, K.M.; Kruse, H.; Wassermann, O. (1996a) Seasonal fluctuation of organochlorines in *Mytilus edulis* L. from the southwest Baltic Sea. Chemosphere 32, 1883-1895.

Lee, J.S.; Tanabe, S.; Umino, H.; Tatsukawa, R.; Loughlin, T.R.; Calkins, D.C. (1996b) Persistent organochlorines in Steller sea lion (*Eumetopias jubatus*) from the Bulk of Alaska and the Bering Sea, 1976-1981. Mar. Pollut. Bull. 32, 535-544.

Lee, D.B.; Prudente, M.S.; Tanabe, S.; Tatsukawa, R. (1997a) Organochlorine residues in soils and sediments from Manila and nearby provinces, Philippines. Toxicol. Environ. Chem. 60, 171-187.

Lee, J.S.; Tanabe, S.; Takemoto, N.; Kubodera, T. (1997b) Organochlorine residues in deep-sea organisms from Suruga Bay, Japan. Mar. Pollut. Bull. 34, 250-258.

Lee, C.-L.; Fang, M.-D. (1997) Sources and distribution of chlorobenzenes and hexachlorobutadiene in surficial sediments along the coast of southwestern Taiwan. Chemosphere 35, 2039-2050.

Lee, C.-L.; Song, H.-J.; Fang, M.-D. (2000) Concentrations of chlorobenzenes, hexachlorobutadiene and heavy metals in surficial sediments Kaohsiung coast, Taiwan. Chemosphere 41, 889-899.

Lee, R.G.M., Burnett, V.; Harner, T.; Jones, K.C. (2000) Short-term temperature-dependent air-surface exchange and atmospheric concentrations of polychlorinated naphthalenes and organochlorine pesticides. Environ. Sci. Technol. 34, 393-398.

Lefkovitz, L.; Abramson, S.; Hillman, R.; Moore, M.; Field, J. (2002) 2001 annual fish and shellfish report. Boston: Massachusetts Water Resource Authority. Report ENQUAD 2002-12. pp.175.

Lemieux, P.M.; Lee, C.W.; Kilgroe, J.D.; Ryan, J.V. (1999) Emissions of polychlorinated biphenyls as products of incomplete combustion from incinerators. PB-99-163065: 1-16.

Leoni, V.; Fabiani, L.; Marinelli, G.; Morini, A.; Aleandri, V.; Pozzi, V.; Cappa, F.; Barbati, D.; Puccetti, G.; Tarsitani, G.F.; de Carolis, A.; Vescia, N. (1986) Spontaneous abortion in relation to the presence of hexachlorobenzene in the Italian environment. In: Morris, C.R.; Cabral, J.R.P. (eds), Hexachlorobenzene: Proceedings of an International Symposium. IARC Sci. Publ. 77. Lyon, pp. 143-146.

Levy, H. (1990) Regional and global transport and distribution of trace species released at the earth's surface. In: Long Range Transport of Pesticides, Kurtz, D.A. (ed), Lewis Publishers, Michigan 83-87.

Li, Y.F.; Bidleman, T.F.; Barrie, L.A.; McConnell, L.L. (1998) Global hexachlorocyclohexane use trends and their impact on the arctic atmospheric environment. Geophys. Res. Lett. 25, 39-41.

Li, C. (2002) The Review of the Status of PTS in China, presented at the 2nd Technical Workshop of UNEP/GEF Regionally Based Assessment of PTS, Central and North East Asia Region (Region VII), 14-16 May 2002, Hong Kong SAR, PR China.

Lichota, G.B.; McAdie, M.; Ross, P.S. (2004) Endangered Vancouver Island marmots (*Marmota vancouverensis*): sentinels of atmospherically delivered contaminants to British Columbia, Canada. Environ. Toxicol. Chem. 23, 402-407.

Liem, A.K.D.; Albers, J.M.C.; Baumann, R.A.; van Beuzekom, A.C.; den Hartog, R.S.; Hoogerbrugge, R.; de Jong, A.P.J.M.; Marsman, J.A. (1995) PCBs, PCDDs, PCDFs and organochlorine pesticides in human milk in the Netherlands. Levels and trends. Organohalogen Compds. 26, 69-74.

Lieth, H.F.H. (1975) Primary production of the major vegetation units of the world. In: Lieth, H.; R.H. Whittaker, R.H. (eds.), Primary Productivity of the Biosphere. Ecological Studies 14. Springer-Verlag, New York and Berlin. pp. 203-215.

Lilienthal, H.; Benthe, C.; Heinzow, B.; Winneke, G. (1996) Impairment of schedule-controlled behaviour by preand postnatal exposure to hexachlorobenzene in rats. Arch. Toxicol. 70, 174-181.

Liljegren, G.; Hardell, L.; Lindstrom, G.; Dahl, P.; Magnuson, A. (1998) Case-control study on breast cancer and adipose tissue concentrations of congener specific polychlorinated biphenyls, DDE and hexachlorobenzene. Eur. J. Can. Prev. 7, 135-140.

Linko, P.; Yeowell, H.N.; Gasiewicz, T.A.; Goldstein, J.A. (1986) Induction of cytochrome P-450 isozymes by hexachlorobenzene in rats and aromatic hydrocarbon (Ah)-responsive mice. J. Biochem. Toxicol. 1, 95-107.

Lognathan, B.G.; Tanabe, S.; Tanaka, H.; Watanabe, S.; Miyazaki, N.; Amano, M.; Tatsukawa, R. (1990) Comparison of organochlorine residue levels in the striped dolphin from western North Pacific, 1978-79 and 1986. Mar. Pollut. Bull. 21, 435-439.

Long, D.T.; Giesy, J.P.; Simpson, S.J.; Fett, J.D. (2000) Inland lakes sediment trends: sediment analysis results for five Michigan lakes. Final Report, 1999-2000. Michigan Sate University. 17 pp.

Loose, L.D.; Silkworth, J.B.; Charbonneau, T.; Blumenstock, F. (1981) Environmental chemical-induced macrophage dysfunction. Environ. Health Persp. 39, 79-91.

Looser, R.; Froescheis, O.; Cailliet, G.M.; Jarman, W.M.; Ballschmiter, K. (2000) The deep-sea as a final global sink of semivolatile persistent organic pollutants? Part II: Organochlorine pesticides in surface and deep-sea dwelling fish of the North and South Atlantic and the Monterey Bay Canyon (California). Chemosphere 40, 661-670.

Lopez-Carrillo, L.; Lopez-Cervantes, M.; Torres-Sanchez, L.; Blair, A.; Cebrian, M.E.; Garcia, R.M. (2002) Serum levels of beta-hexachlorocyclohexane, hexachloro benzene and polychlorinated biphenyls and breast cancer in Mexican women. Europ. J. Cancer Prev. 11, 129-135.

Lordo, R.A.; Dinh, K.T.; Schwemberger, J.G. (1996) Semivolatile organic compounds in adipose tissue: estimated averages for the US population and selected subpopulations. Am. J. Public Health 86, 1253-1259.

Luckas, B.; Vetter, W.; Fischer, P.; Heidemann, G.; Plötz, J. (1990) Characteristic chlorinated hydrocarbon patterns in the blubber of seals from different marine regions. Chemosphere 21, 13-19

Ludwicki, J.K.; Goralczyk, K. (1994) Organochlorine pesticide residues and PCBs in human adipose tissue in Poland. Bull. Environ. Contam. Toxicol. 52, 400-403.

Luke, B.G.; Johnstone, G.W.; Woehler, E.J. (1989) Organochlorine pesticides, PCBs and mercury in Antarctic and sub-Antarctic seabirds. Chemosphere 19, 2007-2021.

Lunden, A.; Noren, K. (1998) Polychlorinated naphthalenes and other organochlorine contaminants in Swedish human milk, 1972-1992. Arch. Environ. Contam. Toxicol. 34, 414-423.

Lusky, K.; Bohm, D.; Stoyke, M.; Hecht, H.; Luthardt, M.; Lippert, A. (1992) Untersuchungen auf umweltkontaminanten in Schwarz-, rot-, reh-, muffle- und damwild aus dem Biosphärenreservat Schorfheide-Chorin. Arch. Lebenmittelhygiene. 43, 131-136.

Lutter, C.; Ivengar, V.; Barnes, R.; Chuvakova, T.; Kazbekova, G.; Sharmanov, T. (1998) Breast milk contamination in Kazakhstan: implications for infant feeding. Chemosphere 37, 1761-1772.

Ma, J.; Venkatesh, S.; Jantunen, L.M. (2003) Evidence of the impact of ENSO events on temporal trends of hexachlorobenzene air concentrations over the Great Lakes. Sci. Total Environ. 313, 177-184.

MacKay, D., Shiu, W.-Y. Ma, K.-C. (1992) Illustrated Handbook of Physical-Chemical Properties and Envirnomental Fate for Organic Chemicals. Lewis: Boca Raton, FL.

Mackay, D.; Wania, F. (1995) Transport of contaminants to the Arctic: partitioning, processes and models. Sci. Total Environ. 160/161, 25-38.

Mackay, D.; Fraser, A. (2000) Bioaccumulation of persistent organic chemicals: mechanisms and models. Environ. Pollut. 110, 375-391.

Mackay, D. (2001) Multimedia Environmental Models: The Fugacity Approach. 2nd Edition. Lewis Publishers, Boca Raton.

MacLeod, M.; Mackay, D. (1999) An assessment of the environmental fate and exposure of benzene and the chlorobenzenes in Canada. Chemosphere 38, 1777-1796.

Maitre, M.I.; de la Sierra, P.; Lenardon, A.; Enrique, S.; Marino, F. (1994) Pesticide residue levels in Argentinian pasteurized milk. Sci. Total Environ. 155, 105-108.

Malanichev, A.; Shatalov, V.; Vulykh, N.; Strukov, B. (2002) Modelling of POP Hemispheric Transport. MSC-E Technical Report 8/2002.

Malmquist, C.; Bindler, R.; Renberg, I.; van Bavel, B.; Karlsson, E.; Anderson, N.J.; Tysklind, M. (2003) Time trends of selected organic pollutants in lake sediments from Greenland. Environ. Sci. Technol. 37, 4319-4324.

Mann, J.B.; Enos, H.F.; Gonzalez, J.; Thompson, J.F. (1974) Development of sampling and analytical procedure for determining hexachlorobenzene and hexachloro-1,3-butadiene in air. Environ. Sci. Technol. 8, 584-585.

Mansour, M.; Schenert, I.; Viswanathan, R.; Korte, F. (1986) Assessment of the persistence of hexachlorobenzene in the ecosphere. In: Morris, C.R.; Cabral, J.R.P. (eds), Hexachlorobenzene: Proceedings of an International Symposium. IARC Sci. Publ. 77. Lyon, pp. 53-59.

Manz, M.; Wenzel, K.-D.; Dietze, U.; Schüürmann, G. (2001) Persistent organic pollutants in agricultural soils of central Germany. Sci. Total Environ. 277, 187-198.

Marcomini, A.; Bonamin, V.; Degetto, S.; Giacometti, A. (1999) Occurrence of organochlorine pollutants in three dated sediment cores from the lagoon of Venice. Organohalogen Compds. 43, 373-382.

Mariottini, M.; Guerranti, C.; Aurigi, S.; Corsi, I.; Focardi, S (2002) Pesticides and polychlorinated biphenyl residues in human adipose tissue. Bull. Environ. Contam. Toxicol. 68, 72-78.

Marlow, D.A. (1986) Hexachlorobenzene exposure in the production of chlorophenols. In: Morris, C.R.; Cabral, J.R.P. (eds), Hexachlorobenzene: Proceedings of an International Symposium. IARC Sci. Publ. 77. Lyon, pp. 161-169.

Marth, P.; Martens, D.; Schtamm, K.-W.; Schmitzer, J.; Oxynos, K.; Kettrup, A. (2000) Environmental specimen banking. Herring gull eggs and breams as bioindicators for monitoring long-term and spatial trends of chlorinated hydrocarbons. Pure Appl. Chem. 72, 1027-1034.

Marth, P.; Martens, D.; Schtamm, K.-W.; Schmitzer, J.; Oxynos, K.; Kettrup, A. (2001) The German Environmental Specimen Bank: application in trend monitoring of chlorinated hydrocarbons. In: Pesticides and Wildlife (Ed. Johnston, J.J.). Washington: American Chemical Society, ACS Symposium Series 771, 68-81.

Marvin, C.H.; Painter, S.; Charlton, M.N.; Fox, M.E.; Thiessen, P.A.L. (2004a) Trends in spatial and temporal levels of persistent organic pollutants in Lake Erie sediments. Chemosphere 54, 33-40.

Marvin, C.H.; Painter, S.; Williams, D.; Richardson, V.; Rossmann, R.; Van Hoof, P. (2004b) Spatial and temporal trends in surface water and sediment contamination in the Laurentian Great Lakes. Environ. Pollut. 129, 131-144.

Masunaga, S.; Yonezawa, Y.; Urushigawa, Y. (1991) The distribution of chlorobenzenes in the bottom sediments of Ise Bay. Water Res. 25, 275-288.

Masunaga, S.; Susarla, S.; Yonezawa, Y. (1996) Dechlorination of chlorobenzenes in anaerobic estuarine sediment. Water Sci. Technol. 33, 173-180.

Mateo, R.; Saavedra, D.; Guitart, R, (1999) Reintroduction of the otter (*Lutra lutra*) into Catalan rivers, Spain: assessing organochlorine residue exposure through diet. Bull. Environ. Contam. Toxicol. 63, 248-255.

Mathews, H.B. (1986) Factors determining hxachlorobenzene distribution and persistence in higher animals. In: Morris, C.R.; Cabral, J.R.P. (eds), Hexachlorobenzene: Proceedings of an International Symposium. IARC Sci. Publ. 77. Lyon, pp. 253-260.

Mazzei, E.S.; Mazzei, C.M. (1972) Porfiria por hexachlorobenceno. Prensa Med. Argent. 59, 1205-1211.

Mazetti, M.B.; Taira, M.C.; Lelli, S.M.; Dascal, E.; Basabe, J.C.; de Viale, L.C.S.M. (2004) Hexachlorobenzene impairs glucose metabolism in a rat model of porphyria cutanea tarda: a mechanistic approach. Arch. Toxicol. 78, 25-33.

McConnell, L.L.; Kucklick, J.R.; Bidleman, T.F.; Ivanov, G.P.; Chernyak, S.M. (1996) Air-water gas exchange of organochlorine compounds in Lake Baikal, Russia. Environ. Sci. Technol. 30, 2975-2983.

McCrea, R.C.; Kwiatkowski, R.E.; Campbell, D.E.; McCarthy, P.P.; Norris, T.A. (1984) An investigation of contaminants and benthic communities in the major rivers of the Hudson Bay lowland, Ontario. Technical Bulletin 131, Environment Canada, Inland Waters Directorate.

McKenzie, C.; Rogan, E.; Reid, R.J.; Wells, D.E. (1997) Concentrations and patterns of organic contaminants in Atlantic white-sided solphins (*Lagenorhynchus acutus*) from Irish and Scottish coastal waters. Environ. Poll. 98, 15-27.

McLachlan, M.S.; Welsch-Pausch, K.; Tolls, J. (1995) Field validation of a model of gaseous SOC in *Lolium multiflorum* (Rye grass). Environ. Sci. Technol. 29, 1998-2004.

McLachlan, M.S.; Horstmann, M. (1998) Forests as filters of airborne organic pollutants: a model. Environ. Sci. Technol. 32, 413-420.

Mearns, A.; Watson, M.; Hall, K. (2002) The Impact of Cruise Ship Wastewater Discharge on Alaska Waters. Section 10. Monitoring Contaminants in the Alaska Marine Environment.

Meijer, S.N.; Halsall, C.J.; Harner, T.; Peters, J.; Ockenden, W.A.; Johnston, A.E.; Jones, K.C. (2001) Organochlorine pesticide residues in archived UK soil. Environ. Sci. Technol. 35, 1989-1995.

Meijer, S.N.; Ockenden, W.A.; Steinnes, E.; Corrigan, B.P.; Jones, K.C. (2003a) Spatial and temporal trends in Norwegian and UK background air: implications for global cycling. Environ. Sci. Technol. 37, 454-461.

Meijer, S.N.; Shoeib, M.; Jantunen, L.M.M.; Jones, K.C.; Harner, T. (2003b) Organochlorine pesticide in agricultural soils. 1. Field measurements using a novel *in situ* sampling device. Environ. Sci. Technol. 37, 1292-1299.

Meijer, S.N.; Shoeib, M.; Jones, K.C.; Harner, T. (2003c) Organochlorine pesticide in agricultural soils. 2. Laboratory measurements of the soil-air partition coefficient. Environ. Sci. Technol. 37, 1300-1305.

Meijer, S.N.; Ockenden, W.A.; Sweetman, A.; Breivik, K.; Grimalt, J.O.; Jones, K.C. (2003d) Global distribution and budget of PCBs and HCB in background surface soils: implications for sources and environmental processes. Environ. Sci. Technol. 37, 667-672.

Mendonca, G.A.; Eluf-Neto, J.; Andrada-Serpa, M.J.; Carmo, P.A.; Barreto, H.H.; Inomata, O.N.; Kussumi, T.A. (1999) Organochlorines and breast cancer: a case-control study in Brazil. Internat. J. Canc. 83, 596-600.

Menone, M.L.; de Moreno, J.E.A.; Moreno, V.J.; Lanfranchi, A.L.; Metcalfe, T.L.; Metcalfe, C.D. (2001) Organochlorine pesticides and PCBs in a Southern Atlantic coastal lagoon watershed, Argentina. Arch. Environ. Contam. Toxicol. 40, 355-362.

Mes, J.; Doyle, J.A.; Adams, B.R.; Davies, D.J.; Turton, D. (1984) Polychlorinated biphenyls and organochlorine pesticides in milk and blood of Canadian women during lactation. Arch. Environ. Contam. Toxicol. 13, 217-223.

Mes, J. (1992) Organochlorine residues in human blood and biopsy fat and their relationship. Bull. Environ. Contam. Toxicol. 48, 815-820.

Metcalfe, C.; Metcalfe, T.; Ray, S.; Paterson, G.; Koenig, B. (1999) Polychlorinated biphenyls in brain, liver and muscle of beluga (*Delphinapterus leucas*) from the Arctic and St. Lawrence estuary. Mar. Environ. Res. 47, 1-15.

Michielsen, C.C.; van Loveren, H.; Vos, J.G. (1999a) The role of the immune system in hexachlorbenzene-induced toxicity. Environ. Health Persp. 107, 783-792.

Michielsen, C.C.; Bloksma, N.; Klatter, A.; Rozing, J.; Vos, J.G.; van Dijk, J.E. (1999b) The role of thymusdependent T cells in hexachlorobenzene-induced inflammatory skin and lung lesions. Toxicol. Appl. Pharmacol. 161, 180-191. Michielsen, C.; Boeren, S.; Rietjens, I.; van Mill, F.; Vos, J.G.; Bloksma, N. (2000) The mercapturic acid biotransformation pathway of hexachlorobenzene is not involved in the induction of splenomegaly, or skin and lung lesions in the brown rat. Arch. Toxicol. 74, 609-617.

Mill, T; Haag, W. (1986) The environmental fate of hexachlorobenzene. In: Morris, C.R.; Cabral, J.R.P. (eds), Hexachlorobenzene: Proceedings of an International Symposium. IARC Sci. Publ. 77. Lyon, pp. 61-66.

Miller, G.J.; Anderson, S.A.; Connell, D.W. (1999) Report on organochlorine pesticide (OCP) levels in Australia. Envirotest, prepared for Environment Australia, Canberra.

Millet, M.; Wortham, H.; Sanusi, A.; Mirabel, P. (1997) Atmospheric contamination by pesticides: determination of the liquid, gaseous and particulate phases. Environ. Sci. Poll. Res. 4, 172-180.

Minh, T.B.; Watanabe, M.; Nakata, H.; Tanabe, S.; Yamada, T.; Jefferson, T.A. (1999) Contamination by persistent organochlorines in small cetaceans from Hong Kong coastal waters. Mar. Pollut. Bull. 39, 383-392.

Minh, T.B.; Watanabe, M.; Tanabe, S.; Yamada, T.; Hata, J.-I.; Watanabe, S. (2000) Occurrence of tris(4-chlorophenyl)methanol and some other persistent organochlorines in Japanese human adipose tissue. Environ. Health Persp. 108, 599-603.

Minh, T.B.; Kinisue, T.; Yen, N.T.H.; Watanabe, M.; Tanabe, S.; Hue, N.D.; Qui, V. (2002) Persistent organochlorine residues and their bioaccumulation profiles in resident and migratory birds from North Vietnam. Environ. Toxicol. Chem. 21, 2108-2118.

Minh, N.H.; Someya, M.; Minh, T.B.; Kinisue, T.; Iwata, H.; Watanabe, M.; Tanabe, S.; Viet, P.H.; Tuyen, B.C. (2004) Persistent organochlorine residues in human breast milk from Hanoi and Hochiminh City, Vietnam: contamination, accumulation kinetics and risk assessment for infants. Environ. Pollut. 129, 431-441.

Ministry for the Environment, NZ (1988) Reporting on persistent organochlorines in New Zealand, Ministry for the Environment New Zealand Report, 1988.

Ministry of Chemicals and Fertilisers (MC&F) (2000), Information compiled by Plant Protection, Adviser, Department of Agriculture & Corporation, Ministry of Agriculture and Corporation, New Delhi.

Ministry of Health. Institute Public Health of Chile. Subdepartamento Bromatologia. Inform processed on analysis of organochlorine pesticides in foods, years 1983-1993.

Ministry of the Environment, Japan (2002) The environmental monitoring report on the persistent organic pollutants (POPs) in Japan. Environmental Health Department, Ministry of the Environment, Government of Japan.

Mitchell, S.H.; Kennedy, S. (1992) Tissue concentrations of organochlorine compounds in common seals from the coast of Northern Ireland. Sci. Total Environ. 15, 163-177.

Moilanen, R.; Pyysalo, H.; Kumpulainen, J. (1986) Average total dietary intake of organochlorine compounds from the Finnish diet. Z. Lebensm. Unters. Forsch. 182, 484-488.

Monirith, I.; Nakata, H.; Tanabe, S.; Tana, T.S. (1999) Persistent organochlorine residues in marine and freshwater fish in Cambodia. Marine Pollut. Bull. 38, 604-612.

Monirith, I.; Ueno, D.; Takahashi, S.; Nakata, H.; Sudaryanto, A.; Subramanian, A.; Karuppiah, S.; Ismail, A.; Muchtar, M.; Zheng, J.; Richardson, B.J.; Prudente, M.; Hue, N.D.; Tana, T.S.; Tkalin, A.V.; Tanabe, S. (2003) Asia-Pacific mussel watch: monitoring contamination of persistent organochlorine compounds in coastal waters of Asian countries. Mar. Pollut. Bull. 46, 281-300.

Monosmith, C.L.; Hermanson, M.H. (1996) Spatial and temporal trends of atmospheric organochlorine vapours in the central and upper Great Lakes. Environ. Sci. Technol. 30, 3464-3472.

Mori, Y.; Kikuta, M.; Okinaga, E.; Okura, Y. (1983) Levels of PCBs and organochlorine pesticides in human adipose tissue collected in Ehime Prefecture. Bull. Environ. Contam. Toxicol. 30, 74-79.

Morosini, M.; Schreitmüller, J.; Reuter, U.; Ballschmitter, K. (1993) Correlation between C-6/C-14 chlorinated hydrocarbon levels in the vegetation and in the boundary layer of the troposphere. Environ. Sci. Technol. 27, 1517-1523.

Morrison, R.J., Harrison, N.; Gangaiya, P. (1996) Organochlorine contaminants in the estuarine and coastal marine environment of the Fiji Islands. Environ. Pollut. 93, 159-167.

Mortimer, M.R.; Connell, D.W. (1995) A model of the environmental fate of chlorohydrocarbon contaminants associated with Sydney sewage discharges. Chemosphere 30, 2021-2038.

Moser, G.A.; McLachlan, M.S. (2001) The influence of dietary concentration on the absorption and excretion of persistent lipophilic organic pollutants in the human intestinal tract. Chemosphere 45, 201-211.

Mosknes, M.T.; Norheim, G. (1986) Levels of polychlorinated hydrocarbons and composition of PCB in herring gull *Larus argentatus* eggs collected in Norway in 1969 compared to 1979-81. Environ. Pollut. (Ser. B) 11: 109-116.

Muckle, G.; Ayotte, P.; Dewailly, E.; Jacobson, S.W.; Jacobson, J.L. (2001) Prenatal exposure of the Northern Quebec Inuit infants to environmental contaminants. Environ. Health Persp. 109, 1291-1299.

Muir, D.C.G.; Norstrom, R.J.; Simon, M. (1988) Organochlorine contaminants in arctic marine food chains: accumulation of specific polychlorinated biphenyls and chlordane-related compounds. Environ. Sci. Technol. 22, 1071-1079.

Muir, D.C.G.; Grift, B. (1988) Analysis of dietary samples from Broughton Island (NWT) for PCBs and related organochlorine contaminants. Department of Fisheries and Oceans, Central and Arctic Region, Winnipeg, 22pp.

Muir, D.C.G.; Ford, C.A.; Stewart, R.E.A.; Smith, T.G.; Addison, R.F.; Zinck, M.E.; Béland, P. (1990a) Organochlorine contaminants in belugas, *Delphinapterus leucas*, from Canadian waters. Can. Bull. Fish. Aquatic Sci. 224, 165-190.

Muir, D.C.G.; Ford, C.A.; Grift, N.P.; Metner, D.A.; Lockhart, W.L. (1990b) Geographic variation of chlorinated hydrocarbons in burbot (*Lota lota*) from remote lakes and rivers in Canada. Arch. Environ. Contam. Toxicol. 19, 530-542.

Muir, D.C.G.; Ford, C.A.; Grift, N.P.; Stewart, R.E.A.; Bidleman, T.F. (1992a) Organochlorine contaminants in narwhal (*Monodon monoceros*) from the Canadian Arctic. Environ. Pollut. 75, 307-316.

Muir, D.C.G.; Wagemann, R.; Hargrave, B.T.; Thomas, D.J.; Peakall, D.B.; Norstrom, R.J. (1992b) Arctic marine ecosystem contamination. Sci. Total Environ. 122, 75-134.

Muir, D.C.G.; Lockhart, W.L. (1994) Contaminant trends in freshwater and marine fish. In: Murray, J.L.; Shearer, R.G. (eds), Synopsis of Research Conducted under the 1993/94 Northern Contaminants Program, Environmental Studies No. 72. Ottawa: Indian and Northern Affairs Canada, pp. 264-271.

Muir, D.C.G.; Grift, N.P.; Lockhart, W.L.; Wilkinson, P.; Billeck, B.N.; Brunskill, G.J. (1995a) Spatial trends and historical profiles of organochlorine pesticides in Arctic lake sediments. Sci. Total. Environ. 160/161, 447-457.

Muir, D.C.G.; Tretiak, D.; Koczanski, K.; Stewart, R.; Innes, S.; Stern, G. (1995b) Spatial and temporal trends of organochlorines in arctic marine mammals. Department of Indian Affairs and Northern Development. Environ. Stud. 73.

Muir, D.C.G.; Ford, C.A.; Roseberg, B.; Norstrom, R.J.; Simon, M.; Béland, P. (1996a) Persistent organochlorines in beluga whales (*Delphinapterus leucas*) from the St. Lawrence River estuary –I. Concentrations and patterns of specific PCBs, chlorinated pesticides and polychlorinated dibenzo-*p*-dioxins and dibenzofurans. Environ. Pollut. 93, 219-234.

Muir, D.C.G.; Koczanski, K.; Rosenberg, B.; Béland, P. (1996b) Persistent organochlorines in beluga whales (*Delphinapterus leucas*) from the St. Lawrence River estuary – II. Temporal trends, 1982-1994. Environ. Pollut. 93, 235-245.

Muir, D.; Braune, B.; DeMarch, B.; Norstrom, R.; Wagemann, R.; Gamberg, M.; Poole, K.; Addison, R.; Bright, D.; Dodd, M.; Duschenko, W.; Eamer, J.; Evans, M.; Elkin, B.; Grundy, S.; Hargrave, B.; Herbert, C.; Johnstone, R.; Kidd, K.; Lockhart, L.; Payne, J.; Peddle, J.; Reimer, K. (1997) Ecosystem uptake and effects. In: Jensen, J.; Adare, K.; Shearer, R. (eds), Canadian Arctic Contaminants Assessment Report. Chapter 3. Ottawa, Indian and Northern Affairs, Canada. 191-294.

Muir, D.; Braune, B.; DeMarch, B.; Norstrom, R.; Wagemann, R.; Lockhart, L.; Hargrave, B.; Bright, D.; Addison, R.; Payne, J.; Reimer, K. (1999) Spatial and temporal trends and effects of contaminants in the Canadian Arctic marine ecosystem: a review. Sci. Total Environ. 230, 83-144.

Muir, D.C.G.; Born, E.W.; Koczansky, K.; Stern, G.A. (2000) Temporal and spatial trends of persistent organochlorines in Greenland walrus (*Odobenus rosmarus rosmarus*). Sci. Total Environ. 245, 73-86.

Müller, J.F.; Haynes, D.; McLachlan, M.S.; Böhme, F.; Will, S.; Shaw, G.R.; Mortimer, M.; Sadler, R.; Connell, D.W. (1999) PCDDs, PCDFs, PCBs and HCB in marine and estuarine sediments from Queensland, Australia. Chemosphere 39, 1707-1721.

Müller, J.F.; Hawker, D.W.; McLachlan, M.S.; Connell, D.W. (2001) PAHs, PCDD/Fs, PCBs and HCB in leaves from Brisbane, Australia. Chemosphere 43, 507-515.

Mumma, C.F.; Lawless, E.W. (1975) Survey of Industrial Processing Data. Task I – Hexachlorobenzene and Hexachlorobutadiene Pollution for Chlorocarbon Processes (EPA 56013-75-004), Washington D.C., US EPA.

Münch, J.; Axenfeld, F. (1999) Emission inventory of the German Baltic Sea catchment area. European Commission (DG XII). Environment and Climate project ENV4-CT96-0214. Research project no. 297 25 527.

Murayama, H.; Takase, Y.; Mitobe, H.; Mukai, H.; Ohzeki, T.; Shimizu, K.; Kitayama, Y. (2003) Seasonal changes of persistent organic pollutant concentrations in air at Niigata area, Japan. Chemosphere 52, 683-694.

Murray, H.E.; Ray, L.E.; Giam, C.S. (1981) Analysis of marine sediment, water and biota for selected organic pollutants. Chemosphere 10, 1327-1334.

Mussalo-Rauhaama, H.; Pyysalo, H.; Antervo, K. (1988) Relation between the content of organochlorine compounds in Finnish human milk and characteristics of the mothers. J. Toxicol. Environ. Health 25, 1-19.

Nakano, T.; Tsuji, M.; Okuno, T. (1990) Distribution of PCDDs, PCDFs and PCBs in the atmosphere. Atmos. Environ. 24A, 1361-1368.

Nakashima, Y.; Ohsawa, S.; Umegaki, K.; Ikegami, S. (1997) Hexachlorobenzene accumulated by dams during pregnancy is transferred to suckling rats during early lactation. J. Nutr. 127, 648-654.

Nakata, H.; Tanabe, S.; Tatsukawa, R.; Koyama, Y.; Miyazaki, N.; Belikov, S.; Boltunov, A. (1998) Persistent organochlorine contaminants in ringed seals (*Phoca hispida*) from the Kara Sea, Russian Arctic. Environ. Toxicol. Chem. 17, 1745-1755.

Nakata, H.; Kawazoe, M.; Arizono, K.; Abe, S.; Kitano, T.; Shimada, H.; Li, W.; Ding, X. (2002) Organochlorine pesticides and polychlorinated biphenyl residues in foodstuffs and human tissues from China: status of contamination, historical trend, and human dietary exposure. Arch. Environ. Contam. Toxicol. 43, 473-480.

Nakata, H.; Hirawaka, Y.; Kawazoe, M.; Nakabo, T.; Arizono, K.; Abe, S.; Kitano, T.; Shimada, H.; Watanabe, I.; Li, W.; Ding, X. (2005) Concentrations and compositions of organochlorine contaminants in sediments, soils, crustaceans, fishes and birds collected from Lake Tai, Hangzhou Bay and Shanghai city region, China. Environ. Pollut. 133, 415-429.

Nash, R.G.; Gish, T.J. (1989) Halogenated pesticide volatilisation and dissipation from soil under controlled conditions. Chemosphere 18, 2353-2362.

Nasir, K.; Bilto, Y.Y.; Al-Shuraiki, Y. (1998) Residues of chlorinated hydrocarbon insecticides in human milk of Jordanian women. Environ. Pollut. 99, 141-148.

Naso, B.; Zaccaroni, A.; Perrone, D.; Ferrante, M.C.; Severino, L.; Stracciari, G.L.; Lucsiano, A. (2004) Organochlorine pesticides and polychlorinated biphenyls in European roe deer *Capreolus capreolus* resident in a protected area in Northern Italy. Sci. Total Environ. 328, 83-93.

Needham, L.L.; Burse, S.L.; Head, M.P.; Korver, M.P.; McClure, P.C.; Andrews, J.S.; Rowley, D.L.; Sung, J.; Kahn, S.E. (1990) Adipose/serum partitioning of chlorinated pesticides in humans. Chemosphere 20, 975-980.

Nerin, C.; Polo, T.; Domeno, C.; Echarri, I. (1996) Determination of some organochlorine compounds in the atmosphere. Int. J. Environ. Anal. Chem. 65, 83-94.

Newsome, W.H.; Andrews, P. (1993) Organochlorine pesticides and polychlorinated biphenyl congeners in commercial fish from the Great Lakes. J. Assoc. Offic. Anal. Chem. Int. 76, 707-710.

Newsome, W.H.; Davies, D.; Doucet, J. (1995) PCBs and organochlorine pesticides in Canadian human milk – 1992. Chemosphere 30, 2143-2153.

Newsome, W.H.; Ryan, J.J. (1999) Toxaphene and other chlorinated compounds in human milk from northern and southern Canada: a comparison. Chemosphere 39, 519-526.

Nhan, D.D.; Am, N.M.; Carvalho, F.P.; Villeneuve, J.P.; Cattini, C. (1999) Organochlorine pesticides and PCBs along the coast of North Vietnam. Sci. Total Environ. 237/238, 363-371.

Niemi, G.J.; Davis, T.E.; Veith, G.D.; Vieux, B. (1986) Organochlorine chemical residues in herring gulls, ring-billed gulls, and common terns of Western Lake Superior. Arch. Environ. Contam. Toxicol. 15, 313-320.

Niimi, A.J. (1983) Biological and toxicological effects of environmental contaminants in fish and their eggs. Can. J. Fish. Aquatic Sci. 40, 306-312.

Niimi, A.J. (1987). Biological half-lives of chemicals in fishes. Rev. Environ. Contam. Toxicol. 99, 1-46.

Nijhuis, H.; Heeschen, W. (1986) Hexachlorobenzene contamination of milk and human samples. In: Morris, C.R.; Cabral, J.R.P. (eds), Hexachlorobenzene: Proceedings of an International Symposium. IARC Sci. Publ. 77. Lyon, pp. 133-137.

Nishimura, H.; Nishimura, N.; Oshima, H. (1980) Experimental studies on the toxicity of pentachlorophenol. J. Aichi Med. Univ. Assoc. 8, 203-209.

Noble, D.G.; Elliot, J.E. (1986) Environmental contaminants in Canadian seabirds, 1966-1984; trends and effects. Technical Report Series No. 13. Canadian Wildlife Service: Ottowa, ON.

Noble, D.G.; Elliot, J.E. (1990) Environmental contaminants in Canadian raptors, 1966 to 1988; effects and temporal trends. Can. Field Nat. 104, 222-243.

Norén, K.; Meironyté, D. (2000) Certain organochlorine and organobromine contaminants in Swedish human milk in perspective of past 20-30 years. Chemosphere 40, 1111-1123.

Norheim, G.; Skaare, J.U.; Wiig, O. (1992) Some heavy metals, essential elements, and chlorinated hydrocarbons in polar bear (*Ursus maritimus*) at Svalbard. Environ. Pollut. 77, 51-57.

Norstrom, R.J.; Hallett, D.J.; Sonstegard, R.A. (1978) Coho salmon (*Oncorhynchus kisutch*) and herring gulls (*Larus argentatus*) as indicators of organochlorine contamination in Lake Ontario. J. Fish. Res. Board Can. 35, 1401-1409.

Norstrom, R.J.; Gilman, A.P.; Hallett, D.J. (1981) Total organically-bound chlorine and bromine in Lake Ontario herring gull eggs, 1977, by instrumental neutron activation and chromatographic methods. Sci. Total Environ. 20, 217-230.

Norstrom, R.J.; Simon, M.; Muir, D.C.G.; Schweinsburg, R.E. (1988) Organochlorine contaminants in Arctic marine food chains: identification, geographical distribution, and temporal trends in polar bears. Environ. Sci. Technol. 22, 1063-1071.

Norstrom, R.J.; Muir, D.C.G. (1994) Chlorinated hydrocarbon contaminants in arctic marine mammals. Sci. Total Environ. 154, 107-128.

Norstrom, R.J.; Belikov, S.E.; Born, E.W.; Garner, G.W.; Malone, B.; Olpinski, S.; Ramsay, M.A.; Schliebe, S.; Stirling, I.; Stishkov, M.S.; Taylor, M.K.; Wiig, O. (1998) Chlorinated hydrocarbon contaminants in polar bears from eastern Russia, North America, Greenland and Svalbard: biomonitoring of Arctic pollution. Arch. Environ. Contam. Toxicol. 35, 354-367.

North Sea Quality Status Report (1993). North Sea Task Force. OSPAR Commissions, ICES, London.

NPRI Query (2002) National Pollutant Release Inventory. Environment Canada. http://www.ec.gc.ca/pdb/npri/npri_home_e.cfm.

Ntow, W.J. (2001) Organochlorine pesticides in water, sediment, crops, and human fluids in a farming community in Ghana. Arch. Environ. Contam. Toxicol. 40, 557-563.

NTP (1994) Seventh annual report on carcinogens. Summary, 1994. Research Triangle Park North Carolina, US Department of Health and Human Services, National Toxicology Program.

NYDEC (1998) Enhanced toxics sampling for trace organic chemicals in Lake Ontario. New York Department of Environmental Conservation, Division of Water, April, 1998.

Ockenden, W.A.; Steinnes, E.; Parker, C.; Jones, K.C. (1998) Observations on persistent organic pollutants in plants: implications for their use as passive air samplers and for POP cycling. Environ. Sci. Technol. 32, 2721-2726.

Oehme, M.; Stray, H. (1982) Quantitative determination of ultra-traces of chlorinated compounds in high volume air samples from the Arctic using polyurethane foam as the collection medium. Fres. Z. Anal. Chem. 311, 665-673.

Oehme, M.; Manø, S. (1984) The long-range transport of organic pollutants to the Arctic. Fres. Z. Anal. Chem. 319, 141-146.

Oehme, M.; Furst, P.; Kruger, C.; Meemken, H.A.; Grobel, W. (1988) Presence of polychlorinated dibenzo-*p*dioxins, dibenzofurans and pesticides in Arctic seal from Spitzbergen. Chemosphere 17, 1291-1300.

Oehme, M. (1991a) Further evidence for long-range air transport of polychlorinated aromates and pesticides: North America and Eurasia to the Arctic. Ambio 20, 293-297.

Oehme, M. (1991b) Dispersion and transport paths of toxic persistent organochlorines to the Arctic – levels and consequences. Sci. Total Environ. 106, 45-53.

Oehme, M.; Haugen, J.-E.; Schlabach, (1995a) Ambient air levels of persistent organochlorines in spring 1992 at Spitsbergen and the Norwegian mainland: comparison with 1984 results and quality control measures. Sci. Total Environ. 160/161, 139-152.

Oehme, M.; Schlabach, M.; Hummert, K.; Luckas, B.; Nordoy, E.S. (1995b) Determination of levels of polychlorinated dibenzo-*p*-dioxins, dibenzofurans, biphenyls and pesticides in harp seals from the Greenland Sea. Sci. Total Environ. 162, 75-91.

Oehme, M.; Haugen, J.-E.; Schlabach, (1996) Seasonal changes and relations between levels of organochlorines in Arctic ambient air: first results of an all-year-round monitoring program at Ny-Alesund, Svalbard, Norway. Environ. Sci. Technol. 30, 2294-2304.

O'Hara, T.M.; Krahn, M.M.; Boyd, D.; Becker, P.R.; Philo, L.M. (1999) Organochlorine contaminant levels in Eskimo harvested bowhead whales of Arctic Alaska. J. Wildl. Dis. 35, 741-752.

O'Hara, T.A.; Hoekstra, P.F.; Beckman, K.E.; Krahn, M.M.; Blake, J.E.; D.C.G. Muir (2000) Persistent organic pollutants in bowhead whales and northern fur seals of Alaska. Persistent Organic Pollutants (POPs) in the Arctic: Human Health and Environmental Concerns (Arctic Monitoring Assessment Program), Rovaniemi, Finland, January 19, 2000. Extended abstract.

Ólafsdóttir, K.; Petersen, Æ.; Thórdardóttir, S.; Jóhannesson, T. (1995) Organochlorine residues in Gyrfalcons (*Falco rusticolus*) in Iceland. Bull. Environ. Contam. Toxicol. 55, 38-389.

Ólafsdóttir, K.; Skírnisson, K.; Gylfadóttir, G.; Jóhannesson, T. (1998) Seasonal fluctuations of organochlorine levels in the common eider (*Somateria mollissima*) in Iceland. Environ. Pollut. 103, 153-158.

Ólafsdóttir, K.; Petersen, Æ.; Magnúsdóttir, E.V.; Björnsson, T.; Jóhannesson, T. (2001) Persistent organochlorine levels in six prey species of the gyrfalcon *Falco rusticolus* in Iceland. Environ. Pollut. 112, 245-251.

Ólafsdóttir, K.; Petersen, Æ.; Magnúsdóttir, E.V.; Björnsson, T.; Jóhannesson, T. (2005) Temporal trends of organochlorine contamination in Black Guillemots in Iceland from 1976 to 1996. Environ. Pollut. 133, 509-515.

Oliver, B.G.; Nicol, K.D. (1982) Chlorobenzenes in sediments, water, and selected fish from Lakes Superior, Huron, Erie, and Ontario. Environ. Sci. Technol. 16, 532-536.

Oliver, B.G.; Niimi, A.J. (1983) Bioconcentration of chlorobenzenes from water by rainbow trout: correlations with partition coefficients and environmental residues. Environ. Sci. Technol. 17, 287-291.

Oliver, B.G.; Charlton, M.N. (1984) Chlorinated organic contaminants on settling particulates in the Niagara River vicinity of Lake Ontario. Environ. Sci. Technol. 18, 903-908.

Oliver, B.G.; Kaiser, K.L.E. (1986) Chlorinated organics in nearshore waters and tributaries of the St. Clair River. Water Pollut. Res. J. Can. 21, 344-350.

Oliver, B.G.; Pugsley, C.W. (1986) Chlorinated contaminants in St. Clair River sediments. Water Pollut. Res. J. Can. 21, 368-379.

Oliver, B.G.; Carey, J.H. (1986) Photodegradation of wastes and pollutants in aquatic environments. In: Pelizzetti, E.; N. Serpo, N. (Eds.) Homogenous and Heterogenous Photocatalysis. D. Reidel Publishing Co., pp. 629-650.

Oliver, B.G.; Charlton, M.N.; Durham, R.W. (1989) Distribution, redistribution and geochronology of polychlorinated biphenyl congeners and other chlorinated hydrocarbons in Lake Ontario sediments. Environ. Sci. Technol. 23, 200-208.

Ormerod, S.J.; Tyler, S.J. (1994) Inter- and intra-annual variation in the occurrence of organochlorine pesticides, polychlorinated biphenyl congeners and mercury in the eggs of a river passerine. Arch. Environ. Contam. Toxicol. 26, 7-12.

Osibanjo, O.; Bamgbose, O. (1990) Chlorinated hydrocarbons in marine fish and shellfish of Nigeria. Mar. Pollut. Bull. 21, 581-586.

Ott, M.; Failing, K.; Lang, U.; Schubring, C.; Gent, H.-J.; Georgii, S.; Brunn, H. (1999) Contamination of human milk in Middle Hesse, Germany – a cross-sectional study on the changing levels of chlorinated pesticides, PCB congeners and recent levels of nitro musks. Chemosphere 38, 13-32.

Oxynos, K.; Schmitzer, J.; Kettrup, A. (1993) Herring gull eggs as bioindicators for chlorinated hydrocarbons (contributed to the German Federal Environmental Specimen Bank). Sci. Total Environ. 139/140, 387-398.

OZTOXICS (2001). HCB Community Information System. http://www.oztoxics.org/research/hcb

Pacyna, J.M.; Oehme, M. (1988) Long-range transport of some organic compounds to the Norwegian Arctic. Atmos. Environ. 22, 243-257.

Pacyna J. M. et al (1999) Appendix 1 to the Executive Final Summary Report. Environmental cycling of selected persistent organic pollutants (POPs) in the Baltic region. Technical Report of Environmental and climate research programme (No. ENV4-CT96-0214). CD-ROM, www.msceast.org/POPs_InputData.htm.

Pacyna, J.M.; Breivik, K.; Munch, J.; Fudala, J. (2003) European atmospheric emissions of selected persistent organic pollutants, 1970-1995. Atmos. Environ. 37, S1, 119-131.

Páez-Osuna, F.; Ruiz-Fernández, A.C.; Botello, A.V.; Ponce-Vélez, G.; Osuna-López, J.I.; Frias-Espericueta, M.G.; López-López, G.; Zazueta-Padilla, H.M. (2002) Concentrations of selected trace metals (Cu, Pb, Zn), organochlorines (PCBs, HCB) and total PAHs in mangrove oysters from the Pacific Coast of Mexico: an overview. Mar. Pollut. Bull. 44, 1303-1308.

Park, J.-S.; Wade, T.L.; Sweet, S. (2001) Atmospheric deposition of organochlorine contaminants to Galveston Bay, Texas. Atmos. Environ. 35, 3315-3324.

Parlar, H. (1978) Organochlorine compounds and their reactions in the atmosphere. Ecotox. Environ. Safety 2, 219-232.

Pastor, D.; Jover, L.; Ruiz, X.; Albaiges, J. (1995) Monitoring organochlorine pollution in Audouin's gull eggs: the relevance of sampling procedures. Sci. Total Environ. 162, 215-223.

Pastor, D.; Boix, J.; Fernandez, V.; Albaiges, J. (1996) Bioaccumulation of organochlorinated contaminants in three estuarine fish species (*Mullus barbatus*, *Mugil cephalus* and *Dicentrarcus labrax*). Mar. Pollut. Bull. 32, 257-262.

Pastor, D.; Sanpera, C.; Gonzalez-Solis, J.; Ruiz, X.; Albaiges, J. (2004) Factors affecting the organochlorines pollutants load in biota of a rice field ecosystem (Ebro Delta, NE Spain). Chemosphere 55, 567-576.

Patton, G.W.; Hinckley, D.A.; Walla, M.D.; Bidleman, T.F. (1989) Airborne organochlorines in the Canadian High Arctic. Tellus 41B, 243-255.

Patton, G.W.; Walla, M.D.; Bidleman, T.F.; Barrie, L.A. (1991) Polycyclic Aromatic and Organochlorine Compounds in the Atmosphere of Northern Ellesmere Island, Canada. J. Geophys. Res. 19, 10867-10877.

Paumgartten, F.J.R.; Cruz, C.M.; Chahoud, I.; Palavinskas, R.; Mathar, W. (2000) PCDDs, PCDFs, PCBs and other organochlorine compounds in human milk from Rio de Janeiro. Braz. Environ. Res. A 83, 293-297.

Pavlostathis, S.G.; Prytula, M.T. (2000) Kinetics of the sequential microbial reductive dechlorination of hexachlorobenzene. Environ. Sci. Technol. 34, 4001-4009.

Peakall, D.B.; Noble, D.G.; Elliot, J.E.; Somers, J.D.; Erickson, G. (1990) Environmental contaminants in Canadian peregrine falcons, *Falco pergrinus*; a toxicological assessment. Can. Field Nat. 104, 244-254.

Pekarik, C.; Weseloh, D.V. (1998) Organochlorine contaminants in herring gull eggs from the great lakes, 1974-1995: change point regression analysis and short-term regression. Environ. Monitor. Assess. 53, 77-115.

Pereira, W.E.; Rostad, C.E.; Chiou, C.T.; Brinton, T.I.; Barber, L.B.; Demcheck, D.K.; Demas, C.R. (1988) Contaminantion of estuarine water, biota and sediment by halogenated organic compounds: a field study. Environ. Sci. Technol. 22, 772-778.

Peters, H.A.; Johnson, S.A.M.; Cam, S.; Oral, S.; Mufta, Y.; Ergene, T. (1966) Hexachlorobenzene induced porphyria: effects of chelation on the disease, porphyrin and metal metabolism. Am. J. Med. Sci. 251, 314-322.

Peters, H.A. (1976) Hexachlorobenzene poisoning in Turkey. Fed. Proc. 35, 2400-3.

Peters, H.A.; Gocmen, A.; Cripps, D.J.; Bryan, G.T.; Dogramaci, I. (1982) Epidemiology of hexachlorobenzeneinduced porphyria in Turkey. Arch. Neurol. 39, 744-749.

Petreas, M.; She, J.; Vista, P.; McKinney, M. (1998) Levels of PCDD/PCDF, PCBs and OC pesticides in breast adipose of women enrolled in a California breast cancer study. Organohalogen Compds. 44, 37-40.

Petty, J.D.; Huckins, J.N.; Alvarez, D.A.; Brumbaugh, W.G.; Cranor, W.L.; Gale, R.W.; Rastall, A.C.; Jones-Lepp, T.L.; Leiker, T.J.; Rostad, C.E.; Furlong, E.T. (2004) A holistic passive integrative sampling approach for assessing the presence and potential impacts of waterborne environmental contaminants. Chemosphere 54, 695-705.

Petzold, G.; Schafer, M.; Benthe, C.; et al (1999) Dietary exposure and human body burden to organochlorine pesticides and PCBs in children in northern Germany. Organohalogen Compounds 44, 119-122.

Plumb, R.A.; Mahlman, J.D. (1987) The zonally averaged transport characteristics of the GFDL circulation/transport model. J. Geophys. Res. 96, 298-327.

Pohl, H.R.; McClure, P.R.; Fay, M.; Holler, J.; De Rosa, C.T. (2001) Public health assessment of hexachlorobenzene. Chemosphere 43, 903-908.

Poissant, L.; Koprivnjak, J.F.; Mattieu, R. (1997) Some persistent organic pollutants and heavy metals in the atmosphere over a St. Lawrence River Valley site (Villeroy) in 1992. Chemosphere 34, 567-585.

Pol, S.S.V.; Becker, P.R.; Kucklick, J.R.; Pugh, R.S.; Roseneau, D.G.; Simac, K.S. (2004) Persistent organic pollutants in Alaskan murre (*Uria* spp.) eggs: geographical, species, and temporal comparisons. Environ. Sci. Technol. 38, 1305-1312.

Polder, A.; Becher, G.; Savinova, T.N.; Skaare, J.U. (1998) Dioxins, PCBs and some chlorinated pesticides in human milk from the Kola Peninsula, Russia. Chemosphere 37, 1795-1806.

Polder, A.; Odland, J.O.; Tkachev, A.; Foreid, S.; Savinova, T.N.; Skaare, J.U. (2003) Geographical variation of chlorinated pesticides, toxaphenes and PCBs in human milk from sub-arctic locations in Russia. Sci. Total Environ. 306, 179-195.

Poole, K.G.; Elkin, B.T.; Bethke, R.W. (1995) Environmental contaminants in wild mink in the Northwest Territories, Canada. Sci. Total Environ. 160/161, 473-486.

Popp, P.; Brüggemann, L.; Keil, P.; Thuß, U.; Weiß, H. (2000) Chlorobenzenes and hexachlorocyclohexanes (HCHs) in the atmosphere of Bitterfeld and Leipzig (Germany). Chemosphere 41, 849-855.

Prachar, V.; Veningerova, M.; Uhnak, J. (1993) Levels of polychlorinated biphenyls and some other organochlorine compounds in breast milk samples in Bratislava. Sci. Total Environ. (Suppl), 237-242.

Prats, D.; Ruiz, F.; Zarco, D. (1992) Polychlorinated biphenyls and organochlorine pesticides in marine sediments and seawater along the coast of Alicante, Spain. Mar. Pollut. Bull. 24, 441-446.

Prest, H.F.; Richardson, B.J.; Jacobson, L.A.; Vedder, J.; Martin, M. (1995) Monitoring organochlorines with semipermeable membrane devices (SPMDs) and mussels (*Mytilus edulis*) in Corio Bay, Victoria, Australia. Mar. Pollut. Bull. 30, 543-554.

Prudente, M.; Tanabe, S.; Watanbe, M.; Subramnian, A.; Miyazki, N.; Suarez, P.; Tatsukawa, R. (1997) Organochlorine contamination in some Odontoceti species from the North Pacific and Indian Ocean. Mar. Environ. Res. 44, 415-427.

Prudente, M.; Ichihashi, H.; Kan-atireklap, S.; Watanbe, I.; Tanabe, S. (1999) Butyltins, organochlorines and metal levels in green mussel, *Perna virdis L.* from the coastal waters of the Philippines. Fish Sci. 65, 441-447.

Prytula, M.T.; Pavlostathis, S.G. (1996) Effect of contaminant and organic matter bioavailability on the microbial dehalogenation of sediment-bound chlorobenzenes. Water Res. 30, 2669-2680.

Qiu, X.; Zhu, T.; Li, J.; Pan, H.; Li, Q.; Miao, G.; Gong, J. (2004) Organochlorine pesticides in the air around the Taihu Lake, China. Environ. Sci, Technol. 38, 1368-1374.

Queiroz, M.L.; Bincoletto, C.; Perlingeiro, R.C.R.; Souza, C.A.; Toledo, H. (1997) Defective neutrophil function in workers occupationally exposed to hexachlorobenzene. Hum. Exp. Toxicol. 16, 322-326.

Queiroz, M.L.; Bincoletto, C.; Perlingeiro, R.C.R.; Quadros, M.R.; Souza, C.A.; (1998) Immunoglobulin levels in workers exposed to hexachlorobenzene. Hum. Exp. Toxicol. 17, 172-175.

Quémerais, B.; Lemieux, C.; Lum, K.R. (1994) Concentrations and sources of PCBs and organochlorine pesticides in the St Lawrence River (Canada) and its tributaries. Chemosphere 29, 591-610.

Quinlivan, S.C.; Ghassemi, M.; Leshendok, T.V. (1975/77) Sources, characteristics and treatments and disposal of industrial wastes containing hexachlorobenzene. J. Hazard. Materials 1 (1975/77): 343-359.

Quinsey, P.M.; Donohue, D.C.; Ahokas, J.T. (1995) Persistence of organochlorines in breast milk of women in Victoria, Australia. Food Chem. Toxicol. 33, 49-56.

Quintana, P.J.E.; Delfino, R.J.; Korrick, S.; Ziogas, A.; Kutz, F.W.; Jones, E.L.; Laden, F.; Garshick, E. (2004) Adipose tissue levels of organochlorine pesticides and polychlorinated biphenyls and risk of non-Hodgkin's lymphoma. Environ. Health Persp. 112, 854-861.

Rantalainen, A.-L.; Paasivirta, J.; Herve, S. (1998) Uptake of chlorohydrocarbons from soil by lipid-containing semipermeable membrane devices (SPMDs). Chemosphere 36, 1415-1427.

Rapaport, R.A.; Eisenreich, S.J. (1988) Historical atmospheric inputs of high-molecular-weight chlorinated hydrocarbons to eastern North America. Environ. Sci. Technol. 22, 931-941.

Ray, L.E.; Murray, H.E.; Giam, C.S. (1983) Organic pollutants in marine samples from Portland, Maine. Chemosphere 12, 1031-1038.

Ray, S.; Paranjape, M.A.; Koenig, B.; Paterson, G.; Metcalfe, T.; Metcalfe, C. (1999) Polychlorinated biphenyls and other organochlorine compounds in marine zooplankton off the east coast of Newfoundland, Canada. Mar. Environ. Res. 47, 103-116.

Reese, S.L.L. (1998) Levels of organochlorine contamination in blue mussels, *Mytilus trossulus*, from the Aleutian Archipelago. Unpublished Masters Thesis in Marine Sciences, University of California, Santa Cruz.

Reichrtova, E.; Prachar, V.; Palkovicova, L.; Veningerova, M. (2001) Contamination of human placentas with organochlorine compounds in five Slovak regions related to different environmental characteristics. Fres. Environ. Bull. 10, 772-776.

Reischl, A.; Reissinger, M.; Hutzinger, O. (1987) Occurrence and distribution of atmospheric organic micropollutants in conifer needles. Chemosphere 16, 2647-2652.

Renner, G. (1988) Hexachlorobenzene and its metabolism. Toxicol. Environ. Chem. 18, 51-78.

Resabala C.; Lourdes-Maya, M.; Montaño, M. (2002) Substancias Tóxicas Persistentes en el Ecuador. Evaluación preliminary. Documento no publicado 13pp.

Ribas-Fito, N.; Sala, M.; Cardo, E.; Mazon, C.; De Muga, M.E.; Verdu, A.; Marco, E.; Grimalt, J.O.; Sunyer, J. (2002) Association of hexachlorobenzene and other organochlorine compounds with anthropometric measures at birth. Ped. Res. 52, 163-167.

Ribes, A.; Grimalt, J.O.; Garcia, C.J.T.; Cuevas, E. (2002) Temperature and organic matter dependence of the distribution of organochlorine compounds in mountain soils from the subtropical Atlantic (Teide, Tenerife Island). Environ. Sci. Technol. 36, 1879-1885.

Richardson, B.J.; Zheng, G.J. (1999) Chlorinated hydrocarbon contaminants in Hong Kong surficial sediments. Chemosphere 39, 913-923.

Richter, J.; Landa, K.; Reznicek, J. (1994) Immune response in persons occupationally exposed to hexachlorobenzene. Pracovni Lekarstvi 46, 151-154.

Rietjens, I.; den Besten, C.; Hanzlik, R.; van Bladeren, P. (1997) Cytochrome P450-catalysed oxidation of halobenzene derivatives. Chem. Res. Toxicol. 10, 629-635.

Rippen, G.; Frank, R. (1986) Estimation of hexachlorobenzene pathways from the technosphere into the environment. In: Morris, C.R.; Cabral, J.R.P. (eds), Hexachlorobenzene: Proceedings of an International Symposium. IARC Sci. Publ. 77. Lyon, pp. 45-52.

Rippen, G. (1989) Handbuch der Umwelt-Chemikalien. 4th Supplementary Instalment, 11/89. Landsberg/Lech.

Ristola, T.; Pellinen, J.; Van Hoof, P.L. Leppänen, M.; Kukkonen, J. (1996) Characterisation of Lake Ladoga sediments. II. Toxic chemicals. Chemosphere 32, 1179-1192.

Robertson, A.; Lauenstein, G.G. (1998) Distribution of chlorinated organic contaminants in dreissenid mussels along the southern shores of the Great Lakes. J. Great Lakes Res. 24, 608-619.

Robinson, P.E.; Leczynski, B.A.; Kutz, F.W.; Remmers, J.C. (1986) An evaluation of hexachlorobenzene bodyburden levels in the general population of the USA. In: Morris, C.R.; Cabral, J.R.P. (eds), Hexachlorobenzene: Proceedings of an International Symposium. IARC Sci. Publ. 77. Lyon, pp. 183-192.

Rocque, D.A.; Winker, K. (2004) Biomonitoring of contaminants in birds from two trophic levels in the North Pacific. Environ. Toxicol. Chem. 23, 759-766.

Romancic, S.H.; Krauthacker, B. (2000) Organochlorine pesticides and polychlorinated biphenyls in ambient air collected in Zagreb, Croatia. Bull. Environ. Contam. Toxicol. 64, 811-813.

Rosenbrock, P.; Martens, R.; Buscot, F.; Munch, J.C. (1997) Initiation of [³⁶Cl]hexachlorobenzene dechlorination in three different soils under artificially induced aerobic conditions. Appl. Microbiol. Biotechnol. 48, 115-120.

Rostad, C.E.; Pereira, W.E.; Leiker, T.J. (1999) Distribution and transport of selected anthropogenic lipophilic organic compounds associated with Mississippi River suspended sediment, 1989-1990. Arch. Environ. Contam. Toxicol. 36, 248-255.

Rozman, K. (1985) Intestinal excretion of toxic substances. Arch. Toxicol. Suppl. 8, 87-93.

Ruangwises, S.; Ruangwises, N.; TabucAnon, M.S. (1994) Persistent organochlorine pesticide residues in green mussels (*Perna viridis*) from the Gulf of Thailand. Mar. Pollut. Bull. 28, 351-355.

Ruus, A.; Ugland, K.I.; Espeland, O.; Skaare, J.U. (1999) Organochlorine contaminants in a local marine food chain from Jarfjord, Northern Norway. Mar. Environ. Res. 48, 131-146.

Ruus, A.; Sandvik, M.; Ugland, K.I.; Skaare, J.U. (2002) Factors influencing activities of biotransformation enzymes, concentrations and compositional patterns of organochlorine contaminants in members of a marine food web. Aquatic Toxicol. 61, 73-87.

Sala, M.; Sunyer, J.; Otero, R.; Santiago-Silva, M.; Camps, C.; Grimalt, J. (1999a) Organochlorine compound concentrations in the serum of inhabitants living near an electrochemical factory. Occup. Environ. Med. 56, 152-158.

Sala, M.; Sunyer, J.; Otero, R.; Santiago-Silva, M.; Ozalla, D.; Herrero, C.; To-Figueras, J.; Kogevinas, M.; Anto, J.M.,; Camps, C.; Grimalt, J. (1999b) Health effects of chronic high exposure to hexachlorobenzene in a general population sample. Arch. Environ. Health 54, 102-109.

Sala, M.; Ribas-Fitó, N.; Cardo, E.; de Muga, M.E.; Marco, E.; Mazón, C.; Verdú, A.; Grimalt, J.O.; Sunyer, J. (2001a) Levels of hexachlorobenzene and other organochlorine compounds in cord blood: exposure across placenta. Chemosphere 43, 895-901.

Sala, M.; Sunyer, J.; Herrero, C.; To-Figueras, J.; Grimalt, J. (2001b) Association between serum concentrations of hexachlorobenzene and polychlorobiphenyls with thyroid hormone and liver enzymes in a sample of the general population. Occup. Environ. Med. 58, 172-177.

Salmon, M.L.; Madanagopal, S.G.; Blando, R.; Berner, J.; Williams, K. (2002) Effects of hexachlorobenzene on embryonic mammalian cells. Toxicol. In Vitro 16, 539-548.

Sanpera, C.; Ruiz, X.; Llorente, G.A.; Jover, L.; Jabeen, R. (2002) Persistent organochlorine compounds in sediment and biota from the Haleji Lake: a wildlife sanctuary in South Pakistan. Bull. Environ. Contam. Toxicol. 68, 237-244.

Santos, E.; Silva, R.D.; Barretto, H.H.C.; Inomata, O.N.K.; Lemes, V.R.R.; Kussumi, T.A.; Rocha, S.O.B. (2003) Levels of exposure to organochlorine pesticides in open-air dump dwellers. Revista de Saude Publica 37, 515-522.

Sanusi, A.; Millet, M.; Mirabel, P.; Worthman, H. (2000) Comparison of atmospheric pesticides concentrations at three sampling sites: local, regional and long-range transport. Sci. Total Environ. 263, 263-277.

Savinov, V.M.; Dahle, S.; Savinova, T.N. (1997) Chlorinated hydrocarbons in bottom sediments. In: Kola Bay: oceanography, biology, ecosystems, pollutants. Apatity 186-196.

Savinova, T.N.; Polder, A.; Gabrielsen, G.W.; Skaare, J.U. (1995) Chlorinated hydrocarbons in seabirds from the Barents Sea area. Sci. Total Environ. 160/161, 497-504.

Savinova, T.N.; Chernyak, S.M.; Dahle, S.; Matishov, G.G.; Begnoche, L.J.; Hickey, J.P.; Savinov, V.M.; Virin, A.I. (2000) Levels and distribution of organochlorine residues in surface bottom sediments from the Kola Bay and Guba Zapadnaya Litsa, Barents Sea, Russia (Abstract). In: Proceedings of the Workshop on persistent organic pollutants (POPs) in the Arctic: human health and environmental concers. AMAP report 2000:1.

Savinov, V.M.; Savinova, T.N.; Dahle, S.; Matishov, G.; Iljin, G. (1999) Levels of PAHs, PCBs and chlorinated pesticides in bottom sediments from Guba Pechenga, the Barents Sea, Russia. Organohalogen Compds. 43, 409-412.

Schade, G.; Heinzow, B. (1998) Organochlorine pesticides and polychlorinated biphenyls in human milk of mothers living in Northern Germany: current extent contamination, time trend from 1986 to 1997 and factors that influence levels of contamination. Sci. Total Environ. 215, 31-39.

Schantz, M.M.; Parris, R.M.; Kurz, J.; Ballschmitter, K.; Wise, S.A. (1993a) Comparison of methods for the gaschromatographic determination of PCB congeners and chlorinated pesticides in marine reference materials. Fres. J. Anal. Chem. 331, 804-810.

Schantz, M.M.; Koster, B.J.; Wise, S.A.; Becker, P.R. (1993b) Determination of PCBs and chlorinated hydrocarbons in marine mammal tissues. Sci. Total Environ. 139/140, 323-345.

Scharenberg, W.; Ebeling, E. (1998) Organochlorine pesticides in eggs of two waterbird species (*Fulica atra, Podiceps cristatus*) from the same habitat: reference site Lake Belau, Germany. Chemosphere 36, 263-270.

Schauerte, W.; Lay, J.P.; Klein, W.; Korte, F. (1982) Long-term fate of organochlorine xenobiotics in aquatic ecosystems. Distribution, residual behaviour, and metabolism of hexachlorobenzene, pentachloronitrobenzene, and 4-chloroaniline in small experimental ponds. Ecotox. Environ. Saf. 6, 560-569.

Schechter, A.; Fürst, P.; Kruger, C.; Meemken, H.-A.; Groebel, W.; Constable, J.D. (1989) Levels of polychlorinated dibenzofurans, dibenzodioxins, PCBs, DDT and DDE, hexachlorobenzene, dieldrin, hexachlorocyclohexanes and oxychlordane in human breast milk from the United States, Thailand, Vietnam, and Germany. Chemosphere 18, 445-454.

Scheele, J.; Teufel, M.; Niessen, K.H. (1996) Chlorinated hydrocarbons in human bone marrow of healthy individuals and leukaemia patients. Arch. Environ. Health 51, 22-25.

Schell, L.M.; Hubicki, L.A.; DeCaprio, A.P.; Gallo, M.V.; Ravenscroft, J.; Tarbell, A.; Jacobs, A.; David, D.; Worswick, P. (2003) Organochlorines, lead, and mercury in Akwesasne Mohawk youth. Environ. Health Persp. 111, 954-961.

Schlummer, M.; Moser, G.A.; McLachlan, M.S. (1998) Digestive tract absorption of PCDD/Fs, PCBs, and HCB in humans: mass balances and mechanistic considerations. Toxicol. Appl. Pharmacol. 152, 128-137.

Schmidt, R.; Scheufler, H.; Bauer, S.; Wolff, L.; Pelzing, M.; Herzshuh, R. (1995) Toxicological investigations in the semiconductor industry: III. Studies on prenatal toxicity caused by waste products from aluminium plasma etching processes. Toxicol. Ind. Health 11, 49-61.

Schmitt, C.J. (2002) Organochlorine chemical residues in fish from the Mississippi River Basin, 1995. Arch. Environ. Contam. Toxicol. 43, 81-97.

Schneider, R. Steinhagen-Schneider, G.; Drescher, H. (1985) Organochlorines and heavy metals in seals and birds from the Weddell Sea. In: Siegfried, W.R.; Condy, P.R.; Laws, R.M. (eds) Antarctic nutrient cycles and food webs. Springer, Berlin. Pp. 652-655.

Schoula, R.; Hajšlová, J.; Bencko, V.; Poutska, J.; Holadová, K.; Vízek, V. (1996) Occurrence of persistent organochlorine contaminants in human milk collected in several regions of Czech Republic. Chemosphere 33, 1485-1494.

Schroll, R.; Scheunert, I. (1992) A laboratory system to determine separately the uptake of organic chemicals from soil by plant roots and by leaves after vaporisation. Chemosphere 24, 97-108.

Schroll, R.; Bierling, B.; Cao, B.; Dorfler, U.; Lahaniati, M.; Langenbach, T.; Sceunert, I.; Winkler, R. (1994) Uptake pathways of organic chemicals from soil by agricultural plants. Chemosphere 28, 297-303.

Schuler, W.; Brunn, H.; Manz, D. (1985) Pesticides and polychlorinated biphenyls in fish from the Lahn River. Bull. Environ. Contam. Toxicol. 34, 608-616.

Schulz, H.; Popp, P.; Huhn, G.; Stärk, H.J.; Schüürmann, G. (1999) Biomonitoring of airborne inorganic and organic pollutants by means of pine tree barks. I. Temporal and spatial variations. Sci. Total Environ. 232, 49-58.

Schwarzenbach, R.P.; Giger, W.; Hoehn, E.; Schneider, J.K. (1983) Behaviour of organic compounds during infiltration of river water to groundwater. Field studies. Environ. Sci. Technol. 17, 472-479.

Schwetz, B.A.; Quast, I.F.; Keeler, P.A.; Humiston, C.G.; Kociba, R.J. (1978) Results of two-year toxicity and reproduction studies on pentachlorophenol in rats. In: Rao, K.R. (ed), Pentachlorophenol: chemistry, pharmacology and environmental toxicology, New York, London, Plenum Press: 301-309.

Scobie, S.; Buckland, S.J.; Ellis, H.K.; Salter, R.T. (1998) Organochlorines in New Zealand: Ambient concentrations of selected organochlorines in estuaries. Ministry for the Environment, Wellington, New Zealand.

Scrimshaw, M.D.; Bubb, J.M.; Lester, J.N. (1994) Magnitude and distribution of contaminants in salt marsh sediments of the Essex Coast. IV. Organochlorine insecticides and polychlorinated biphenyls. Sci. Total Environ. 155, 73-81.

Seidler, H.; Macholz, R.M.; Hartig, M.; Kujawa, M.; Engst, R. (1975) Metabolism of certain insecticides and fungicides in the rat. IV. Distribution, degradation and excretion of carbon 14-C-labelled lindane. Nahrung 19, 473-482.

Seldén, A.I.; Nygren, Y.; Westberg, H.B.; Bodin, L.S. (1997) Hexachlorobenzene and octachlorostyrene in plasma of aluminium foundry workers using hexachloroethane for degassing. Occup. Environ. Med. 54, 613-618.

Senthilkumar, K.; Kannan, K.; Sinha, R.K.; Tanabe, S.; Giesy, J.P. (1999) Bioaccumulation profiles of polychlorinated biphenyls congeners and organochlorine pesticides in Ganges river Dolphins. Environ. Toxicol. Chem. 18, 1511-1520.

Severinsen, M.; Jager, Y. (1998) Modelling the influence of terrestrial vegetation on the environmental fate of xenobiotics. Chemosphere 37, 41-62.

Shatalov, V.; Malanichev, A.; Vulykh, N.; Berg, T.; Mano, S. (2001) Assessment of POP transport and accumulation in the environment. EMEP Report 4/2001, 132 pp.

Shekhovtsov, A. (2002) The Main Sources of Pollution Asia Part of Russia by PTS – Technical Report, presented at the 1st Technical Workshop of UNEP/GEF Regionally Based Assessment of PTS, Central and North East Asia Region (Region VII), 18-20 March 2002, Tokyo, Japan.

Shoeib, M.; Harner, T. (2002) Using measured octanol-air partition coefficients (K_{OA}) to explain environmental partitioning of organochlorine pesticides. Environ. Toxicol. Chem. 21, 984-990.

Shore, R.E.; Casulli, A.; Bolgov, V.; Wienburg, C.L.; Afsar, A.; Toyne, P.; Dell'Omo, G. (2001) Organochlorine pesticide, polychlorinated biphenyl and heavy metal concentrations in wolves (*Canis lupus* L. 1758) from northwest Russia. Sci. Total Environ. 280, 45-54.

Simcik, M.F.; Hoff, R.M.; Strachan, W.M.J.; Sweet, C.W.; Basu, I.; Hites, R.A. (2000) Temporal trends of semivolatile organic contaminants in Great Lakes precipitation. Environ. Sci. Technol. 34, 361-367.

Simonich, S.L.; Hites, R.A. (1995) Global distribution of persistent organochlorine compounds. Science 269, 1851.

Sinclair, P.R.; Gorman, N.; Walton, H.S.; Bement, W.J.; Dalton, T.P.; Sinclair, J.F.; Smith, A.G.; Nebert, D.W. (2000) CYP1A2 is essential in murine uroporphyria caused by hexachlorobenzene and iron. Toxicol. Appl. Pharmacol. 162, 60-67.

Sinkkonen, S.; Raitio, H.; Paasivirta, J.; Rantio, T.; Lahtiperä, M.; Mäkelä, R. (1995a) Concentrations of persistent organochlorine compounds in spruce needles from western Finland. Chemosphere 30, 1415-1422.

Sinkkonen, S.; Rantio, T.; Vattulainen, A.; Aittola, J.-P.; Paasivirta, J.; Lahtipera, M. (1995b) Chlorohydrocarbons, PCB congeners, polychlorodioxins, furans and dibenzothiopenes in pine needles in the vicinity of a metal reclamation plant. Chemosphere 30, 2227-2239.

Sinkkonen, S.; Welling, L.; Vattulainen, A.; Lahti, L.; Lahtipera, M.; Paasivirta, J. (1996) Short chain aliphatic hydrocarbons and polychlorinated biphenyls in pine needles: effects of metal scrap plant emissions. Chemosphere 32, 1971-1982.

Sinkkonen, S.; Kämäräinen, N.; Paasivirta, J.; Lammi, R. (1997) PCDDs, PCDFs, PCDTs, PCBs and some other organochlorine compounds in pine needles exposed to pulp and paper mill emissions and effects of waste combustion on the concentrations. Chemosphere 35, 2193-2202.

Sinkkonen, S.; Paasivirta, J. (2000) Polychlorinated organic compounds in the Arctic cod liver: trends and profiles. Chemosphere 40, 619-626.

Siriwong, C.; Hironaka, H.; Onodera, S.; TabucAnon, M.S. (1991) Organochlorine pesticide residues in green mussel (*Perna viridis*) from the Gulf of Thailand. Mar. Pollut. Bull. 22, 510-516.

Sittig, M. (ed) (1980) Pesticide Manufacturing and toxic Materials Control Encyclopedia. Park Ridge, NJ, Noyes Data Corporation.

Siyali, D.S. (1974) Placental barrier reduces pesticide intake to foetus. Med. J. Aust. 1, 285.

Siyali, D.S.; Wilkey, I.S.; Parkinson, A.D. (1974) Organochlorine pesticides in human fat samples from Papua New Guinea. Papua New Guinea Med. J. 17, 111-115.

Sjödin, A.; Hagmar, L.; Klasson-Wehler, E.; Björk, J.; Bergman, A. (2000) Influence of the consumption of fatty Baltic Sea fish on plasma levels of halogenated environmental contaminants in Latvian and Swedish men. Environ. Health Persp. 108, 1035-1041.

Skaare, J.U.; Tuveng, J.M.; Sande, H.A. (1988) Organochlorine pesticides and polychlorinated biphenyls in maternal adipose tissue, blood, milk, and cord blood from mothers and their infants living in Norway. Arch. Environ. Contam. Toxicol. 17, 55-63.

Skaare, J.U.; Polder, A. (1990) Polychlorinated biphenyls and organochlorine pesticides in milk of Norwegian women during lactation. Arch. Environ. Contam. Toxicol. 19, 640-645.

Smith, A.G.; Cabral, J.R. (1980) Liver-cell tumours in rats fed hexachlorobenzene. Canc. Lett. 11, 169-172.

SMOC Mexico (1998) Nomination Dossier for Hexachlorobenzene. Sound Management of Chemicals (SMOC) Working Group, 6th June 1998. www.cec.org/files/pdf/POLLUTANTS/hcbmex_en.PDF.

Solé, M.; Porte, C.; Pastor, D.; Albaiges, J. (1994) Long-term trends of polychlorinated biphenyls and organochlorine pesticides in mussels from the Western Mediterranean coast. Chemosphere 28, 897-903.

Somers, J.D.; Goski, B.C.; Barbeau, J.M.; Barrett, M.W. (1993) Accumulation of organochlorine contaminants in double-crested cormorants. Environ. Pollut. 80, 17-23.

Sørmo, E.G.; Skaare, J.U.; Lydersen, C.; Kovacs, K.M.; Hammill, M.O.; Jenssen, B.M. (2003a) Partitioning of persistent organic pollutants in grey seal (*Halichoerus grypus*) mother – pup pairs. Sci. Total Environ. 302, 145-155.

Sørmo, E.G.; Skaare, J.U.; Jüssi, I.; Jüssi, M.; Jenssen, B.M. (2003b) Polychlorinated biphenyls and organochlorine pesticides in Baltic and Atlantic grey seal (*Halichoerus grypus*) pups. Environ. Toxicol. Chem. 22, 2789-2799.

Sotiriou, N.; Moza, P.; Scheunert, I.; Feicht, E.A. (1994) Uptake and fate of ¹⁴HCB in tobacco and wheat plants. Fresenius Environ. Bull. 3, 175-180.

Spigarelli, J.L.; Going, J.E.; Li, R. (1986) Hexachlorobenzene levels in multimedia environmental samples from selected chemical plants. In: Morris, C.R.; Cabral, J.R.P. (eds), Hexachlorobenzene: Proceedings of an International Symposium. IARC Sci. Publ. 77. Lyon, pp. 155-60.

Stange, K.; Maage, A.; Klungsøyr, J. (1996) Contaminants in fish and sediments in the North Atlantic Ocean. TemaNord, 522. Copenhagen, Denmark, 79pp.

Stange, K.; Klungsøyr, J. (1997) Organochlorine contaminants in fish and polycyclic aromatic hydrocarbons in sediments from the Barents Sea. ICES J. Mar. Sci. 54, 318-322.

Stefanelli, P.; Ausili, A.; Ciuffa, G.; Colasanti, A.; Di Muccio, S.; Morlino, R. (2002) Investigation of polychlorobiphenyls and organochlorine pesticides in tissues of tuna (*Thunnus thunnus thynnus*) from the Mediterranean Sea in 1999. Bull. Environ. Contam. Toxicol. 69, 800-807.

Stehr-Green, P.A. (1989) Demographic and seasonal influences on human serum pesticide residue levels. J. Toxicol. Environ. Health 27, 405-421.

Steinberg, K.K.; Garza, A.; Bueso, J.A.; Burse, V.W.; Phillips, D.L. (1989) Serum pesticide concentrations in farming cooperatives in Honduras. Bull. Environ. Contam. Toxicol. 42, 643-650.

Steinwandter, H.; Schulter, H. (1978) Experiments on lindane metabolism in plants. IV. A kinetic investigation. Bull. Environ. Contam. Toxicol. 20, 174-179.

Stellman, S.D.; Djorjevic, M.V.; Muscat, J.E.; Gong, L.; Bernstein, D.; Citron, M.L.; White, A.; Kemeny, M.; Busch, E.; Nafziger, N. (1998) Relative abundance of organochlorine pesticides and polychlorinated biphenyls in adipose tissue and serum of women in Long Island, New York. Cancer Epidemiol. Biomark. Prev. 7, 489-496.

Stern, G.A.; Muir, D.C.G.; Segstro, M.D.; Dietz, R.; Heide-Jørgensen, M.P. (1994) PCBs and other organochlorines in white whales (*Delphinapterus leucas*) from West Greenland: variation with sex and age. Medd Grønland Biosci. 39, 245-259.

Stevens, R.J.J.; Nielson, M.A. (1989) Inter- and intra-lake distribution of trace organic contaminants in surface waters of the Great Lakes. J. Great Lakes Res. 15, 377-393.

Storelli, M.M.; Marcotrigiano, G.O. (2000) Chlorobiphenyls, HCB and organochlorine pesticides in some tissues of *Caretta caretta* (Linnaeus) specimens beached along the Adriatic Sea, Italy. Bull. Environ. Contam. Toxicol. 64, 481-488.

Storelli, M.M.; Marcotrigiano, G.O. (2002) Persistent organochlorine residues and toxic evaluation of polychlorinated biphenyls in sharks from the Mediterranean Sea (Italy). Mar. Pollut. Bull. 42, 1323-1329.

Storr-Hansen, E.; Spliid, H. (1993) Coplanar polychlorinated biphenyl congener levels and patterns and the identification of separate populations of harbour seals (*Phoca vitulina*) in Denmark. Arch. Environ. Contam. Toxicol. 24, 44-58.

Strachan, W.M.J. (1985) Organic substances in the rainfall of Lake Superior: 1983. Environ. Toxicol. Chem. 4, 677-683.

Strachan, W.M.J.; Eriksson, G.; Kylin, H.; Jensen, S. (1994) Organochlorine compounds in pine needles: methods and trends. Environ. Toxicol. Chem. 13, 443-451.

Strachan, W.M.J.; Fisk, A.; Teixeira, C.F.; Burnsiton, D.A.; Norstrom, R. (2000) PCBs and organochlorine pesticide concentrations in the waters of the Canadian Archipelago and other Arctic regions (Abstract). In: Proceedings of the Workshop on persistent organic pollutants (POPs) in the Arctic: human health and environmental concers. AMAP report 2000:1.

Strachan, W.M.J.; Burnsiton, D.A.; Williamson, M.; Bohdanowicz, H. (2001) Spatial differences in persistent organochlorine pollutant concentrations between the Bering and Chukchi Seas (1993). Mar. Pollut. Bull. 43, 132-142.

Strandberg, B.; van Bavel, B.; Berqvist, P.-A.; Broman, D.; Ishaq, R.; Näf, C.; Pettersen, H.; Rappe, C. (1998a) Occurrence, sedimentation and spatial variations of organochlorine contaminants in settling particulate matter and sediments in the northern part of the Baltic Sea. Environ. Sci. Technol. 32, 1754-1759.

Strandberg, B.; Strandberg, L.; van Bavel, B.; Berqvist, P.-A.; Broman, D.; Falandysz, J.; Näf, C.; Papakosta, O.; Rolff, C.; Rappe, C. (1998b) Concentrations and spatial variations of cyclodienes and other organochlorines in herring and perch from the Baltic Sea. Sci. Total Environ. 215, 69-83.

Strandberg, B.; Strandberg, L.; Berqvist, P.-A.; Falandysz, J.; Rappe, C. (1998c) Concentrations and biomagnification of 17 chlordane compounds and other organochlorines in harbour porpoise (*Phocoena phocoena*) and herring from the southern Baltic Sea. Chemosphere 37, 2513-2523.

Strandberg, B.; Bandh, C.; van Bavel, B.; Berqvist, P.-A.; Broman, D.; Näf, C.; Pettersen, H.; Rappe, C. (1998d) Concentrations, biomagnification and spatial variation of organochlorine compounds in a pelagic food web in the northern part of the Baltic Sea. Sci. Total Environ. 217, 143-154.

Strandberg, B.; Bandh, C.; van Bavel, B.; Berqvist, P.-A.; Broman, D.; Ishaq, R.; Näf, C.; Rappe, C. (2000) Organochlorine compounds in the Gulf of Bothnia: sediment and benthic species. Chemosphere 40, 1205-1211.

Strandberg, B.; Dodder, N.G.; Basu, I.; Hites, R.A. (2001) Concentrations and spatial variations of polybrominated diphenyl ethers and other organohalogen compounds in Great Lakes air. Environ. Sci. Technol. 35, 1078-1083.

Strik, J.J. (1986) Subacute toxicity of hexachlorobenzene. In: Morris, C.R.; Cabral, J.R.P. (eds), Hexachlorobenzene: Proceedings of an International Symposium. IARC Sci. Publ. 77. Lyon, pp. 335-342.

Struger, J.; Weseloh, D.V.; Hallett, D.J.; Mineau, P. (1985) Organochlorine contaminants in herring gull eggs from the Detroit and Niagra Rivers and Saginaw Bay (1978-1982): Contaminant discriminants. J. Great Lakes Res. 11, 223-230.

Struntz, W.D.J.; Kucklick, J.R.; Schantz, M.M.; Becker, P.R.; McFee, W.E.; Stolen, M.K. (2004) Persistent organic pollutants in rough-toothed dolphins (*Steno bredanensis*) sampled during an unusual mass stranding event. Mar. Pollut. Bull. 48, 164-173.

Stuetz, W.; Prapamontol, T.; Erhardt, J.G.; Classen, H.G. (2001) Organochlorine pesticide residues in human milk of a Hmong hill tribe in Northern Thailand. Sci. Total Environ. 273, 53-60.

Suns, K.R.; Hitchin, G.G. (1992) Species-specific differences in organochlorine accumulation in young-of-the-year spottail shiners, emerald shiners, and yellow perch. J. Great Lakes Res. 185, 280-285.

Susarla, S.; Yonezawa, Y.; Masunaga, S. (1997) Transformation kinetics and pathways of chlorophenols and hexachlorobenzene in fresh water lake sediment under anaerobic conditions. Environ. Technol. 18, 903-911.

Swackhamer, D.L.; Hites, R.A. (1988) Occurrence and bioaccumulation of organochlorine compounds in fishes from Siskiwit Lake, Isle Royale, Lake Superior. Environ. Sci. Technol. 22, 543-548.

Szymczyński, G.A.; Waliszewski, S.M.; Tuszewski, M.; Pyda, P. (1986) Chlorinated pesticide levels in human adipose tissue in the district of Poznań. J. Environ. Sci. Health A21, 5-14.

Takahashi, S.; Lee, J.-S.; Tanabe, S.; Kubodera, T. (1998) Contamination and accumulation of organochlorine and butyltin compounds in deep-sea organisms collected from Suruga Bay, Japan. Sci. Total Environ. 214, 49-64.

Takahashi, S.; Tanabe, S.; Kawaguchi, K. (2000) Organochlorine and butyltin residues in mesopelagic myctophid fishes from Western North Pacific. Environ. Sci. Technol. 34, 5129-5136.

Takei, G.H.; Kauahikaua, S.M.; Leong, G.H. (1983) Analyses of human milk samples collected in Hawaii for residues of organochlorine pesticides and polychlorobiphenyls. Bull. Environ. Contam. Toxicol. 30, 606-613.

Tanabe, S.; Subramanian, A.N.; Ramesh, A.; Kumaran, P.; Miyazaki, N.; Tatsukawa, R. (1993a) Persistent organochlorine residues in dolphins from the bay of Bengal, South India. Mar. Pollut. Bull. 26, 311-316.

Tanabe, S.; Falandysz, J.; Higaki, T.; Kannan, K.; Tetsukawa, R. (1993b) Polychlorinated biphenyl and organochlorine insecticide residues in human adipose tissue in Poland. Environ. Poll. 79, 45-49.

Tanabe, S.; Aono, S.; Fujise, Y.; Kato, H.; Tatsukawa, R. (1995) Persistent organochlorine residues in the Antarctic minke whale (*Balaenoptero acutorostrata*) (Reports of the International Whaling Commission, Doc SC/M95/p13).

Tanabe, S.; Madhusree, B.; Öztürk, A.A.; Tatsukawa, R.; Miyazaki, N.; Özdamar, E.; Aral, O.; Samsun, O.; Öztürk, B. (1997) Persistent organochlorine residues in harbour porpoise (*Phocoena phocoena*) from the Black Sea. Mar. Pollut. Bull. 34, 338-347.

Tanabe, S.; Sentihilkumar, K.; Kannan, K.; Subramanian, A.N. (1998) Accumulation features of polychlorinated biphenyls and organochlorine pesticides in resident and migratory birds from South India. Arch. Environ. Contam. Toxicol. 34, 387-397.

Tanabe, S.; Niimia, S.; Minh, T.B.; Miyazaki, N.; Petrov, E.A. (2003) Temporal trends of persistent organochlorine contamination in Russia: a case study of Baikal and Caspian seal. Arch. Environ. Contam. Toxicol. 44, 533-545.

Tarhanen, J.; Koistinen, J.; Paasivirta, J.; Vourinen, P.J.; Koivusaari, J.; Nuuga, I.; Kannan, N.; Tatsukawa, R. (1989) Toxic significance of planar aromatic compounds in the Baltic ecosystem - new studies on extremely toxic coplanar PCBs. Chemosphere 18, 1067-1077.

Tavares, T.M.; Beretta, M.; Costa, M.C. (1999) Ratio of DDT/DDE in the All Saints Bay, Brazil and its use in environmental management. Chemosphere 38, 1445-1452.

Teil, M.-J.; Blanchard, M.; Chevreuil, M. (2004) Atmospheric deposition of organochlorines (PCBs and pesticides) in northern France. Chemosphere 55, 501-514.

Ten Hulscher, Th. E.M.; van der Velde, L.E.; Bruggeman, W.A. (1992) Temperature dependence of Henry's law constants for selected chlorobenzenes, polychlorinated biphenyls and polycyclic aromatic hydrocarbons. Environ. Toxicol. Chem. 11, 1695-1703.

Ten Hulscher, Th. E.M.; Vrind, B.A.; Van Noort, P.C.M.; Govers, H.A.J. (2004) Temperature effects on very slow desorption of native chlorobenzenes from sediment to water. Environ. Toxicol. Chem. 23, 1634-1639.

Thomas, D.J.; Hamilton, M.C. (1988) Organochlorine residues in biota of the Baffin Island region. Seakem Oceanography Ltd., Sidney, B.C., 148 pp.

Thomas, D.J.; Hamilton, M.C. (1992) Organochlorine contaminants of beluga whales of the Beaufort Sea. Synopsis of research conducted under the 1991/92 Northern Contaminants Program. Department of Indian Affairs and Northern Development. Environ. Stud. 68, 102-103.

Thomas, D.J.; Tracey, B.; Marshall, H.; Norstrom, R.J. (1992) Arctic terrestrial ecosystem contamination. 122, 135-164.

Tilbury, K.L.; Adams, N.G.; Krone, C.A.; Meador, J.P.; Early, G.; Varanasi, U. (1999) Organochlorines in stranded pilot whales (*Gobicephala melaena*) from the coast of Massachusetts. Arch. Environ. Contam. Toxicol. 37, 125-134.

Tobin, P. (1986) Known and potential sources of hexachlorobenzene. In: Morris, C.R.; Cabral, J.R.P. (eds), Hexachlorobenzene: Proceedings of an International Symposium. Lyon, IARC Sci. Publ. 77: 3-11.

To-Figueras, J.; Barrot, C.; Rodamilans, M.; Gómez-Catalán, J.; Torra, M.; Brunet, M.; Sabater, F. Corbella, J. (1995) Hexachlorobenzene accumulation in human tissues: a longstanding risk. Hum. Exp. Toxicol. 14, 20-23.

To-Figueras, J.; Sala, M.; Otero, R.; Barrot, C.; Santiago-Silva, M.; Rodamilans, M.; Herrero, C.; Grimalt, J.; Sunyer, J. (1997) Metabolism of hexachlorobenzene in humans: association between serum levels and urinary and metabolites in a highly exposed population. Environ. Health Persp. 105, 78-83.

To-Figueras, J.; Barrot, C.; Sala, M.; Otero, R.; Silva, M.; Ozalla, M.D.; Herrero, C.; Corbella, J.; Grimalt, J.; Sunyer, J. (2000) Excretion of hexachlorobenzene and metabolites in a highly exposed human population. Environ. Health Persp. 108, 595-598.

Tolosa, I.; Bayona, J.M.; Albaiges, J. (1995) Spatial and temporal distribution, fluxes, and budgets of organochlorinated compounds in Northwest Mediterranean sediments. Environ. Sci. Technol. 29, 2519-2572.

Trapp, S.; Matthies, M.; Sceunert, I.; Topp, E.M. (1990) Modelling the bioconcentration of organic chemicals in plants. Environ. Sci. Technol. 24, 1246-1252.

Tremolada, P.; Calamari, D.; Gaggi, C.; Bacci, E. (1993) Fingerprints of some chlorinated hydrocarbons in plant foliage from Africa. Chemosphere 27, 2235-2252.

Tricklebank, K.A.; Kingsford, M.J.; Rose, H.A. (2002) Organochlorine pesticides and hexachlorobenzene along the central coast of New South Wales: multi-scale distributions using the territorial damselfish *Parma microlepis* as an indicator. Environ. Poll. 116, 379-335.

Turnbull, A.B. (1996) Chlorinated pesticides. In: Hester, R.E.; Harrison, R.M. (eds), Issues in Environmental Science and Technology, 6. Chlorinated Organic Micropollutants. Royal Society of Chemistry, Cambridge. 113-135.

Ueno, D.; Takahashi, S.; Tanabe, S.; Ikeda, K.; Koyama, J. (1999) Uptake kinetics of persitent organochlorines in mussels through the transplantation experiment. J. Environ. Chem. 9, 369-378.

Ueno, D.; Iwata, H.; Tanabe, S.; Ikeda, K.; Koyama, J.; Yamada, H. (2002) Specific accumulation of persistent organochlorines in bluefin tuna collected from Japanese coastal waters. Mar. Pollut. Bull. 45, 254-261.

Uhnák, J.; Veningerová, M.; Madarič, A.; Szokolay, A. (1986) Dynamics of hexachlorobenzene residues in the food chain. In: Morris, C.R.; Cabral, J.R.P. (eds), Hexachlorobenzene: Proceedings of an International Symposium. IARC Sci. Publ. 77. Lyon, pp. 109-113.

UK Environment Agency (2004) Pollution Inventory Substances - Hexachlorobenzene.

UK National Environmental Technical Centre (2000) UK Emissions of Air Pollutants 1970 to 1998. National Atmospheric Emissions Inventory Report. AEAT/R/EN/0270

Umlauf, G.; Reischl, A.; McLachlan, M.; Reissinger, M.; Hutzinger, O.; Martinetz, D.; Weissflog, L.; Wenzel, K. (1990). Organohalogen Compds. 4, 237-242.

UNEP (1997) Environmental Health Criteria 195. Hexachlorobenzene. United Nations Environment Program.

UNEP (2002) Region II (North America) Report. United Nations Environment Program.

UNEP (2002a) Region III (Europe) Report. United Nations Environment Program.

UNEP (2002b) Region V (Sub-Saharan Africa) Report. United Nations Environment Program.

UNEP (2002c) Region VII (Central and North East Asia) Report. United Nations Environment Program.

UNEP (2002d) Region XI (South America) Report. United Nations Environment Program.

Urieta, I.; Jalon, M.; Eguileor, I. (1996) Food surveilance in the Basque Country (Spain). II. Estimation of the dietary intake of organochlorine pesticides, heavy metals, arsenic, aflatoxin M1, iron and zinc through the Total Dietary Study, 1990-1991. Food Addit. Contam. 13, 29-52.

US EPA (1975) Report on HCB, Office of Toxic Substances, Washington, D.C.

US EPA (1985) Environmental exposure to hexachlorobenzene in the United States. Washington D.C.: Environmental Protection Agency, Office of Pesticides and Toxic Substances. TS-769-c.

US EPA (1982) Pentachloronitrobenzene (PCNB) notice of determination concluding the rebuttable presumption against registration. Fed. Regist. 47 (82): 18177-18179.

US EPA-RCRA (1987) Facility investigations (R.F.I.) guidance- July/87-EPA-530/5W-87-001.

US EPA (1991) Applying Pesticides Correctly: A Guide for Private and Commercial Applicators. USEPA, USDA and Extension Service, revised 1991.

US EPA (2000) Draft PBT National Action Plan for Hexachlorobenzene (HCB) for Public Review. USEPA Persistent, Bioaccumulative and Toxic Pollutants (PBT) HCB Workgroup.

US EPA (2002). 2000 Toxics Release Inventory (TRI) Public Data Report, United States Environmental Protection Agency.

Vachon, C. (1998) Le projet Magnola: Un cas québécois de gestion publique du risqué. Le Bureau d'Audiences Publiques sur l'Environnement - BAPE, (Office of Public Hearing on the Environment). October, 1998. Montreal, Quebec. 61 pp.

Valters, K.; Olsson, A.; Asplund, L.; Bergman, A. (1999) Polychlorinated biphenyls and some pesticides in perch (*Perca fluviatilis*) from inland waters of Latvia. Chemosphere 38, 2053-2064.

van Birgelen, A.P.J.M. (1998) Hexachlorobenzene as a possible major contributor to the dioxin activity of human milk. Environ. Health Persp. 106, 683-688.

Van der Most, P.F.J.; Veldt, C. (1992) Emission Factors Manual PARCOM-ATMOS: Emission factors for air pollutants 1992. TNO report ref 92-235, TNO Institute of Environmental and Energy Technology, Apeldoorn, The Netherlands.

van der Ven, K.; van der Ven, H.; Thibold, A.; Bauer, O.; Kaisi, M.; Mbura, J.; Mgaya, H.N.; Weber, N.; Dieldrich, K.; Krebs, D. (1992) Chlorinated hydrocarbon content of fetal and maternal body tissues in full term pregnant women: a comparison of Germany versus Tanzania. Hum. Reprod. 7:95-100.

Van Drooge, B.L.; Grimalt, J.O.; Garcia C.J.T.; Cuevas, E. (2001) Deposition of semivolatile organochlorine compounds in the free troposphere of the Eastern North Atlantic Ocean. Mar. Pollut. Bull. 42, 628-634.

Van Drooge, B.L.; Grimalt, J.O.; Garcia C.J.T.; Cuevas, E. (2002) Semivolatile organochlorine compounds in the free troposphere of the Northeastern Atlantic. Environ. Sci. Technol. 36, 1155-1161.

Van Drooge, B.L.; Grimalt, J.O.; Camarero, L.; Catalan, J.; Stuchlík, E.; Garcia C.J.T. (2004) Atmospheric semivolatile organochlorine compounds in European high-mountain areas (Central Pyrenees and High Tatras). Environ. Sci. Technol. 38, 3525-3532.

Van Ommen, B.; Hendriks, J.G.M.; Bessems, G.; Müller, F.; Van Bladeren, P.J. (1989) The relation between the oxidative biotransformation of hexachlorobenzene and its porphyrinogenic action. Topicol. Appl. Pharmacol. 100, 517-528.

Van Oostdam, J.C.; Dewailly, E.; Gilman, A.; Hansen, J.C.; Odland, J.O.; Chashchin, V.; Berner, J.; Butler-Walker, J.; Lagerkvist, B.J.; Olafsdottir, K.; Soininen, L.; Bjerregared, P.; Klopov, V.; Weber, J.P. (2004) Circumpolar maternal blood contaminant survey, 1994–1997 organochlorine compounds. Sci. Total Environ. 330, 55-70.

Van Pul, W.A.J.; de Leeuw, F.A.A.M.; van Jaarsveld, J.A.; van der Gaag, M.A.; Sliggeras, C.J. (1998) The potential for long-range transboundary atmospheric transport. Chemosphere 37, 113-141.

Varanasi, U.; Stein, J.; Tilbury, K.L.; Brown. D.W.; Meador, J.P.; Krahn, M.M.; Chan, S.-L. (1994) Chemical contaminants in gray whales (*Eschrichtius robustus*) stranded along the west coast of North America. Sci. Total Environ. 145, 29-53.

Vaz, R. (1995) Average Swedish dietary intake of organochlorine contaminants via foods of animal origin and their relation to levels in human milk, 1975-1990. Food. Addit. Contam. 12, 543-558.

Veith, G.D.; DeFoe, D.L.; Bergstedt, B.V. (1979) Measuring and estimating the bioconcentration factor of chemicals in fish. J. Fish Res. Bd. Can. 36, 1040-1048.

Verschueren, K. (1996) Handbook of environmental data on organic chemicals. 3rd Ed. New York, NY: Van Norstrand Reinhold Company, 1064-1069.

Vetter, W.; Hummert, K.; Luckas, B.; Skírnisson, K. (1995) Organochlorine residues in two seal species from Western Iceland. Sci. Total Environ. 170, 159-164.

Vetter, W.; Luckas, B.; Heidemann, G.; Skírnisson, K. (1996) Organochlorine residues in marine mammals from the Northern hemisphere a consideration of the composition of organochlorine residues in the blubber of marine mammals. Sci. Total Environ. 186, 29-39.

Vetter, W.; Scholz, E; Gaus, C.; Müller, J.F.; Haynes, D. (2001) Anthropogenic and natural organohalogen compounds in blubber of dolphins and dugongs (*Dugong dugon*) from Northeastern Australia. Arch. Environ. Contam. Toxicol. 41, 221-231.

Vilaamil, E.C. (2000) Residuos de plaguicidas organoclorados en alimentos de consume habitual el la ciudad de Beunos Aires. Doctoral Thesis, Toxicología y Quimíca Legal, FfyB, UBA.

Vilanova, R.; Fernandez, P.; Martinez, C.; Grimalt, J.O. (2001) Organochlorine pollutants in remove mountain lake waters. J. Environ. Qual. 30, 1286-1295.

Villa, S.; Vighi, M.; Maggi, V.; Finizio, A.; Bolzacchini, E. (2003a) Historical trends of organochlorine pesticides in an Alpine glacier. J. Atmos. Chem. 46, 295-311.

Villa, S.; Finizio, A.; Riaz Diaz, R.; Vighi, M. (2003b) Distribution of organochlorine pesticides in pine needles of an oceanic island: the case of Tenerife (Canary Islands, Spain). Water Air Soil Pollut. 146, 335-349.

Villeneuve, J.-P.; Carvalho, F.P.; Fowler, S.W.; Cattini, C. (1999) Levels and trends of PCBs, chlorinated pesticides and petroleum hydrocarbons in mussels from the NW Mediterranean coast: comparison of concentrations in 1973/74 and 1988/989. Sci. Total Environ. 237/238, 57-65.

Von Kruse, R.; Krüger, K.-E. (1989) Kongnere polychlorierte Biphenyle (PCBs) und chlorierte Kohlenwasserstoffe (CKW's) in Fischen, Krusten-, Schalen- und Weichtieren und daraus hergestellten Erzeugenissen aus Nordatlantik, Nordsee, Ostsee und deutschen Binnengewässern. Arch. Lebensmittelhyg. 40, 99-104.

Voorspoels, S.; Covaci, A.; Maervoet, J.; De Meester, I.; Schepens, P. (2004) Levels and profiles of PCBs and OCPs in marine benthic species from the Belgian North Sea and the Western Scheldt Estuary. Mar. Pollut. Bull. 49, 393-404.

Vorkamp, K.; Christensen, J.H.; Glasius, M.; Riget, F.F. (2003) Persistent halogenated compounds in black guillemots (*Cepphus grylle*) from Greenland – levels, compound patterns and spatial trends. Mar. Pollut. Bull. ASAP page.

Vorkamp, K.; Riget, F.F; Glasius, M.; Pésceli, M.; Lebeuf, M.; Muir, D. (2004) Chlorobenzenes, chlorinated pesticides, coplanar chlorobiphenyls and other organochlorine compounds in Greenland biota. Sci. Total Environ. 331, 157-175.

Vos, J.G. (1986) Immunotoxicity of hexachlorobenzene. In: Morris, C.R.; Cabral, J.R.P. (eds), Hexachlorobenzene: Proceedings of an International Symposium. IARC Sci. Publ. 77. Lyon, pp. 347-356.

Vrana, B.; Paschke, A.; Popp, P.; Schuurman, G. (2001) Use of semi-permeable membranes: determination of bioavailable organic waterbourne contaminants in the industrial region of Bitterfeld, Saxony-Anhalt, Germany. Environ. Sci. Pollut. Res. 8, 27-34.

Vulykh, N.; Putilina, V. (2000) Technical Note: Heaxachlorobenzene. Properties, emissions and content in the environment. Meteorological Synthesizing Centre-East (Moscow, Russia).

Wade, T.L.; sericano, J.L.; Gardinali, P.R.; Wolff, G.; Chambers, L. (1998) NOAA's 'Mussel Eatch' project: current use organoic compounds in bivalves. Mar. Pollut. Bull. 37, 20-26.

Waliszewski, S.M.; Sedas, V.T.P..; Chantiri, J.N.; Infanzon, R.M.; Rivera, J. (1996) Organochlorine pesticide residues in human breast milk from Tropical areas in Mexico. Bull. Environ. Contam. Toxicol. 57, 22-28.

Waliszewski, S.M.; Aguirre, A.A.; Infanzon, R.M.; Benitez, A.; Rivera, J. (1999a) Comparison of organochlorine pesticide levels in adipose tissue and human milk of mothers living in Veracruz, Mexico. Bull. Environ. Contam. Toxicol. 62, 685-690.

Waliszewski, S.M.; Aguirre, A.A.; Benitez, A.; Infanzon, R.M.; Infanzon, R.; Rivera, J. (1999b) Organochlorine pesticide residues in human blood serum of inhabitants of Veracruz, Mexico. Bull. Environ. Contam. Toxicol. 62, 397-402.

Waliszewski, S.M.; Aguirre, A.A.; Infanzon, R.M.; López-Carrillo, L.; Torres-Sánchez, L. (2000a) Comparison of organochlorine pesticide levels in adipose tissue and human milk of mothers living in Veracruz, Mexico. Bull. Environ. Contam. Toxicol. 64, 8-15.

Waliszewski, S.M.; Aguirre, A.A.; Infanzon, R.M.; Siliceo, J. (2000b) Partitioning coefficients of organochlorine pesticides between mother blood serum and umbilical blood serum. Bull. Environ. Contam. Toxicol. 65, 293-299.

Waliszewski, S.M.; Aguirre, A.A.; Infanzon, R.M.; Silva, C.S.; Siliceo, J. (2001) Organochlorine pesticide levels in maternal adipose tissue, maternal blood serum, umbilical blood serum, and milk from Inhabitants of Veracruz, Mexico. Arch. Environ. Contam. Toxicol. 40, 432-438.

Waliszewski, S.M.; Aguirre, A.A.; Benitez, A.; Infanzon, R.M.; Siliceo, J. (2002) Persistent organochlorine pesticide levels in maternal blood serum, colostrums, and mature milk. Bull. Environ. Contam. Toxicol. 68, 324-331.

Waliszewski, S.M.; Gomez-Arroyo, S.; Infanzon, R.M.; Villalobos-Pietrini, R.; Hart, M.M. (2003) Comparison of organochlorine pesticide levels between abdominal and breast adipose tissue. Bull. Environ. Contam. Toxicol. 71, 156-162.

Wang, M.-J.; Jones, K.C. (1994a) Behaviour and fate of chlorobenzenes in spiked and sewage sludge-amended soil. Environ. Sci. Technol. 28, 1843-1852.

Wang, M.-J.; Jones, K.C. (1994b) Uptake of chlorobenzenes from spiked and sewage-sludge amended soils. Environ. Sci. Technol. 28, 1260-1267.

Wania, F.; Mackay, D. (1995) A global distribution model for persistent organic chemicals. Sci. Total Environ. 160/161, 211-232.

Wania, F.; Mackay, D. (1996) Tracking the distribution of persistent organic pollutants. Environ. Sci. Technol. 30, 390A-396A.

Wania, F. (1997) Modeling the fate of non-polar organic chemicals in an ageing snow pack. Chemosphere 35, 2345-2363.

Wania, F.; Hoff, J.T.; Jia, C.Q.; Mackay, D. (1998) The effects of snow and ice on the environmental behaviou of hydrophobic organic chemicals. Environ. Poll. 102, 25-41.

Wania, F.; Mackay, D. (2000) The global distribution model. A non-steady state multi-compartmental mass balance model of the fate of persistent organic pollutants in the global environment. University of Toronto Technical Report. July 2000, 21 pp.

Wania, F.; Shen, L.; Lei, Y.D.; Teixera, C.; Muir, D.C.G. (2003) Resin-based passive sampling system for monitoring persistent organic pollutants in the atmosphere. Environ. Sci. Technol. 37, 1352-1359.

Wapensky, L.A. (1969) Pesticide formulations. Journal of the AOAC, 52, 1284-1292.

Watanabe, M.; Tanabe, S.; Tatsukawa, R.; Amano, M.; Miyazaki, N.; Petrov, E.A.; Khuraskin, S.L. (1999) Contamination levels and specific accumulation of persistent organochlorines in Caspian Seal (*Phoca caspica*) from the Caspian Sea, Russia. Arch. Environ. Contam. Toxicol. 37, 396-407.

Weber, K.; Goerke, H. (1996) Organochlorine compounds in fish off the Antarctic Peninsula. Chemosphere 33, 377-392.

Weber, K.; Goerke, H. (2003) Persistent organic pollutants (POPs) in Antarctic fish: levels, patterns, changes. Chemosphere 53, 667-678.

Webster, E.; Mackay, D.; di Guardo, A.; Kane, D.; Woodfine, D. (2004) Regional differences in chemical fate model outcome. Chemosphere 55, 1361-1376.

Weisbrod, A.V.; Shea, D.; Moore, M.J.; Stegeman, J.J. (2001) Species, tissue and gender-related organochlorine bioaccumulation in white-sided dolphins, pilot whales and their common prey in the Northwest Atlantic. Mar. Environ. Res. 51, 29-50.

Weisenberg, E.; Arad, I.; Graver, F.; Sahm, Z. (1985) Polychlorinated biphenyls and organochlorine insecticides in human milk in Israel. Arch. Environ. Contam.Toxicol. 14, 517-521.

Weiss, P.; Lorbeer, G.; Scharf, S. (1998) Semivolatile organic compounds in spruce needles and forest soil of Austrian background forest sites. Organohalogen Compd. 39, 381-384.

Weiss, P.; Lorbeer, G.; Scharf, S. (2000) Regional aspects and statistical characterisation of the load with semivolatile organic compounds at remote Austrian forest sites. Chemosphere 40, 1159-1171.

Weiss, P. (2001) Organic pollutants at remote forest sites of Slovenia and Carinthia. Umweltbundesamt/Federal Environment Agency, Austria, Report No. BE-195.

Weissflog, L.; Wenzel, K.-D.; Manz, M.; Kleint, F.; Schüürmann, G. (1999) Economic upheaval in 1990-93 and the ecological situation in central Germany. Environ. Pollut. 105, 341-347.

Weistrand, C.; Noren, K. (1998) Polychlorinated naphthalenes and other organochlorine contaminants in human adipose and liver tissue. J. Toxicol. Environ. Health 53, 293-311.

Wells, D.E.; Campbell, L.A.; Ross, H.M.; Thompson, P.M.; Lockyer, C.H. (1994) Organochlorine residues in harbour porpoises and bottlenosed dolphins stranded on the coast of Scotland, 1988-1991. Sci. Total. Environ. 151, 77-99.

Wenzel, K.-D.; Mothes, B.; Weissflog, L.; Schüürmann, G. (1994) Bioavailability of airborne organochlorine xenobiotics to conifers. Fres. Environ. Bull. 3, 734-739.

Wenzel, K.-D.; Paladini, E.; Ganutz, M.; Puliafito, J.L.; Guerreiro, P.; Weissflog, L.; Schüürmann, G. (1997) Immission patterns of airborne pollutants in Argentina and Germany-II. Biomonitoring of organochlorine compounds and polycyclic aromatics. Chemosphere 34, 2505-2518.

Weseloh, D.V.; Mineau, P.; Struger, J. (1990) Geographical distribution of contaminants and productivity measures of herring gulls in the Great Lakes: Lake Erie and connecting channels 1978/79. Sci. Total Environ. 91, 141-159.

Weseloh, D.V.; Havelka, T.; Pekarik, C. (2002) Temporal trends in contaminant levels in herring gull eggs from Great Lakes colonies. Great Lake Binational Toxics Strategy, Annual Progress Report 2002, pp. 68-77.

Westberg, H.B.; Selden, A.I.; Bellander, T. (1997) Emissions of some organochlorine compounds in experimental aluminium degassing with hexachloroethane. Appl. Occup. Environ. Hyg. 12, 178-183.

Westgate, A.; Muir, D.C.G.; Gaskin, D.; Kingsley, M.C.S. (1997) Concentration and accumulation patterns of organochlorine contaminants in the blubber of the harbour porpoise, *Phocoena phocoena*, from the coast of Newfoundland, the Gulf of St. Lawrence and the Bay of Fundy/gulf of Maine. Environ. Pollut. 95, 105-119.

Wilson, R.; Allen-Gil, S.; Griffin, S.; Landers, D. (1995) Organochlorine contaminants in fish from an Arctic lake in Alaska, USA. Sci. Total Environ. 160/161, 511-519.

Wickstrom, K.; Pyysalo, H.; Siimes, M.A. (1983) Levels of chlordane, hexachlorobenzene, PCB and DDT compounds in Finnish human milk in 1982. Bull. Environ. Contam. Toxicol. 31, 251-256.

Wilhelm, M.; Schrey, P.; Wittsiepe, J.; Heinzow, B. (2002) Dietary intake of persistent organic pollutants (POPs) by German children using duplicate portion sampling. Int. J. Hygiene Environ. Health 204, 359-362.

Wilken, R.-D.; Wirth, H. The adsorption of hexachlorobenzene on naturally occurring adsorbents in water. In: Morris, C.R.; Cabral, J.R.P. (eds), Hexachlorobenzene: Proceedings of an International Symposium. IARC Sci. Publ. 77. Lyon, pp. 75-81.

Wilken, M.; Malkow, F.; Jager, E.; Zeschmar-Lahl, B. (1994) PCDD/F, PCB, chlorobenzene and chlorophenol emissions of a Municipal Solid Waste Incineration plant (MSWI) — variation within a five day routine performance and influence of Mg(OH)₂-addition. Chemosphere 29, 2237-2252.

Williams, J. (1979) Introduction to marine pollution control. John Wiley & Sons, New York, 173p.

Williams, D.V.; Lebel, G.L.; Junkins, E. (1988) Organohalogen residues in human adipose autopsy samples from six Ontario minicipalities. J. Assoc. Off. Anal. Chem. 71, 410-414.

Williams, D.J.; Kuntz, K.W.; L'Italien, S.; Richardson, V. (1998) Lake Ontario Surveillance Program, Spatial and temporal trends of selected parameters, with emphasis on 1992-1993 results. Environmental Conservation Branch/Ontario Region, Ecosystem Health Division, Environment Canada. Report No. EHD/ECB-OR/98-04/I.

Williams, D.J.; Neilson, M.A.T.; Merriman, J.; L'Italien, S.; Painter, S.; Kuntz, K.; El- Shaarawi, A.H. (2000). The Niagara River Upstream/Downstream Program, 1986/87 - 1996/97 - concentrations, loads, trends. Ecosystem Health Division, Environmental Conservation Branch, Environment Canada- Ontario Region. August, 2000. Report No. EHD/ECB-OR/00-01/I.

Wilson, S.C.; Meharg, A.A. (2003) Investigation of organic xenobiotic transfers, partitioning and processing in airsoil-plant systems using a microcosm apparatus. Part II: comparing the fate of chlorobenzenes in grass planted soils. Chemosphere 53, 583-591.

Wittlinger, R.; Ballschmitter, K. (1987) Global baseline pollution studies. XI: Congener specific determination of polychlorinated biphenyls (PCBs) and occurrence of alpha- and gamma hexachlorocyclohexane (HCH), 4,4'-DDE and 4,4'-DDT in continental air. Chemosphere 16, 2497-2513.

Wittlinger, R.; Ballschmitter, K. (1990) $C_6 - C_{14}$ Organohalogens (a- and g-HCH, HCB, PCB, 4,4'-DDT, 4,4'-DDE, cis- and trans-chlordane, trans-nonachlor, anisol) in the lower troposphere of the southern Indian Ocean. Fres. J. Anal. Chem. 336, 193-200.

Wodarg, D.; Kömp, P.; McLachlan, M.S. (2004) A baseline study of polychlorinated biphenyl and hexachlorobenzene concentrations in the western Baltic Sea and Baltic Proper. Mar. Chem. 87, 23-36.

Wolkers, H.; Lydersen, C.; Kovacs, K.M. (2004) Accumulation and lactational transfer of PCBs and pesticides in harbour seals (*Phoca vitulina*) from Svalbard, Norway. Sci. Total Environ. 319, 137-146.

Wong, C.K.C.; Leung, K.M.; Poon, B.H.T.; Lan, C.Y.; Wong, M.H. (2002) Organochlorine hydrocarbons in human breast milk collected in Hong Kong and Guangzhou. Arch. Environ. Contamin. Toxicol. 43, 364-372.

Wu, W.Z.; Schramm, K.-W.; Henkelmann, B.; Xu, Y.; Yediler, A.; Kettrup, A. (1997) PCDD/Fs, PCBs, HCHs and HCB in sediments and soils of Ya-Er Lake area in China: results on residual levels and correlation to the organic carbon and the particle size. Chemosphere 34, 191-202.

Xu, S.; Jiang, X.; Dong, Y.; Sun, C.; Feng, J.; Wang, L.; Martens, D.; Gawlik, B.M. (2000) Polychlorinated organic compounds in Yangtse River sediments. Chemosphere 41, 1897-1903.

Xu, D.; Zhong, W.; Deng, L.; Chai, Z.; Mao, X. (2004) Regional distribution of organochlorinated pesticides in pine needles and its indication for socioeconomic development. Chemosphere 54, 743-752.

Yamashita, N.; Tanabe, S.; Ludwig, J.P.; Kurita, H.; Ludwig, M.E.; Tatsukawa, R. (1993) Embryonic abnormalities and organochlorine contamination in double-crested cormorants (*Phalacrocorax auritus*) and Caspian terns (*Hydroprogne caspia*) from the upper Great Lakes in 1988. Environ. Pollut. 79, 163-173.

Yamashita, N.; Masunaga, S.; Risk, M.; Urushigawa, Y. (1997) Vertical profiles of organochlorine pesticides in sediment cores from Nile River and Manzala Lake, Egypt. Toxicol. Environ. Chem. 58, 151-161.

Yamashita, N.; Urushigawa, Y.; Masunaga, S.; Walash, M.I.; Miyazaki, A. (2000) Organochlorine pesticides in water, sediment and fish from the Nile River and Manzala Lake in Egypt. Int. J. Environ. Anal. Chem. 77, 289-303.

Yang, R.S.H.; Pittman, K.A.; Rourke, D.R.; Stein, V.B. (1978) Pharmokinetics and metabolism of hexachlorobenzene in the rat and the rhesus monkey. J. Agric. Food Chem. 26, 1076-1083.

Yasuhara, A.; Shiraishi, H.; Nishikawa, M.; Yamamoto, T.; Nakasugi, O.; Okumura, T.; Kenmotsu, K.; Fukui, H.; Nagase, M.; Kawagoshi, Y. (1999) Organic components in leachates from hazardous waste disposal sites. Waste Manage. Res. 17, 186-197.

Yu, H.F.; Zhu, Z.Q.; Zhao, X.D.; Zhang, X.M.; Wang, D. (2000) Levels of organochlorine pesticides in Beijing human milk, 1998. Bull. Environ. Contam. Toxicol. 70, 193-197.

Yuan, S.Y.; Su, C.J.; Chang, B.V. (1999) Microbial dechlorination of hexachlorobenzene in anaerobic sewage sludge. Chemosphere 38, 1015-1023.

Yuan, X.Y.; Wang, Y.; Chen, J.; Sun, C.; Xu, N.Z. (2003) Environ. Sci. (in Chinese) 24, 121-125.

Zhao, X.; Quan, X.; Zhao, H.M.; Chen, J.W.; Chen, S.; Zhao, Y.Z. (2003) Effects of natural organic matters and hydrated metal oxides on the anaerobic degradation of lindane, p, p '-DDT and HCB in sediments. J, Environ. Sci. China 15, 618-621.

Zheng, T.; Holford, T.R.; Mayne, S.T.; Tessari, J.; Owens, P.H.; Zahm, S.H.; Zhang, B.; Dubrow, R.; Ward, B.; Carter, D.; Boyle, P. (1999) Environmental exposure to hexachlorobenzene (HCB) and risk of female breast cancer in Connecticut. Canc. Epid. Biomark. Prev. 8, 407-411.

Euro Chlor

The voice of the European chlorine industry, Euro Chlor plays a key communication and representation role on behalf of its members, listening and responding to society's concerns about the sustainability of chlorine chemistry.

Euro Chlor helps members improve safety standards whilst conducting science, advocacy and communications programmes. The Brussels-based federation was founded in its current form in 1989 and speaks on behalf of 97% of chlorine production in the EU-25 plus Norway and Switzerland.

Euro Chlor • Avenue E. Van Nieuwenhuyse 4, box 2 • B-1160 Brussels, Belgium Tel: +32 2 676 72 11 | Fax: +32 2 676 72 41 Email: eurochlor@cefic.be | www.eurochlor.org